

Men's Basketball Game Notes

Contact: AARON LEAVITT Aaron.Leavitt@valpo.edu Office: 219.464.6953 Cell: 219.476.6680 www.valpoathletics.com Valpo Sports Media Relations Athletics-Recreation Center 1009 Union Street Valparaiso IN 46383

2013-14 Schedule and Results

DateOpponentTime/ResultOct. 26Hillsdale (exhibition)W 69-60Nov. 2Robert Morris (exhibition)W 90-82Nov. 8Murray StateW 77-74Nov. 10North ParkW 113-50Nov. 13at #/RV IllinoisL 64-52Nov. 17at Ohio!L 76-72Nov. 20at Evansville!L 100-92Nov. 23James MadisonW 81-49
Nov. 2Robert Morris (exhibition)W 90-82Nov. 8Murray StateW 77-74Nov. 10North ParkW 113-50Nov. 13at #/RV IllinoisL 64-52Nov. 17at Ohio!L 76-72Nov. 20at Evansville!L 100-92
Nov. 8 Murray State W 77-74 Nov. 10 North Park W 113-50 Nov. 13 at #/RV Illinois L 64-52 Nov. 17 at Ohio! L 76-72 Nov. 20 at Evansville! L 100-92
Nov. 10 North Park W 113-50 Nov. 13 at #/RV Illinois L 64-52 Nov. 17 at Ohio! L 76-72 Nov. 20 at Evansville! L 100-92
Nov. 13 at #/RV Illinois L 64-52 Nov. 17 at Ohio! L 76-72 Nov. 20 at Evansville! L 100-92
Nov. 17 at Ohio! L 76-72 Nov. 20 at Evansville! L 100-92
Nov. 20 at Evansville! L 100-92
Nov. 23 James Madison W 81-49
Nov. 26 UCF W 85-70
Nov. 29 Mercer! L 117-108 (3ot)
Nov. 30 Cincinnati Christian! W 94-58
Dec. 4 at Ball State W 69-50
Dec. 7 Saint Louis L 67-65
Dec. 14 Loyola Marymount W 80-73
Dec. 21 vs. Southeastern # W 89-46
Dec. 22 at UCF # L 90-62
Dec. 29 at East Tennessee State L 73-62
Jan. 2 UIC * W 87-72
Jan. 4 at Oakland * 5 p.m.
Jan. 10 Wright State * 8 p.m.
Jan. 15 at Detroit * 6 p.m.
Jan. 18 Milwaukee * 1 p.m.
Jan. 23 at Youngstown State * 6:05 p.m.
Jan. 25 at Cleveland State * 1 p.m.
Jan. 29 Green Bay * 7:05 p.m.
Feb. 1 at UIC * 3 p.m.
Feb. 7 Detroit * 8 p.m.
Feb. 9 Oakland * 1:35 p.m.
Feb. 15 at Milwaukee * TBD
Feb. 20 at Green Bay * 7 p.m.
Feb. 22 Youngstown State * 7:05 p.m.
Feb. 25 at Wright State * 6 p.m.
Mar. 1 Cleveland State * 1:35 p.m.
Mar. 4-11 Horizon League Championship
(campus sites)

All times Central.

Home games in bold and played at Athletics-Recreation Center.

! - Ohio Classic (Campus sites)

- at Jackson Hewitt UCF Holiday Classic (Orlando, Fla.)

* - indicates Horizon League game

Valparaiso (9-7, 1-0 Horizon)

Game #17 - Saturday, Jan. 4 - 5 p.m. CT at Oakland (5-11, 0-1 Horizon) Athletics Center O'Rena (3,000) - Rochester, Mich.

Next Up in Crusader Basketball: Valparaiso looks to begin the Horizon League campaign with its second straight victory Saturday evening as the Crusaders travel to Rochester, Mich. to take on longtime rival Oakland. The game will be the first home league game as a Horizon League member for the Grizzlies.

Last Time Out: Valparaiso opened its quest for a third consecutive Horizon League regular season title Thursday evening, rallying from an eight-point halftime deficit with a 55-point second half to down UIC 87-72 at the ARC. Behind 13 second-half points from Keith Carter, who led Valpo with 19 points for the game, the Crusaders shot 68.2% from the floor in the final 20 minutes and hit six 3-pointers while committing just two turnovers.

Following the Crusaders: *Audio* - Valpo Sports Radio Network (WVUR, 95.1 FM, Valparaiso; WJOB, 1230 AM, Hammond) - Todd Ickow (PxP) and Aaron Leavitt (Color)

Video - Horizon League Network

Links for the audio and video, as well as live stats, will be available at ValpoAthletics.com.

Head Coach Bryce Drew: Bryce Drew (57-27) is in his third season at the helm of the Valparaiso men's basketball program in 2013-14. Over his first two-plus seasons, Drew has led the Crusaders to 57 victories, including a school-record 26 last season, as well as two Horizon League regular season titles and one tournament championship. The 2012 HL Coach of the Year, Drew ascended to the head coaching position on May 17, 2011 after spending six seasons as an assistant and associate head coach with the Crusaders.

Series Notes: A rival dating back to the Mid-Continent Conference days, Valpo holds a 17-5 advantage in the all-time series against Oakland. The Crusaders won the first 16 meetings between the two teams, but the Grizzlies have won five of the last six games. The two squads met up in non-league play each of the last three years, with the three games decided by a total of five points. Last year in Rochester, the Crusaders led 68-59 with less than five minutes to play, but Oakland scored the game's final 11 points to win 70-68 as Ryan Broekhoff's last-second 3-pointer was off the mark.



@ ValpoBasketball #ValpoGameday #GoValpo



Valpo Men's Basketball



Men's Basketball Game Notes

Contact: AARON LEAVITT Aaron.Leavitt@valpo.edu Office: 219.464.6953 Cell: 219.476.6680 www.valpoathletics.com Valpo Sports Media Relations Athletics-Recreation Center 1009 Union Street Valparaiso IN 46383

@ValpoBasketball...

- ...and the @HorizonLeague
- @ValpoBasketball has won the #HLMBB regular season title each of the last two years and claimed the tournament title last year.
- The Crusaders were picked to finish in sixth place in the league standings in 2013-14 in preseason polling.
- After having a pair of All-League honorees the last two years, Valpo was one of just two teams not to have a preseason All-League choice.

...looking back at last year

- @ ValpoBasketball won its first #HLMBB tournament championship last year and returned to the NCAA Tournament for the first time since 2004.
- The Crusaders claimed their second straight Horizon League regular season title in 2012-13, going 13-3 in league play.
- Valpo earned a 14 seed in the Midwest Region of the NCAA Tournament, falling to Michigan State in second round action, 65-54.
- The Crusaders set new program records for total wins (26), home wins (16) and Division I true road wins (10) last year.
- Ryan Broekhoff was a First Team All-League and All-Region honoree, while Kevin Van Wijk earned Second Team honors both places.
- Lavonte Dority was tabbed the Horizon League's Sixth Man of the Year.

...looking ahead

- @ValpoBasketball returns to the ARC on Friday, Jan. 10 against Wright State for a nationally-televised rematch of last year's title game.
- The Crusaders then continue league play on the road at Detroit on Wednesday, Jan. 15.

...away from home

- @ ValpoBasketball is coming off a season in which it went 10-5 in true road games the program's first .500 season on the road since 2001-02
- Valpo is just 1-5 in true road games so far this season, with a win at Ball State counting as the only road win so far.
- The Crusaders are averaging just 68.2 ppg in road games as opposed to 87.9 ppg in all other games.

Starting League Play With a Win

- @ValpoBasketball opened its seventh season of #HLMBB action Thursday night with a win over UIC.
- The win was the second in a league opener in Bryce Drew's three seasons.
- The Crusaders have finished .500 or better in five of their first six seasons of Horizon League play.
- Valpo owns a 64-43 (.598) record in league action since joining the Horizon League.

Second-Half Success

- Trailing by eight at the half, @ValpoBasketball outscored UIC 55-32 in the second half in Thursday night's win.
- The Crusaders have outscored opponents by over 10 ppg (44.2-34.1) in the second half this season.
- Valpo shoots 52.3% FG and 43.2% 3PT in the second halves of

games as opposed to 45.6% FG and 36.6% 3PT in first halves.

- The Crusaders have also committed 62 fewer turnovers (152-90) in the second halves of games.

Hitting the Boards

- @ValpoBasketball held a 32-30 edge on the boards last time out in the win over UIC, the 12th time it has held the advantage on the glass.
- At ETSU two games back, the Crusaders' +17 margin on the boards was their sixth double-digit advantage in the category this season.
- Valpo by far leads #HLMBB teams with a +7.1 rebounding margin this year.

30 Points, Part II

- Freshman forward Alec Peters scored 30 points for the second time this season in the @ValpoBasketball win over LMU.
- Peters matched the Valpo Division I freshman scoring record he tied earlier this season, originally set by Raitis Grafs in 1999-2000.
- Peters is one of just five Crusaders (Bryce Drew, Dan Oppland, Brandon Wood, Cory Johnson) to score 30+ points multiple times in their career over the last 18 years.
- Peters is the first of that group of five to do so as a freshman.

10 More Years

- @ValpoBasketball announced last month that it had reached an agreement with Bryce Drew on a new, 10-year contract.
- The deal would keep Drew as the Crusaders' head coach through the 2022-23 campaign.
- Drew is one of just three coaches in #HLMBB history to win regular season titles in each of their first two seasons as a head coach.
- Drew currently sits as the fourth-winningest coach in #HLMBB history in terms of career winning percentage as well.

Triple-Overtime Classic

- @ ValpoBasketball matched the longest game in program history, going triple-overtime earlier this year in its 117-108 loss to Mercer.
- The Crusaders had two previous triple-overtime games in program history: 1/28/85 vs. SW Missouri St. and 3/7/94 vs. Western Illinois.
- Valpo won both its previous 3OT games, with the win over WIU coming in the Mid-Con championship game.

High-Scoring Affair

- The 117-108 loss to Mercer marked a number of scoring milestones @ValpoBasketball fans haven't seen for a while.
- It was the first time both teams have reached triple figures in a Valpo game since a 103-102 win at Oakland on 12/21/10.
- It marked the most points by the Crusaders against a D-I opponent since a 118-83 victory over Chicago State on 3/3/96.
- It matched the most combined points in a Valpo game since a 121-104 victory over Wheaton on 3/1/69.
- The 108 points was the most by the Crusaders in a loss since falling at Ball State, 117-116, on 2/19/64.

Fastest to #50

- With the win over North Park, head coach Bryce Drew won his 50th game at @ValpoBasketball, needing just 70 games to get there.
- Drew is the ninth coach in @ValpoBasketball history to lead the



Men's Basketball Game Notes

Contact: AARON LEAVITT Aaron.Leavitt@valpo.edu Office: 219.464.6953 Cell: 219.476.6680 www.valpoathletics.com Valpo Sports Media Relations Athletics-Recreation Center 1009 Union Street Valparaiso IN 46383

Horizon League Standings

(through games of Jan. 2)

,	Horizon		Overall	
<u>Team</u>	$\underline{\mathbf{W-L}}$	Pct.	$\underline{\mathbf{W-L}}$	Pct.
Green Bay	1-0	1.000	10-3	.769
Milwaukee	1-0	1.000	11-4	.733
Valparaiso	1-0	1.000	9-7	.562
Wright State	1-0	1.000	9-7	.562
Detroit	0-0	.000	7-8	.467
Cleveland State	0-1	.000	8-7	.533
Oakland	0-1	.000	5-11	.312
UIC	0-1	.000	5-10	.333
Youngstown State	e 0-1	.000	9-7	.562

Around the Horizon League

Saturday, January 4

- *Wright State at Detroit, 1 p.m.
- *Valparaiso at Oakland, 5 p.m.
- *Cleveland State at Milwaukee, 7 p.m.
- *Youngstown State at Green Bay, 7 p.m.

Tuesday, January 7

*Youngstown State at UIC, 7 p.m. Green Bay at Chicago State, 7:05 p.m.

Wednesday, January 8

- *Milwaukee at Oakland, 6 p.m.
- *Detroit at Cleveland State, 6 p.m.

Friday, January 10

*Wright State at Valparaiso, 8 p.m.

Saturday, January 11

*Oakland at Detroit, 6 p.m.

Sunday, January 12

- *Green Bay at Milwaukee, 1 p.m.
- *UIC at Wright State, 6 p.m.

Monday, January 13

*Cleveland State at Youngstown State, 6:05 p.m.

Wednesday, January 15

- *Valparaiso at Detroit, 6 p.m.
- * indicates Horizon League game

Crusaders to at least 50 victories.

- Drew became the quickest Crusader coach to 50 wins, surpassing Loren Ellis and Gene Bartow, both of whom earned it in their 79th game.

Change to the Lineup

- @ValpoBasketball has started five different lineups this year.
- The Crusaders switched it up again last time out versus UIC, going with Williams, Dority, Coleman, Peters and Fernandez.
- For Vashil Fernandez, it marked his first career start.
- 10 of the 12 players on the Crusaders' roster have now started at least one game this season, including four of five freshmen.
- Dority and Peters have started all 15 games to date for Valpo.
- This year's roster had just five combined starts in a Crusader uniform entering the season Dority (4) and Capobianco (1).

Freshmen Getting Minutes

- Valpo's five freshmen have combined for 43.4% of the Crusaders' total minutes played so far this season.
- Four of the five (Jubril Adekoya, Alec Peters, Lexus Williams, Clay Yeo) are averaging at least 16 minutes per game.
- Peters is tied for the team lead, averaging 29.3 mpg no freshman has led Valpo in minutes played since the 1998-99 campaign.

Connecting From Inside

- @ValpoBasketball has ranked among the top-5 in the nation in 2-point pct. each of the last 3 years, hitting above 55% all 3 years.
- The Crusaders have ranked in the top-5 in the nation in 2-point pct. despite not having a starter taller than 6'8" during that stretch.
- Valpo is shooting at a 54.3% clip from inside the arc through this season's first 16 games.

Looking to Reload

- @ValpoBasketball entered this season with eight newcomers after losing seven players, including six seniors, from last year's team.
- In all, only 22.8% of the scoring, 27.3% of the rebounding and 24.2% of the minutes played from last year's squad returned in 2013-14.
- Only four players on this year's roster played for the Crusaders prior to this season, and all played just last year at Valpo.
- The 8 newcomers include 5 freshmen and 3 transfers one eligible immediately, one eligible after sitting out and one who became eligible in Dec.
- This marks the first time in the last three seasons that the Crusaders have had a true freshman play for them.

In the Crusaders' Future...

- Valpo inked a pair of Canadian guards to National Letters of Intent during the early signing period.

Media Relations Information

Requests to cover home men's basketball games should be made through Aaron Leavitt, Assistant Director of Athletics for Media Relations, by contacting 219.464.6953 or Aaron.Leavitt@valpo.edu . Press row seating is available at the ARC for working media only. Updated statistics and notes from both schools will be available in the media room.

During the week, all player and coach interview requests should be directed to Aaron Leavitt. Media planning to attend practice should call ahead to confirm practice time. Game-day interviews prior to the contest are not permitted. Coach Drew and requested players will be available following the game in the media room.



Men's Basketball Game Notes

Contact: AARON LEAVITT Aaron.Leavitt@valpo.edu Office: 219.464.6953 Cell: 219.476.6680 www.valpoathletics.com Valpo Sports Media Relations Athletics-Recreation Center 1009 Union Street Valparaiso IN 46383

- Max Joseph and Tevonn Walker are currently teammates at Vanier College in the St. Laurent borough of Montreal, Quebec.
- Walker was a First Team All-RSEQ All-Star last season after averaging 16.4 ppg, while Joseph is in his first year at the school.
- Walker has been ranked among the top-10 nationally in his class by Hoopstars Canada and North Pole Hoops, while Joseph has been ranked 22nd by NPH.

@OUGrizzlies

- Oakland enters Saturday's game at 5-11 overall, most recently dropping its first #HLMBB game Thursday at Wright State, 76-64.
- The Grizzlies are averaging 73.1 ppg, but surrender 76.2 ppg.
- Travis Bader (21.6 ppg) leads the nation with 4.8 3-pointers per game, while Duke Mondy holds the NCAA lead with 4.0 steals per game.
- Bader enters Saturday just 25 3-pointers shy of breaking the NCAA career record for triples.

Bryce Drew

- Bryce Drew is in his third season as head coach of @ValpoBasketball and is in his ninth season overall on the coaching staff.
- Last season, Drew guided Valpo to its second straight regular season title, its first tournament title and a school record 26 wins.
- Drew was named #HLMBB Coach of the Year in 2011-12 in his first season as head coach.
- Drew was the first Crusader men's basketball Coach of the Year since 2001-02, when dad Homer won the honor in the Mid-Con.
- Drew led the Crusaders to 22 wins and the Horizon League regular season title in his first year at the helm.
- Prior to coaching, Drew spent seven seasons playing professionally, including six seasons in the NBA.
- Drew was a two-time Mid-Con MVP in his playing days with Valparaiso, helping the team to three NCAA tournament appearances.
- Drew hit "The Shot", a buzzer-beating 3-pointer in the first round of the 1998 NCAA tournament, to lift the Crusaders over Ole Miss.
- "The Shot" was named one of the top-35 All-Time Madness Moments by the NCAA as part of the celebration of 75 Years of March Madness.

#DrewFamilyDynasty

- Bryce is the third member of the Drew family to serve as head coach of @ValpoBasketball.
- Father Homer was head coach from 1988-2002, and then returned to lead Valpo from 2003-11.
- Brother Scott (current head coach of @BaylorMBB) led the Crusaders during the 2002-03 season after nine seasons as an assistant under Homer.
- A Drew has been at the helm of the Crusaders for the last 25 years. #DrewFamilyDynasty
- The Drew family has combined to lead @ValpoBasketball to 448 victories and 11 postseason appearances. #DrewFamilyDynasty
- Overall, the trio of Drews owns 906 collegiate victories over a combined 45+ seasons of head coaching. #DrewFamilyDynasty

#CoachesWhoCanPlay

- @ValpoBasketball boasts one of the nation's highest-scoring staffs, as a trio of coaches combined for 4,211 points during their D-I careers.
- The Crusaders' coaching staff ranks fifth in the nation for most points scored on the Division I level as players.
- Head coach Bryce Drew scored 2,142 points during his four-year

career with the Crusaders.

- Assistant coach Roger Powell Jr. tallied 1,178 points during his four-year career with Illinois.
- Assistant coach Matt Lottich poured in 891 points over his fouryear career at Stanford.
- Assistant coach Luke Gore also played collegiately at NAIA Bethel [Tenn.] College.

LaVonte Dority

- Dority was named the Horizon League Sixth Man of the Year last year.
- Dority matched his career high last time out with six assists and also scored 14 points in the win over UIC.
- Dority tied for game-high honors against Saint Louis with 21 points, including the game-tying layup with 3.8 seconds to play.
- Dority played 52 minutes in the 3OT game vs. Mercer, setting new career highs with 31 points (7-14 FG; 14-15 FT), 5 rebounds and 6 assists.
- Dority scored a team-high 20 points at Ohio.
- Dority went 7-of-8 from the floor, including five 3-pointers, for a career-best 21 points against North Park.
- Dority appeared in each of Valpo's last 25 games after becoming eligible last season, averaging 8.6 ppg, third-most on the team.
- Dority scored in double figures nine times and led Valpo in scoring on three occasions.
- Dority was named Horizon League Newcomer of the Week following a 20-point game at Missouri State in his Crusader debut.
- Dority transferred to Valpo from South Florida, where he appeared in 35 games, at the semester break in 2011-12.

Bobby Capobianco

- Capobianco tallied 14 points and eight rebounds Dec. 7 against Saint Louis.
- Capobianco played 38 minutes off the bench in the 3OT game vs. Mercer, posting his first double-double with a career-high 23 points and 10 rebounds.
- Capobianco totaled 14 points, 9 rebounds, 3 blocks and 3 steals in the Crusaders' home win over UCF.
- Capobianco enters his senior year after averaging 5.9 points and 4.5 rebounds per game last year in his first season as a Crusader.
- Capobianco traveled with an Athletes in Action squad to Jamaica this past summer.
- Capobianco shot at a 55.1% clip from the field and scored in double figures six times last season.
- Capobianco was twice named Horizon League Newcomer of the Week.
- Capobianco approached a triple-double off the bench (10 pts/9 reb/9 ast) against UIC, becoming first player in NCAA to post that stat line off the bench in nearly 5 years.
- Capobianco played his first two seasons at Indiana and sat out the 2011-12 season after transferring to Valpo.

Jordan Coleman

- Coleman returned to the starting lineup with 13 points, six rebounds and three assists last time out in the win over UIC.
- Coleman scored 10 of his 12 points after halftime as the Crusaders rallied for a win over Loyola Marymount.
- Coleman scored in double figures each of Valpo's first seven games, ending the streak with a 15-point effort in the win over UCF.



Men's Basketball Game Notes

Contact: AARON LEAVITT Aaron.Leavitt@valpo.edu Office: 219.464.6953 Cell: 219.476.6680 www.valpoathletics.com Valpo Sports Media Relations Athletics-Recreation Center 1009 Union Street Valparaiso IN 46383

- Coleman came off the bench for the first time this year vs. JMU and went 6-of-7 from the floor, matching his career high with 16 points.
- Coleman led Valpo at Illinois with 15 points and eight rebounds.
- Coleman set a new career high with 16 points in season-opening win over Murray State, including a perfect 8-of-8 effort from the foul line.
- Coleman appeared in 29 games off the bench in his first season as a Crusader, averaging 14.9 minutes and 4.4 points per game.
- Coleman scored a season-high 15 points in his Crusader debut against Georgia Southern.
- Coleman was an All-Conference selection for SWIC during the 2011-12 season, finishing second on the team with 10.2 ppg.
- Coleman started his collegiate career as a freshman at Hawai'i.

Vashil Fernandez

- $\mbox{Fernandez}$ earned his first career start last time out in the win over UIC.
- Fernandez tallied his second career double-double at ETSU, scoring 10 points and grabbing a career-high 14 rebounds.
- Fernandez played the entire second half against the Bucs, going for 10 points and nine rebounds in the final 20 minutes alone.
- Fernandez posted his first career double-double in the win over Cincinnati Christian, tallying 11 points and 12 rebounds.
- Fernandez went 5-of-7 from the floor in a 14-point, 7-rebound effort off the bench in Valpo's season-opening victory over Murray State.
- Fernandez played for Jamaica in its first-ever appearance at the FIBA Americas Championship in September.
- Fernandez appeared in four games, including a victory over Argentina, the world's third-ranked team.
- Fernandez also traveled with an Athletes in Action squad to New Zealand this past August.
- Fernandez made 27 appearances off the bench last season in his first season of action, totaling 30 points and 38 rebounds.
- Fernandez made his senior international debut in the summer of 2012 for Jamaica at the FIBA Centrobasket tournament.
- Fernandez helped Jamaica to a 3rd place finish, its best ever at Centrobasket.

Moussa Gueye

- Gueye registered a career-high 13 rebounds to go with six points and four blocked shots Dec. 7 against Saint Louis.
- Gueye scored in double figures for the first time in his career with 10 points in the win over Cincinnati Christian.
- Gueye ripped down 11 rebounds in Valpo's win over James Madison.
- Gueye chipped in six points, four rebounds and a season-best four blocked shots at Evansville.
- Gueye is eligible to play immediately at Valpo as a fifth-year senior after earning his bachelor's degree from Alabama.
- Gueye started 27 games as a junior last season for the Crimson Tide, helping Alabama to 23 wins and a spot in the NIT quarterfinals.
- Gueye averaged 3.9 rebounds and 1.4 blocks per game, and posted 1.9 blocks per game within SEC play, ranking third in the league.
- Gueye appeared in 12 games for Alabama as a sophomore in 2011-12 after recovering from an offseason injury.
- Gueye, a consensus pick as one of the top JuCo centers in the nation, was Conference Freshman of the Year at Lake Land [Ill.] College in 2009-10.

David Chadwick

- Chadwick started the second half last time out at ETSU and played eight minutes, finishing witht wo points and three rebounds.
- Chadwick tallied seven points and five rebounds in just 13 minutes in the win over Southeastern.
- Chadwick paced the Crusaders in scoring after missing four games, scoring 14 points on 6-of-9 shooting in the win over CCU.
- Chadwick scored nine points off the bench in the win over North Park.
- Chadwick is eligible to play this season after sitting out last year as a transfer from Rice, and has two seasons of eligibility remaining.
- Chadwick traveled with an Athletes in Action squad on a tour of Lithuania this past summer.
- Chadwick appeared in 52 games over his two seasons at Rice.
- Chadwick was a starter at Hargrave Military Academy for a squad which reached the #1 ranking nationally.

Jubril Adekoya

- Adekoya scored eight points, including a key second-half 3-pointer, last time out in the win over UIC.
- Adekoya scored 11 points on 4-of-5 shooting at UCF.
- Adekoya set a new career high with 12 points and also led the Crusaders with eight boards in the win at Ball State.
- Adekoya tallied seven points and eight rebounds in the win over Cincinnati Christian.
- Adekoya played 14 second-half minutes at Evansville, registering four points, three rebounds and a Valpo-season best six assists.
- Adekoya knocked down all four of his field goal attempts for 11 points in a win over North Park.
- Adekoya was a Third Team All-State honoree as a senior at Andrew [III.] H.S.
- Adekoya finished his career with the Thunderbolts as the program's all-time leading scorer and rebounds.

Nick Davidson

- Davidson tallied seven points, including his first career 3-pointer, and handed out five assists in the win over Cincinnati Christian.
- Davidson debuted for Valpo against North Park, scoring five points and grabbing three rebounds.
- Davidson was named Area Player of the Year by both the NWI Times and the Post-Tribune as a senior.
- Davidson helped Andrean [Ind.] H.S. to the regional title in 2013 as a senior.

Alec Peters

- Peters matched his career high with 30 points in the win over LMU.
- Peters went 9-16 from the floor, including 4-7 from 3-point range, and 8-9 from the foul line.
- Peters was named #HLMBB Player of the Week by College Sports Madness and Freshman of the Week for the third time by the HL.
- Peters totaled 22 points, nine rebounds and five assists in 49 minutes in the triple-overtime game against Mercer.
- Peters scored 30 points at Evansville, including seven 3-pointers.
- The 30 points was the most by a Crusader freshman since Raitis Grafs scored 30 against Belmont in January of 2000.
- Peters earned his second #HLMBB Freshman of the Week honor



Men's Basketball Game Notes

Contact: AARON LEAVITT Aaron.Leavitt@valpo.edu Office: 219.464.6953 Cell: 219.476.6680 www.valpoathletics.com

Valpo Sports Media Relations Athletics-Recreation Center 1009 Union Street Valparaiso IN 46383

of the season for his efforts against Evansville and JMU.

- Peters posted his first career double-double at Ohio, going for 16 points and 13 rebounds.
- Peters was named #HLMBB Freshman of the Week following the opening weekend of play.
- Peters went for 12 points and tied for team-high honors with eight rebounds in the win over Murray State to open the season.
- Peters finished fifth in Illinois Mr. Basketball voting as a senior at Washington H.S.
- Peters was a two-time First Team All-State honoree and led the Panthers to a spot in the regional finals as a senior.

Lexus Williams

- Williams scored 11 points, including eight in the first two minutes of the second half, last time out in the win over UIC.
- Williams was named #HLMBB Freshman of the Week Dec. 2.
- Williams tallied 11 points, eight rebounds, four assists and three steals in the win over CCU.
- Williams set a new career high with 15 points in 51 minutes against Mercer, all of which came in the first half.
- Williams scored nine points in the first six minutes in the win over UCF, ending the night with 10 points and four assists.
- Williams earned his first career start against JMU, scoring 12 points on 5-of-7 shooting and also tallying four steals.
- Williams played 29 minutes at Evansville off the bench, registering eight points and four assists.
- Williams scored eight points in his Crusader debut, the season-opening win over Murray State.
- Williams was an All-Conference honoree at Marist [III.] H.S. as a senior.
- Williams led Marist to regional final during his final season after helping program capture the regional championship as a junior.

Clay Yeo

- Yeo earned his first career start against Loyola Marymount.
- Yeo tallied nine points and six rebounds off the bench in the win at Ball State.

Val	po V	When	
Playing at home	7-2	Outrebounding opponents	9-3
Playing on the road	1-5	Outrebounded by opponents	0-4
Playing at a neutral site	1-0	J 11	
		Better FG% than opponents	8-4
Playing at night (5 p.m. or later local)	6-4	Worse FG% than opponents	1-3
Playing during the day (noon-4:59 p.m.)	3-3	••	
		Better FT% than opponents	6-4
Leading at halftime	7-1	Worse FT% than opponents	3-3
Tied at halftime	0-0		
Trailing at halftime	2-6	Fewer turnovers than opponents	3-0
Playing overtime	0-1	More turnovers than opponents	4-7
DI ' ' N I	~ A		
Playing in November	5-4	Scoring 80 or more points	7-2
Playing in December	3-3	Scoring 70-79 points	1-1
Playing in January	1-0	Scoring 60-69 points	1-3
Playing in February	0-0	Scoring less than 60 points	0-1
Playing in March	0-0	00	0.2
Dlaving on Cunday	1-3	Opponents score 80 or more points	0-3
Playing on Monday	0-0	Opponents score 70-79 points	4-2
Playing on Monday Playing on Tuesday	1-0	Opponents score 60-69 points	0-2
Playing on Wednesday	1-0	Opponents score less than 60 points	5-0
Playing on Thursday	1-2	C did-d b 5i	1.0
Playing on Friday	1-0	Game decided by 5 points or less	1-2 1-2
Playing on Saturday	4-1	Game decided by 6-10 points	2-2
1 laying on Saturday	7-1	Game decided by 11-15 points	5-1
		Game decided by more than 15 points	3-1

Superlatives

Double-Digit Scoring:

Valpo - 53.

(Dority - 14; Peters - 10; Coleman - 9; Williams - 5; Capobianco - 4; Adekoya - 3; Fernandez - 3; Yeo - 2; Carter - 1; Chadwick - 1; Gueye - 1)
Opponents - 52.

Double-Digit Rebounding:

Valpo - 6. (Fernandez - 2; Gueye - 2; Capobianco - 1; Peters - 1) Opponents - 2.

Double Doubles:

Valpo - 4. (Fernandez - 2; Capobianco - 1; Peters - 1) Opponents - 2.

Dunks:

Valpo - 33. (Fernandez - 13; Coleman - 11; Gueye -5; Yeo - 2; Adekoya - 1; Capobianco - 1) Opponents - 28.

- Yeo played a team-high 30 minutes in the win over CCU, totaling 11 points and five assists.
- Yeo went 6-of-8 from the floor for 15 points and also handed out a team-best five assists in win over North Park.
- Yeo contributed five points, three rebounds and a team-best three assists in his debut against Murray State.
- Yeo was named an Indiana All-Star as a senior after earning Junior All-Star recognition the previous season.
- Yeo led Triton [Ind.] H.S. to the 1A state championship game as a senior.

Keith Carter

- Carter scored a team-high 19 points on 7-of-8 shooting, including 13 (5-5) in the second half, last time out in the win over UIC.
- Carter kicked off his Valpo career with eight points and five assists in the win over Southeastern.
- Carter debuted for the Crusaders in December and has three seasons of eligibility at Valpo.
- Carter transferred to Valpo from Saint Louis at the semester break last season.
- Carter was runner-up for Illinois Mr. Basketball 2012 at Proviso East H.S. to Jabari Parker, who now plays for Duke.



Men's Basketball Game Notes

Contact: AARON LEAVITT Aaron.Leavitt@valpo.edu Office: 219.464.6953 Cell: 219.476.6680 www.valpoathletics.com

Valpo Sports Media Relations Athletics-Recreation Center 1009 Union Street Valparaiso IN 46383

2013-14 Valparaiso Men's Basketball Roster

#	Name	Pos.	Ht.	Wt.	Yr.	Hometown/High School [Prev. School]
0	Keith Carter	G	6-0	185	So.*	Maywood, Ill./Proviso East [Saint Louis]
2	Jordan Coleman	G	6-5	190	Sr.	North Hollywood, Calif/Calabasas [Southwestern Illinois College/Hawai'i]
4	LaVonte Dority	G	6-1	200	Sr.	Chicago, Ill./Foreman [USF]
5	Bobby Capobianco	F	6-10	235	$5^{th}/Sr$.	Loveland, Ohio/Loveland [Indiana]
10	Moussa Gueye	C	7-0	270	$5^{th}/Sr$.	Thies, Senegal/[Alabama/Lake Lane (Ill.) College]
11	Clay Yeo	G/F	6-4	180	Fr.	Bourbon, Ind./Triton
14	Vashil Fernandez	F	6-10	245	Jr.	Kingston, Jamaica/Princeton Day [Md.] Academy
15	Lexus Williams	G	5-11	155	Fr.	Chicago, Ill./Marist
22	Nick Davidson	G	6-3	200	Fr.	Merrillville, Ind./Andrean
23	Jubril Adekoya	F	6-7	225	Fr.	Tinley Park, Ill./Andrew
25	Alec Peters	F	6-8	225	Fr.	Washington, Ill./Washington
32	David Chadwick	F	6-9	220	Sr./Jr.	Charlotte, N.C./Hargrave Military Academy [Rice]
	E. Victor Nickerson	G/F	6-7	195	Jr.^	Atlanta, Ga./Norcross [Charlotte]

^{* -} must sit out first semester of 2013-14 season due to NCAA transfer regulations; will have three seasons of eligibility remaining ^ - must sit out entire 2013-14 season due to NCAA transfer regulations; will have two seasons of eligibility remaining

Coaching Staff

Head Coach: **Bryce Drew** (Valparaiso, 1998) – 3rd season Assistant Coaches: **Roger Powell Jr.** – 3rd season; **Luke Gore** – 12th season; **Matt Lottich** – 1st season Director of Basketball Operations: **Will Phipps** – 3rd season Graduate Assistant/Strength Coach: **Derek Bol** – 2nd season Graduate Manager: **Ben Boggs** – 1st season

Pronunciation Guide

Jubril Adekoya: juh-BRILL add-uh-KOY-uh LaVonte Dority: la-VON-tay Vashil Fernandez: va-SHEEL Moussa Gueye: MOO-suh GAY Clay Yeo: YO

Among the Horizon League

Valpo All	Time Versus	O	akland
Date *	Site	W/L	Score
Jan. 7, 1999	Rochester, Mich.	W	76-72
Jan. 28, 1999	Valparaiso, Ind.	W	72-68
Jan. 13, 2000	Valparaiso, Ind.	W	58-56
Feb. 3, 2000	Rochester, Mich.	W	65-62
Jan. 27, 2001	Valparaiso, Ind.	W	89-57
Feb. 15, 2001	Rochester, Mich.	W	82-70
Jan. 26, 2002	Rochester, Mich.	W	86-77
Feb. 21, 2002	Valparaiso, Ind.	W	79-72
Jan. 25, 2003	Rochester, Mich.	W	72-70
Feb. 20, 2003	Valparaiso, Ind.	W	81-65
Jan. 3, 2004	Rochester, Mich.	W	79-76
Jan. 29, 2004	Valparaiso, Ind.	W	77-72
Mar. 7, 2004	Kansas City, Mo.	W	73-64
Jan. 10, 2005	Rochester, Mich.	W	87-78
Jan. 24, 2005	Valparaiso, Ind.	W	82-71
Jan. 2, 2006	Valparaiso, Ind.	W	95-64
Jan. 26, 2006	Rochester, Mich.	L	95-89
Jan. 11, 2007	Valparaiso, Ind.	L	81-76
Feb. 10, 2007	Rochester, Mich.	L	64-61
Dec. 21, 2010	Rochester, Mich.	W	103-102
Dec. 17, 2011	Valparaiso, Ind.	L	82-80
Dec. 17, 2012	Rochester, Mich.	L	70-68
All-i	ime series: Valpo leads	17-5	
l A	At Valpo: Valpo leads 8-2	2	
At	Oakland: Valpo leads 8	3-3	
Atı	neutral site: Valpo leads	1-0	

Leaders Individual Leaders (within top 5) Vashil Fernandez Blocked Shots t-5th 1.2 Moussa Gueye **Blocked Shots** 2nd 1.9 Alec Peters 3-Point Pct. 5th .449 Team Leaders (within top 3) Field Goal Pct. .490 Rebounding Offense 39.1 1st Rebounding Margin 1st +7.1Scoring Offense 80.5 2nd Scoring Margin 2nd +9.9 Field Goal Pct. Defense 2nd .398 3-Point Pct. .396 2nd Rebounding Defense 32.1 2nd Blocked Shots 3rd 4.9 3-Pointers Made 3rd 7.8



Men's Basketball Game Notes

Contact: AARON LEAVITT Aaron.Leavitt@valpo.edu Office: 219.464.6953 Cell: 219.476.6680 www.valpoathletics.com

Valpo Sports Media Relations Athletics-Recreation Center 1009 Union Street Valparaiso IN 46383



Bryce Drew Head Coach 3rd Season 57-27 overall and at Valpo Valparaiso, 1998

Bryce Drew was named head coach of the Valparaiso men's basketball program in May of 2011.

Drew guided the Crusaders to their second straight Horizon League regular season title during the 2012-2013 season and also led Valpo to its first Horizon League Championship crown, returning the Crusaders to the NCAA Tournament for the first time since 2004 - the program's 12th postseason berth in the last 18 seasons. Along the way, Valpo won a school-record 26 games, including a

record 16 victories at the ARC and a Division I-best 10 true road victories. Drew guided four players this season who earned postseason honors from the Horizon League, including a pair of All-Region honorees in Ryan Broekhoff and Kevin Van Wijk.

Drew led Valpo to 22 victories in his rookie season at the helm of the program, including a 14-4 mark in Horizon League play to capture the league regular season title by two games. He also guided the Crusaders to the Postseason NIT. Drew was honored as the Horizon League Coach of the Year for his efforts on the bench, while he coached two First Team All-League selections in Van Wijk and Broekhoff, the latter of whom was named the league Player of the Year and an Honorable Mention All-American.

Drew, the most decorated player in Crusader men's basketball history, spent the six seasons prior to his hiring as head coach as a member of the Valparaiso coaching staff, including the previous five years as associate head coach. Drew, who helped guide Valpo through their transition into a top-ten league in the Horizon League, became just the fourth new head coach of the Crusader men's basketball program in the last 31 years.

Drew joined the Valparaiso coaching staff prior to the 2005-2006 season, and over his six seasons on the bench as an assistant/associate helped lead the Crusaders to 102 victories. With Drew on the staff, Valpo moved into the Horizon League in 2007-2008 and returned to the postseason with a trip to the College Basketball Invitational, where it won its first-round game at Washington. In his final season as associate head coach, he helped guide the Crusaders to 23 wins and a postseason berth in the CollegeInsider.com Tournament while receiving votes in the ESPN/USA Today Top 25 Coaches Poll for four consecutive weeks.

Drew has coached 13 players who have gone on to play professional basketball overseas. He has helped coach Valparaiso as it has led the Horizon League in scoring twice, while the program also set the Horizon League single-season record for 3-pointers made (330) during the 2007-2008 season. Drew was recognized among the league's and nation's top assistant coaches by Hoop Scoop and Jeff Goodman of FoxSports.com and also has been named among the Top Recruiters of Chicago by the Chicago Sun-Times.

As a student-athlete, Drew cemented himself as the best player in Valparaiso men's basketball history. Drew, who arrived at Valpo after earning Indiana Mr. Basketball honors and being named Indiana Gatorade Player of the Year in 1994, began his career by garnering Mid-Continent Conference Newcomer of the Year and Mid-Con Tournament MVP honors as a freshman. Drew, a four time All-Conference honoree, shined during the conference tournaments, earning All-Tournament Team honors each of his four seasons and picking up three Mid-Continent Conference Tournament MVP awards. He was also twice decorated as Mid-Con Most Valuable Player, one of only four players to be so honored twice in their career. Drew's career culminated as a senior by being named a Third Team All-American by the Basketball Times.

Drew led the Crusaders to four Mid-Continent Conference regular season championships, four tournament titles and three trips to the NCAA Tournament. Drew, the career leader in points (2,142), three-point field goals (364) and assists (626) at Valpo, etched his name into the American consciousness in 1998 when he hit "The Shot" in the first round of the NCAA Tournament to beat Ole Miss. The play, in which Drew caught a tip pass from teammate Bill Jenkins off a full-court feed from Jamie Sykes, won Drew an ESPY award and gave Valpo its first NCAA Tournament win in school history, propelling the Crusaders to the Sweet Sixteen.

Drew also excelled internationally during his time on the court with the Crusaders, playing for the gold-medal winning Team USA at the World University Games in 1997. Following his collegiate career, Drew again made school history when the Houston Rockets drafted him with the 16th pick in the 1998 NBA Draft, the first time a Crusader had been chosen in the first round. Drew's NBA career lasted six seasons with the Rockets, Chicago Bulls, and Charlotte and New Orleans Hornets, with his best season coming in 2000-2001 when he started 41 games for the Bulls, averaging 6.3 points and 3.9 assists per game. A prolific shooter, Drew set a Hornet record when he connected on nine consecutive three-point attempts. He competed in the postseason twice as a pro, with Houston in 1999 and with Charlotte in 2002.

Over the course of his NBA career, Drew scored over 1,000 points and made 37% of his three-point attempts. In 1999, he was honored by the NBA with the Henry P. Iba Citizen Athlete Award for sportsmanship. Drew played alongside 12 NBA All-Stars during his time in the NBA, including three players who were named among the Top 50 NBA Players of All Time. He also played under a quintet of head coaches who have combined for five NBA Championship rings. Following his six seasons in the NBA, Drew played professionally overseas for a season, playing for Reggio Calabria (Italian Serie A) and Pamesa Valencia (Spanish Liga ACB) before returning to the States to join the Crusader coaching staff.

Drew is twice a member of the Valparaiso University Hall of Fame, as he was inducted as an individual in 2003 and as part of the 1997-1998 Sweet Sixteen team in 2009. He also has been honored as one of the 150 most influential people in Valparaiso University's 150 years.

Drew graduated from Valparaiso in 1998 with a bachelor's degree in sports management and a minor in business. He and his wife Tara reside in Valparaiso.





Contact: AARON LEAVITT Aaron.Leavitt@valpo.edu **Office:** 219.464.6953 **Cell:** 219.476.6680 www.valpoathletics.com

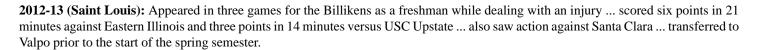
Valpo Sports Media Relations Athletics-Recreation Center 1009 Union Street Valparaiso IN 46383

#0 Keith Carter

Guard * 6'0" * 185 lbs. * Sophomore Maywood, III. * Proviso East [Saint Louis]

2013-14: Sat out first semester of season due to NCAA transfer regulations ... debuted in the starting lineup Dec. 21 against Southeastern, tallying eight points, five assists, three rebounds and two steals ... played a team-high 28 minutes the next day at UCF, going for six points, four assists and three rebounds ... scored five

points and grabbed two rebounds Dec. 29 at East Tennessee State ... went 7-of-8 from the floor in exploding for 19 points in win over UIC Jan. 2 ... went a perfect 5-of-5 in the second half for 13 points to help Crusaders overcome eight-point halftime deficit.



Prep: A four-year letterwinner for the Pirates ... runner-up for Illinois Mr. Basketball 2012 ... a first-team All-State honoree from both the Associated Press and Chicago Tribune as a senior ... helped lead Proviso East to a runner-up finish in the 4A state championship and a 32-1 record during his final season ... averaged more than 20 points and five assists per game as a senior ... earned All-Conference honors his junior and sophomore seasons ... named MVP of the Proviso West Tournament his senior year after averaging more than 17 ppg during the four-game tourney ... played AAU basketball for Next Level Performance.

Personal: Keith is the son of Keith Carter Sr. and Rosalyn Martin ... major is sports management ... born April 26, 1994.



2013-1	4 SEASON HIGHS
Points	19, UIC (1/2/14)
Rebounds	3, twice (M.R. 12/22/13)
Assists	5, vs. Southeastern (12/21/13)
Steals	2, twice (M.R. 1/2/14)
Blocks	
FG Made	7, UIC (1/2/14)
3PT Made	2, twice (M.R. 1/2/14)
FT Made	3, UIC (1/2/14)



Men's Basketball Game Notes

Contact: AARON LEAVITT Aaron.Leavitt@valpo.edu Office: 219.464.6953 Cell: 219.476.6680 www.valpoathletics.com

Valpo Sports Media Relations Athletics-Recreation Center 1009 Union Street Valparaiso IN 46383

#2 Jordan Coleman

Guard * 6'5" * 190 lbs. * Senior North Hollywood, Calif. * Calabasas [Southwestern Illinois College/Hawai'i]

2013-14: Set new career high in season opener, pouring in team-high 16 points in win over Murray State Nov. 8 ... output against Racers was highlighted by 8-of-8 effort from foul line ... also matched career best with eight rebounds ... scored 14 points in Nov. 10 win over North Park, while also adding four rebounds, three



assists, two steals and two blocked shots ... led Crusaders with 15 points and eight rebounds at Illinois Nov. 13 ... went 9-of-10 from the free throw line en route to 11 points and seven rebounds at Ohio Nov. 17 ... scored 12 points at Evansville Nov. 20 ... matched career best with 16 points on 6-of-7 shooting from the field in win over James Madison Nov. 23 ... also set new career high with four assists against the Dukes ... scored 15 points, including 7-of-8 from the foul line, to help in win against UCF Nov. 26 ... played just eight minutes due to injury Nov. 29 against Mercer, missing Nov. 30 game versus Cincinnati Christian ... returned to lineup Dec. 4 at Ball State with nine points and seven rebounds ... scored 10 of his 12 points in Dec. 14 come-from-behind win over Loyola Marymount in the second half ... totaled 13 points, team-high six rebounds and three assists without committing a turnover Jan. 2 in HL-opening win over UIC.

2012-13: Made his debut as a junior for the Crusaders ... appeared in 29 games off the bench for Valpo, averaging 14.9 minutes and 4.4 points per game ... debuted against Georgia Southern Nov. 19, scoring 15 points in 24 minutes ... connected on all four of his 3-point attempts against the Eagles ... also grabbed five rebounds in the season-opening win ... made first five triples of his Crsuader career ... played a season-high 27 minutes at Nebraska, scoring six points and recording six rebounds ... scored eight points in back-to-back games Nov. 18 at Kent State and Nov. 23 vs. Chicago State ... tallie season-best four steals Dec. 22 in win over Purdue Calumet ... scored 10 points in win at Murray State Dec. 29 ... approached a double-double in Horizon League victory over Cleveland State Jan. 4, ending the night with nine points and a season-best eight rebounds ... scored eight points at Youngstown State Jan. 30 ... recorded nine points and four rebounds, including three offensive, in victory against UIC Feb. 5.

Southwestern Illinois College: Played in 27 games as a sophomore at Southwestern Illinois Junior College last year ... an All-Conference honoree ... helped team to 21 victories ... finished second on the team with 10.2 points per game ... also averaged three rebounds and three assists per game.

Hawai'i: Appeared in two games off the bench for the Warriors in the 2010-2011 season.

Prep: Played at Calabasas High School (Calif.) ... averaged 19.8 points and 5.5 rebounds per game during senior season ... first-team All-California Interscholastic Federation honoree ... named Player of the Year by the Ventura County Coaches Association ... also named league MVP, as well as team MVP.

Personal: Jordan is the son of Jennifer Duren Coleman and Hugh and Tanya Coleman ... major is physical education ... born September 19, 1992.

CARE	ER HIGHS (at Valpo)
Points	16, twice (M.R. 11/23/13)
Rebounds	8, three times (M.R. 11/13/13)
Assists	4, James Madison (11/23/13)
Steals	4, Purdue Calumet (12/22/12)
Blocks	2, three times (M.R. 11/10/13)
FG Made	6, James Madison (11/23/13)
3PT Made	4, Georgia Southern (11/9/12)
FT Made	9, at Ohio (11/17/13)

2013-14 SEASON HIGHS				
Points	16, twice (M.R. 11/23/13)			
Rebounds	8, twice (M.R. 11/13/13)			
Assists	4, James Madison (11/23/13)			
Steals	2, three times (M.R. 12/29/13)			
Blocks	2, North Park (11/10/13)			
FG Made	6, James Madison (11/23/13)			
3PT Made	2, twice (M.R. 11/20/13)			
FT Made	9, at Ohio (11/17/13)			




Men's Basketball Game Notes

Contact: AARON LEAVITT Aaron.Leavitt@valpo.edu Office: 219.464.6953 Cell: 219.476.6680 www.valpoathletics.com Valpo Sports Media Relations Athletics-Recreation Center 1009 Union Street Valparaiso IN 46383

#4 LaVonte Dority

Guard * 6'1" * 200 lbs. * Senior Chicago, III. * Foreman [USF]

2013-14: Opened season with nine-point effort in win over Murray State Nov. 8 ... scored driving layup with less than nine seconds to play to secure the victory over the Racers ... nearly perfect from the floor in Nov. 10 win over North Park, going 7-of-8 from the field, including 5-of-6 from beyond the arc for a career-high 21 points ... scored 12 points at Illinois Nov. 13 ... hit six shots from the floor and 6-of-7 from the foul line for teamhigh 20 points Nov. 17 at Ohio ... scored 17 points on 6-of-10 shooting at Evansville Nov. 20, to go with three



rebounds and three assists ... recorded 15 points and also tallied three rebounds and five assists, while also setting a new career high with three steals in Nov. 23 win over James Madison ... went perfect 7-of-7 from foul line in 12-point effort in Nov. 26 win over UCF ... set new career best with 31 points in triple-overtime game against Mercer Nov. 29 in 52 minutes of action ... tied career high with seven made field goals and smashed career best with 14 free throws against the Bears ... also set career bests with five rebounds and six assists versus Mercer ... led Crusaders with 16 points, including three 3-pointers, in Dec. 4 win at Ball State ... matched game high with 21 points on career-best nine baskets against Saint Louis Dec. 7 ... scored 15 of his points in the second half, including game-tying layup with 3.8 seconds to play before SLU buzzer-beater ... scored all 10 of his points in the second half of come-from-behind win over Loyola Marymount Dec. 14 ... went 7-of-9 from the floor, including 4-of-5 from 3-point range, for team-high 18 points in just 17 minutes in victory against Southeastern Dec. 21 ... led Crusaders with 14 points at UCF Dec. 22 ... scored team-best 14 points Dec. 29 at East Tennessee State ... matched career high with six assists while also scoring 14 points for the third straight game in win over UIC Jan. 2.

2012-13: Became eligible to play for the Crusaders in Dec. 15 game at Missouri State ... appeared in each of the final 25 games of the season, making four starts ... named Horizon League Sixth Man of the Year ... earned team's Homer W. Drew Sr. Memorial Award, awarded to the team's most improved player ... averaged 8.6 points per game, third-best on the team ... scored in double figures on nine occasions and led Valpo in scoring three times, all in his first four games as a Crusader ... shot 82.7% from the free throw line on the season ... opened Crusader career with 20 point effort in win at Missouri State Dec. 15 ... connected on three 3-pointers against the Bears and also went 9-of-10 from the foul line ... named Horizon League co-Newcomer of the Week following his impressive debut ... followed with 14 points at Oakland two nights later ... scored 19 points, including a 10-of-12 mark from the free throw line, in victory over Purdue Calumet Dec. 22 ... hit all eight of his free throw attempts in 10-point effort versus Loyola Jan. 2 ... made a mark in his return to Chicago, scoring 18 points on 6-of-11 shooting, including three triples, in win at UIC Jan. 9 ... scored 13 points each in league games at Youngstown State (Jan. 30) and at home against UIC (Feb. 5) ... handed out season-high five assists in win over Milwaukee Feb. 1 ... tallied 12 points in front of national TV audience in BracketBusters victory against Eastern Kentucky Feb. 23 ... named the Male Newcomer of the Year for Valpo Athletics by Valparaiso's Student-Athlete Advisory Committee.

South Florida: Played in nine games, including seven starting assignments, in 2011-2012 before deciding to transfer ... averaged three points per game ... shot 45.5 percent from three-point range ... six-point, three-rebound effort against Florida Southern (Nov. 16) ... scored career-high eight points in 16 minutes against Georgia Southern (Nov. 23) ... appeared in 26 games off the bench for the Bulls as a freshman ... tallied season-high seven points against Liberty (Nov. 23) ... hauled in three rebounds against Texas Tech (Nov. 27) ... handed out four assists against Notre Dame (Feb. 12).

Prep: A product of Edwin G. Foreman High School in Chicago ... averaged 20 points, six assists and 4.8 rebounds ... earned First Team All-City honors, as well as All
Conference and All-State accolades ...

CAREER HIGHS (at Valpo)				
Points	31, Mercer (11/29/13)			
Rebounds	5, Mercer (11/29/13)			
Assists	6, twice (M.R. 1/2/14)			
Steals	3, James Madison (11/23/13)			
Blocks	1, three times (M.R. 12/14/13)			
FG Made	9, Saint Louis (12/7/13)			
3PT Made	5, North Park (11/10/13)			
FT Made	14. Mercer (11/29/13)			

helped the Hornets finish 19-7 in the Chicago Public League ...rated by ESPN as one of the top 50 point guards in the country ... played AAU with Illinois Heat and Chicago Elite.

Personal: LaVonte is the son of Lorenzo James and Toya Dority ... major is communication ... born October 28, 1991.

2013-14 SEASON HIGHS			
Points	31, Mercer (11/29/13)		
Rebounds	5, Mercer (11/29/13)		
Assists	6, twice (M.R. 1/2/14)		
Steals	3, James Madison (11/23/13)		
Blocks	1, Loyola Marymount (12/14/13)		
FG Made	9, Saint Louis (12/7/13)		
3PT Made	5, North Park (11/10/13)		
FT Made	14. Mercer (11/29/13)		



Men's Basketball Game Notes

Contact: AARON LEAVITT Aaron.Leavitt@valpo.edu Office: 219.464.6953 Cell: 219.476.6680 www.valpoathletics.com Valpo Sports Media Relations Athletics-Recreation Center 1009 Union Street Valparaiso IN 46383

#5 Bobby Capobianco

Forward * 6'10" * 235 lbs. * 5th/Senior Loveland, Ohio * Loveland [Indiana]

2013-14: Opened season with nine-point, four-rebound effort in win over Murray State Nov. 8 ... matched career best with a pair of 3-point makes against the Racers ... went 5-of-6 from the floor for 12 points to go with four rebounds Nov. 10 in victory over North Park ... hit a pair of 3-pointers to score six points at Illinois Nov. 13 ... perfect 4-for-4 from the floor for nine points at Evansville Nov. 20 ... set a number of season highs off the bench in the win over UCF Nov. 26 ... scored 14 points on 5-of-6 shooting against the Knights while also



tallying nine rebounds, three blocks and three steals ... the three blocked shots was also a new career best ... picked up first career double-double while playing 38 minutes off the bench in triple-overtime game versus Mercer Nov. 29 ... scored career-high 23 points, 18 of which came after halftime, and pulled down 10 rebounds against the Bears ... set new career highs with eight baskets and seven free throws ... made all three of his field goal attempts in 8-point, 4-assist effort in just 12 minutes against Cincinnati Christian Nov. 30 ... registered 14 points and eight rebounds in Dec. 7 game against Saint Louis ... hit pair of 3-pointers in six-point, five-rebound game versus Southeastern Dec. 21 ... went for seven points and five rebounds next day against UCF ... tallied seven points, including five free throws, and five rebounds in Jan. 2 win over UIC.

Summer of 2013: Traveled with Athletes in Action squad on trip to Jamaica.

2012-13: Played in 30 games in his first season as a Crusader, making one start ... averaged 5.9 points and 4.5 rebounds per game ... connected on 55.1% of his field goal attempts ... scored in double figures on six occasions ... posted double-double in his Valpo debut, scoring 10 points and grabbing a season-high 11 rebounds in win over Chicago State Nov. 23 ... became first Crusader to debut with a double-double since 2005 ... scored 10 points apiece in wins over Missouri State (Dec. 15) and IUPUI (Dec. 20) ... nearly tallied a double-double at Oakland Dec. 17, scoring nine points - including a pair of 3-pointers - and pulling down nine rebounds ... tallied eight points and nine rebounds in Horizon League win over Milwaukee Feb. 1 ... approached a triple-double in league win against UIC Feb. 5, finishing the night with 10 points, nine rebounds and nine assists ... nine assists marked by far a season-high ... became first player in NCAA to post that stat line off the bench in nearly five years ... followed up with 13 points in just 13 minutes at Cleveland State Feb. 9 ... named Horizon League co-Newcomer of the Week Feb. 11 following his previous two games ... totaled 16 points on 7-of-8 shooting to go with seven rebounds in regular season finale at Green Bay Mar. 2 ... earned league's Newcomer of the Week honor to cap regular season.

2011-12: Sat out season in accordance with NCAA transfer regulations ... retains two years of eligibility ... spent summer of 2012 traveling with U.S. Eagles men's basketball team on a tour of East Asia, averaging 17 points and nine rebounds per game.

Indiana: Appeared in 57 games over two seasons with the Hoosiers ... made five starts for IU as a freshman ... totaled 96 points and 112 rebounds over his two years ... set a career high as a freshman with eight points against Northwestern ... pulled down 10 rebounds in win over George Mason ... an All-Big Ten Academic Team selection

Prep: A four-year letterwinner with the Tigers ... earned a top-100 ranking in the Class of 2009 from ESPN.com ... finished prep career as Loveland's all-time leading scorer, rebounder and shot blocker ... named league Player of the Year as a senior ... averaged a double-double in each of his final three seasons ... played in the Ohio North/South All-Star game ... also chosen to participate in the NBA Players

CARE	ER HIGHS (at Valpo)
Points	23, Mercer (11/29/13)
Rebounds	11, Chicago State (11/23/12)
Assists	9, UIC (2/5/13)
Steals	3, twice (M.R. 11/26/13)
Blocks	3, UCF (11/26/13)
FG Made	8, Mercer (11/29/13)
3PT Made	2, four times (M.R. 12/21/13)
FT Made	7, Mercer (11/29/13)

Association camp ... played AAU for prestigious Indiana Elite program, which was the national runner-up in 2008.

Personal: Bobby is the son of Bob and Barbara Capobianco ... graduated with a bachelor's degree in sports media journalism from Valparaiso ... working towards his master's degree in sports media ... born October 22, 1990.

2013-14 SEASON HIGHS			
Points	23, Mercer (11/29/13)		
Rebounds	10, Mercer (11/29/13)		
Assists	4, Cincinnati Christian (11/30/13)		
Steals	3, UCF (11/26/13)		
Blocks	3, UCF (11/26/13)		
FG Made	8, Mercer (11/29/13)		
3PT Made	2, three times (M.R. 12/21/13)		
FT Made	7 Mercer (11/29/13)		



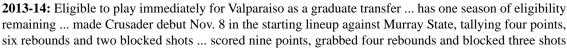


Contact: AARON LEAVITT Aaron.Leavitt@valpo.edu Office: 219.464.6953 Cell: 219.476.6680 www.valpoathletics.com

Valpo Sports Media Relations Athletics-Recreation Center 1009 Union Street Valparaiso IN 46383

#10 Moussa Gueye

Center * 7'0" * 270 lbs. * 5th/Senior Thies, Senegal * SEED Academy [Alabama/Lake Land (III.) College]





in just 15 minutes of action Nov. 10 in win over North Park ... followed with another three-block effort at Illinois Nov. 13, also coming up with a pair of steals ... went for seven points and five rebounds, along with two blocked shots, Nov. 17 at Ohio ... set new Crusader high with four blocked shots and also added six points and four rebounds at Evansville Nov. 20 ... pulled down 11 rebounds in win over James Madison Nov. 23, the first double-figure rebounding effort of his career ... scored eight points in win over UCF Nov. 26 ... posted six points and six rebounds before fouling out Nov. 29 against Mercer ... scored a career-high 10 points in victory against Cincinnati Christian on Nov. 30 ... blocked three shots in win at Ball State Dec. 4 ... tallied six points, tied season high with four blocked shots and set new career best with 13 rebounds versus Saint Louis Dec. 7 ... registered six points, eight rebounds and two blocks in win Dec. 14 over Loyola Marymount ... six of his eight boards against the Lions came on the offensive end.

Alabama: Started 27 of 36 games in his junior season of eligibliity for the Crimson Tide in 2012-13 ... helped Alabama to 23 wins and a spot in the NIT quarterfinals ... averaged 3.9 rebounds and 1.4 blocks per game ... posted 1.9 blocks per game within SEC play, ranking third in the league ... blocked a season-best five shots against Kentucky ... pulled down career-high nine rebounds apiece against Lamar and Oakland ... appeared in 12 games, starting three times, in 2011-12 as a redshirt sophomore after recovering from an offseason injury ... blocked a career-best six shots in his first career start against Tennessee.

Lake Land [Ill.] College: Missed entire 2010-11 season due to injury ... rated as a four-star recruit by Rivals.com and a consensus pick as one of the top junior college centers in the nation ... named conference Freshman of the Year in his first season in 2009-10, averaging 10.3 points, 8.7 rebounds and 3.5 blocks per game.

Personal: Moussa is the son of the late Alioune Gueye and Lissoune Ly Sall ... working towards his master's degree in sports administration.

2013-14 SEASON HIGHS

 Points
 10, Cincinnati Christian (11/30/13)

 Rebounds
 13, Saint Louis (12/7/13)

 Assists
 2, twice (M.R. 12/7/13)

 Steals
 2, four times (M.R. 12/21/13)

 Blocks
 4, twice (M.R. 12/7/13)

 FG Made
 4, North Park (11/10/13)

 3PT Made
 4, twice (M.R. 11/30/13)






Contact: AARON LEAVITT Aaron.Leavitt@valpo.edu Office: 219.464.6953 Cell: 219.476.6680 www.valpoathletics.com

Valpo Sports Media Relations Athletics-Recreation Center 1009 Union Street Valparaiso IN 46383

#11 Clay Yeo

Guard/Forward * 6'4" * 180 lbs. * Freshman Bourbon, Ind. * Triton

2013-14: Debuted for the Crusaders Nov. 8 against Murray State, helping Valpo to win with five points, three rebounds and team-high three assists ... poured in 15 points on 6-of-8 shooting in Nov. 10 win over North Park ... also led Crusaders against the Vikings with five assists while committing just one turnover ... scored three points and grabbed four rebounds Nov. 13 at Illinois ... helped key second-half run to give Crusaders a late lead Nov. 17 at Ohio ... ended night with seven points ... went 4-of-5 from the field, including three 3-



pointers, for 11 points in team-high 30 minutes Nov. 30 in win over Cincinnati Christian ... also dished out five assists without committing a turnover in the win over the Eagles ... tallied nine points and sxi rebounds in Dec. 4 win at Ball State ... earned first career start in Dec. 14 win over Loyola Marymount.

Prep: A four-year letterwinner for the Trojans ... helped Triton to a berth in the Indiana 1A state championship game as a senior, tallying 26 points and six rebounds in the title game ... named an Indiana All-Star as a senior after earning a spot on the state's Junior All-Star team the previous year ... Third Team All-State honoree by the Associated Press as a senior ... also helped Triton to state title game as a sophomore ... a four-time All-Conference honoree ... ended his career as Triton's all-time leading scorer ... also earned letters in golf, tennis, track and field and volleyball ... earned a sectional championship in the high jump ... played AAU basketball for MBA Select.

Personal: Clay is the son of Russ and Jenifer Yeo ... major is sports management ... born October 9, 1994.

2013-14 SEASON HIGHS

Points 15, North Park (11/10/13) Rebounds 6, at Ball St. (12/4/13) Assists 5, twice (M.R. 11/30/13) Steals 2, vs. Southeastern (12/21/13) **Blocks** 1, Cincinnati Christian (11/30/13) FG Made 6, North Park (11/10/13) **3PT Made** 3, Cincinnati Christian (11/30/13) FT Made 3, Murray St. (11/8/13)



Men's Basketball Game Notes

Contact: AARON LEAVITT Aaron.Leavitt@valpo.edu Office: 219.464.6953 Cell: 219.476.6680 www.valpoathletics.com Valpo Sports Media Relations Athletics-Recreation Center 1009 Union Street Valparaiso IN 46383

#14 Vashil Fernandez

Forward * 6'10" * 245 lbs. * Junior Kingston, Jamaica * Princeton Day [Md.] Academy

2013-14: Set new career high with 14 points and also grabbed seven rebounds off the bench in season-opening win over Murray State Nov. 8 ... went 5-of-7 from the floor, including a pair of dunks ... pulled down eight rebounds and matched career high with four blocked shots Nov. 10 in win over North Park ... secured five rebounds Nov. 13 at Illinois ... made four free throws and also grabbed five rebounds in 13 minutes at Ohio Nov. 17 ... picked up first career double-double in Nov. 30 win over Cincinnati Christian ... scored 11



points, including a career-best five free throws, and recorded 12 rebounds in the winning effort ... came up with a pair of huge baskets in second half of come-from-behind win over Loyola Marymount Dec. 14 ... had a dunk to give Valpo a three-point lead with eight minutes to play, and a second-chance hook shot to make it a five-point lead with six minutes to go ... tallied seven points, including three dunks, seven rebounds and three blocked shots in Dec. 21 win over Southeastern ... finished with second career double-double Dec. 29 at East Tennessee State, posting 10 points and a career-best 14 rebounds ... played entire second half against the Bucs, scoring 10 points and grabbing nine rebounds in the final 20 minutes alone ... made first career start Jan. 2 in win over UIC, posting four points, three rebounds and two blocked shots.

Summer of 2013: Traveled with an Athletes in Action team to New Zealand in August ... played for Jamaica in its first-ever appearance at the FIBA Americas Championship in September ... appeared in four games for Jamaica ... picked up a blocked shot in win over Argentina, the world's third-ranked team ... grabbed two rebounds against eventual champions Mexico.

2012-13: Made 27 appearances off the bench in his first year playing for the Crusaders ... scored 30 points and grabbed 38 rebounds on the season ... averaged one blocked shot per 11 minutes of playing time ... opened Crusader career with five points, including a pair of dunks, and three rebounds in win over Georgia Southern Nov. 9 ... blocked season-high four shots in front of a national TV audience against Northern Illinois Nov. 13 ... blocked two shots in win at Kent State Nov. 18 ... grabbed five rebounds at Saint Louis Dec. 2 ... set season high with six rebounds in victory over Purdue Calumet Dec. 22, a mark he would match in just 10 minutes in BracketBusters win over Eastern Kentucky Feb. 23 ... combined to go 5-of-7 from the floor, including three dunks, in wins over Milwaukee Jan. 12 and Feb. 1 ... blocked two shots apiece in back-to-back league games against Milwaukee and UIC in early February ... named to the NABC Honors Court ... member of Horizon League Academic Honor Roll.

Summer of 2012: Made his senior international debut for Jamaica at the 2012 FIBA Men's Central American and Caribbean Basketball Championship (Centrobasket) ... debuted in win over U.S. Virgin Islands, grabbing a rebound in two minutes of action ... played three minutes and pulled down a board in bronze medal win against Panama, Jamaica's top-ever finish at the tournament.

2011-12: Sat out his first season at Valparaiso.

Prep: Concluded high school career at Princeton Day Academy in Maryland ... came on strong later in the season, posting a double-double over the second half of the year while also registering nearly five blocks per game ... helped Princeton Day to National Christian Schools Athletics Association (NCSAA) regional title ... previously played at Calabar H.S. in Jamaica ... averaged nearly a triple-double in points,

rebounds and blocked

CAREER HIGHS Points 14, Murray St. (11/8/13) 14, at East Tennessee St. (12/29/13) Rebounds 1. six times (M.R. 11/26/13) Assists 1, five times (M.R. 1/2/14) Steals **Blocks** 4, twice (M.R. 11/10/13) 5, twice (M.R. 12/29/13) FG Made **3PT Made** FT Made 5, Cincinnati Christian (11/30/13)

shots ... led conference during 2009-2010 season in both rebounds and blocked shots ... one of the founding players of the Jamaica Basketball Academy ... academically, ranked first in class in both 2008-2009 and 2009-2010.

Personal: Vashil is the son of Sophia Green ... major is international business ... born January 16, 1992.

20	13-14 SEASON HIGHS
Points	14, Murray St. (11/8/13)
Rebounds	14, at East Tennessee St. (12/29/13)
Assists	1, twice (M.R. 11/26/13)
Steals	1, three times (M.R. 1/2/14)
Blocks	4, North Park (11/10/13)
FG Made	5, twice (M.R. 12/29/13)
3PT Made	
FT Made	5. Cincinnati Christian (11/30/13)






Contact: AARON LEAVITT Aaron.Leavitt@valpo.edu **Office:** 219.464.6953 **Cell:** 219.476.6680 www.valpoathletics.com

Valpo Sports Media Relations Athletics-Recreation Center 1009 Union Street Valparaiso IN 46383

#15 Lexus Williams

Guard * 5'11" * 155 lbs. * Freshman Chicago, III. * Marist

2013-14: Debuted for the Crusaders, playing 21 minutes off the bench in win over Murray State Nov. 8 ... finished season opener with eight points ... scored six points, led Crusaders with four steals and dished out four assists without a turnover in Nov. 10 win over North Park ... scored five points and grabbed four rebounds Nov. 13 at Illinois ... also did not commit a turnover in 26 minutes of action ... scored eight points in 29 minutes off the bench Nov. 20 at Evansville, also adding four assists ... earned first career start against



James Madison on Nov. 23, responding with 12 points (5-7 FG, 2-3 3PT) and four steals ... scored nine points in first 6:07 en route to a 10-point, four-assist effort in victory over UCF Nov. 26 ... set new career high in scoring in the first half alone Nov. 29 against Mercer, eventually playing 51 minutes in the triple-overtime game and scoring 15 points ... made it four straight games in double figures in win over Cincinnati Christian Nov. 30, scoring 11 points, grabbing career-best eight rebounds and also tallying four assists and three steals ... posted nine points and four rebounds in win at Ball State Dec. 4 ... handed out career-high five assists at East Tennessee State Dec. 29 ... scored 11 points and dished out three assists without a turnover in HL-opening win over UIC Jan. 2 ... scored eight of his points in first two minutes of second half against the Flames to help Crusaders overcome eight-point halftime deficit.

Prep: A four-year letterwinner for the Redhawks ... earned All-Conference honors as a senior ... led Marist to regional final during his final season after helping program capture the regional championship as a junior ... set program record for assists as a senior ... named SouthtownStar Boys Basketball Player of the Week in November of 2012 after averaging better than 26 points per game in leading Marist to the District 218 tournament title ... played AAU basketball for the D-Rose All-Stars for two years after previously playing with Ferrari.

Personal: Lexus is the son of Reggie and Annetta Williams ... major is accounting ... born May 23, 1995.

201	3-14 SEASON HIGHS
Points	15, Mercer (11/29/13)
Rebounds	8, Cincinnati Christian (11/30/13)
Assists	5, at East Tennessee St. (12/29/13)
Steals	4, twice (M.R. 11/23/13)
Blocks	1, twice (M.R. 12/14/13)
FG Made	6, Mercer (11/29/13)
3PT Made	3, Mercer (11/29/13)
FT Made	5, Cincinnati Christian (11/30/13)





Contact: AARON LEAVITT Aaron.Leavitt@valpo.edu Office: 219.464.6953 Cell: 219.476.6680 www.valpoathletics.com Valpo Sports Media Relations Athletics-Recreation Center 1009 Union Street Valparaiso IN 46383

#23 Jubril Adekoya

Forward * 6'7" * 225 lbs. * Freshman Tinley Park, III. * Andrew

2013-14: Debuted Nov. 8 against Murray State, playing two minutes off the bench ... nailed all four of his field goal attempts in 11-point effort in win over North Park Nov. 10 ... scored a basket late in game Nov. 13 at Illinois ... played 14 of the final 15 minutes at Evansville Nov. 20, registering four points, three rebounds and six assists without committing a turnover ... Crusaders outscored the Aces by 16 points when Adekoya was in the game ... earned first career start Nov. 23 against James Madison, scoring eight points and pulling down



four rebounds ... tallied eight points and three rebounds in victory over UCF on Nov. 26 ... scored six points Nov. 29 versus Mercer ... tallied seven points and a career-best eight rebounds Nov. 30 in win over Cincinnati Christian ... posted a new career high with 12 points on 5-of-6 shooting at Ball State Dec. 4 ... also matched career high with a game-high eight rebounds in the win over the Cardinals ... registered seven points and three rebounds against Saint Louis Dec. 7 ... scored seven points and tallied two steals in Dec. 14 win over Loyola Marymount ... went 4-of-5 from the field, including a 3-pointer, for 11 points Dec. 22 at UCF ... registered four points and six rebounds at East Tennessee State Dec. 29 ... tallied eight points and four rebounds in Horizon League opening win Jan. 2 over UIC.

Prep: A four-year letterwinner for the Thunderbolts ... a Third Team All-State honoree as a senior ... two-time All-Area and three-time All-Conference honoree ... finished career as school's all-time leading scorer and rebounder ... also set program records for single-game and single-season rebound totals, as well as mark for most free throws in a game and most field goals in a career ... three-time First Team All-Tournament honoree at Kankakee Holiday Tournament, earning MVP honors in 2012 ... also earned two letters in track and field, setting freshman and sophomore distance records in the discus and shot put ... played AAU basketball for Meanstreets Basketball, along with teammate Nick Davidson ... Meanstreets won a number of tournaments, including adidas Invitational and Nike Best of the Midwest Tournament.

Personal: Jubril is the son of Ade and Sade Adekoya ... major is sports management with a business minor ... born December 30, 1994.

2013-14 SEASON HIGHS

Points 12, at Ball St. (12/4/13) Rebounds 8, twice (M.R. 12/4/13) Assists 6, at Evansville (11/20/13) Steals 2, Loyola Marymount (12/14/13) **Blocks** 1, UIC (1/2/14) FG Made 5, at Ball St. (12/4/13) **3PT Made** 1, twice (M.R. 12/22/13) FT Made 5, Loyola Marymount (12/14/13)





Contact: AARON LEAVITT Aaron.Leavitt@valpo.edu Office: 219.464.6953 Cell: 219.476.6680 www.valpoathletics.com Valpo Sports Media Relations Athletics-Recreation Center 1009 Union Street Valparaiso IN 46383

#25 Alec Peters

Forward * 6'8" * 225 lbs. * Freshman Washington, III. * Washington

2013-14: Debuted Nov. 8 against Murray State with 12 points and eight rebounds ... 12 points was most by a Crusader freshman in their debut since 2008 ... was also first Crusader to start season opener as a freshman since 2008 ... scored nine points and also recorded four rebounds and three assists in win over North Park Nov. 10 ... named Horizon League Freshman of the Week for the season's opening weekend ... scored seven points and grabbed three rebounds while not committing a turnover in 30 minutes of play at Illinois Nov. 13



... posted first career double-double with 16 points and game-high 13 rebounds at Ohio Nov. 17 ... also came up with three steals against the Bobcats ... smashed career high with 30 points Nov. 20 at Evansville, going 10-of-15 from the floor, including 7-of-11 from 3-point range ... first Crusader to connect on at least seven triples since Ryan Broekhoff at Milwaukee on Jan. 12, 2013 ... 30 points was most by a Crusader freshman since Raitis Grafs scored 30 against Belmont on Jan. 10, 2000, and most by any Horizon League freshman since Ray McCallum scored 31 at Eastern Michigan on Dec. 11, 2010 ... posted 15 points in Crusaders' win over James Madison Nov. 23 ... named HL Freshman of the Week for second time following Evansville/JMU games ... led way for Valpo with 16 points, including four 3-pointers, in Nov. 26 victory over UCF ... scored 13 of his 22 points Nov. 29 against Mercer in the three overtime periods ... ended the night 8-of-17 from the floor, coming up one rebound shy of a double-double with nine boards and also adding a career-high five assists ... hit all five of his field goal attempts, including a pair of 3-pointers, for 13 points in just 16 minutes Nov. 30 against Cincinnati Christian ... posted eight points and six rebounds Dec. 7 versus Saint Louis ... scored 30 points for the second time this season in Dec. 14 win over Loyola Marymount ... went 9of-16 from the field, including 4-of-7 from 3-point range, and 8-of-9 from the foul line to finish with 30 points ... also tied for game-high honors with eight rebounds ... became just the fifth Crusader in the last 18 years to have multiple 30-point games in a career, and the first to do so as a freshman ... honored as College Sports Madness HL Player of the Week, as well as HL Freshman of the Week from the league office for the third time ... scored 16 points in just 16 minutes in win over Southeastern Dec. 21, going 6-of-9 from the floor, including 4-of-5 from 3-point range ... narrowly missed double-double Dec. 29 at East Tennessee State, finishing with 13 points and nine rebounds ... scored nine points and grabbed four rebounds in his Horizon League debut Jan. 2 in win over UIC.

Prep: A four-year letterwinner for the Panthers ... finished fifth in Illinois Mr. Basketball voting as a senior ... led Washington to 28 wins and a spot in the regional finals in his final season ... a First Team All-State selection in each of his final two seasons ... also twice earned First Team All-Conference honors ... team led squad to title at State Farm Tournament of Champions as a senior, earning tournament MVP honors ... played AAU basketball for Peoria Irish ... also earned two letters in football.

Personal: Alec is the son of Jeff and Carrie Peters ... major is sports management ... born April 13, 1995.

2013	-14 SEASON HIGHS
Points	30, twice (M.R. 12/14/13)
Rebounds	13, at Ohio (11/17/13)
Assists	5, Mercer (11/29/13)
Steals	3, at Ohio (11/17/13)
Blocks	1, Saint Louis (12/7/13)
FG Made	10, at Evansville (11/20/13)
3PT Made	7, at Evansville (11/20/13)
FT Made	8, Loyola Marymount (12/14/13)



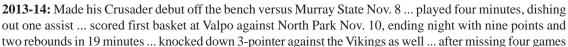


Contact: AARON LEAVITT Aaron.Leavitt@valpo.edu **Office:** 219.464.6953 **Cell:** 219.476.6680 www.valpoathletics.com

Valpo Sports Media Relations Athletics-Recreation Center 1009 Union Street Valparaiso IN 46383

#32 David Chadwick

Forward * 6'9" * 220 lbs. * Senior/Junior Charlotte, N.C. * Hargrave Military Academy [Rice]





due to injury, returned to floor Nov. 30 against Cincinnati Christian ... led Crusaders in scoring against the Eagles, scoring 14 points on 6-of-9 shooting ... scored seven points off the bench and added five rebounds in 13 minutes in win over Southeastern Dec. 21 ... knocked down a 3-pointer the next day against UCF ... started second half at East Tennessee State Dec. 29, playing eight minutes and registering two points, three rebounds, an assist and a steal.

Summer of 2013: Traveled with Athletes in Action squad on tour of Lithuania.

2012-13: Sat out season due to NCAA transfer regulations ... retained two seasons of eligibility.

Rice: Appeared in 52 games over his two years with the Owls.

Prep: Spent post-graduate season playing at Hargrave Military Academy (Chatham, Va.) prior to arriving at Rice ... started for a Wildcats squad which reached the #1 ranking nationally, finished their season 24-1 and was semifinalists at the National Prep Championships ... played his high school basketball at Charlotte Latin School ... earned a spot on the North Carolina Independent School Athletic Association All-State Team as a senior ... also earned First Team All-County honors ... averaged 19 points, 12 rebounds and four blocks per game in his final season with the Hawks ... shot 53 percent from the floor.

Personal: David is the son of David and Marilynn Chadwick ... married his wife, Jessie, in June of 2013 ... major is business management ... born October 29, 1989.

2013-14 SEASON HIGHS

Points 14, Cincinnati Christian (11/30/13) Rebounds 5, vs. Southeastern (12/21/13) Assists 2, Cincinnati Christian (11/30/13) Steals 1, twice (M.R. 12/29/13) **Blocks** 1, twice (M.R. 12/21/13) FG Made 6, Cincinnati Christian (11/30/13) **3PT Made** 1, four times (M.R. 12/22/13) FT Made 1, Cincinnati Christian (11/30/13)



Men's Basketball Game Notes

Contact: AARON LEAVITT Aaron.Leavitt@valpo.edu Office: 219.464.6953 Cell: 219.476.6680 www.valpoathletics.com

Valpo Sports Media Relations Athletics-Recreation Center 1009 Union Street Valparaiso IN 46383

#22 Nick Davidson

Guard * 6'3" * 200 lbs. * Freshman Merrillville, Ind. * Andrean

2013-14: Made his Valpo debut in Nov. 10 win over North Park ... played 15 minutes off the bench in the win over the Vikings, scoring five points and also recording three rebounds and two assists ... first career basket cracked the century mark for the Crusaders in the win ... played final six minutes in win over James Madison Nov. 23 ... saw 16 minutes of action Nov. 30 against Cincinnati Christian in win, recording seven points and five assists ... hit first career 3-pointer and was a perfect 4-of-4 from the foul line ... converted 3-point play late



in win over Ball State Dec. 4 ... registered two rebounds, two assists and two steals in victory over Southeastern Dec. 21 ... knocked down a 3-pointer the next day against UCF.


Prep: A four-year letterwinner for the 59ers ... named Player of the Year by both the NWI Times and the Post-Tribune as a senior ... helped squad capture regional title in 2013 ... First Team All-Area in each of his final two seasons ... named an Indiana Junior All-Star following his junior season ... a four-time First Team All-Conference honoree ... helped Andrean earn sectional championships in each of his four seasons ... played AAU basketball for Meanstreets Basketball, along with teammate Jubril Adekoya ... Meanstreets won a number of tournaments, including adidas Invitational and Nike Best of the Midwest Tournament.

Personal: Nick is the son of Greg Davidson and Kathy Korwek ... major is nursing ... born June 22, 1994.

E. Victor Nickerson

Guard/Forward * 6'7" * 195 lbs. * Junior Atlanta, Ga. * Norcross [Charlotte]

Must sit out the 2013-14 season due to NCAA transfer regulations ... will have two seasons of eligiblity remaining.



Charlotte: Appeared in 30 games for the 49ers as a sophomore in 2012-13 ... made 15 starts ... averaged 5.8 points and 2.6 rebounds per game ... scored a career-high 18 points and grabbed a career-best nine rebounds at St. Bonaventure, one of five double-figure scoring efforts on the season ... played in 30 games as a freshman in 2011-12, averaging nearly 17 minutes per game.

Prep: A four-year letterwinner for the Blue Devils ... led Norcross to Georgia 5A state title as a senior ... an Honorable Mention All-State selection, as well as First Team All-Metro and First Team All-County honors ... led team with 15 points in state title game victory ... also helped squad to state championship as a freshman in 2008, as well as quarterfinal appearances as a sophomore and as a junior ... appeared in ESPN's Top 100 ranking of players in his class; was ranked as 17th-best small forward in the nation.

Personal: E. Victor is the son of Stephanie Nickerson ... major is digital media ... born October 27, 1992.



Men's Basketball Game Notes

Contact: AARON LEAVITT Aaron.Leavitt@valpo.edu

Office: 219.464.6953 **Cell:** 219.476.6680 www.valpoathletics.com

Valpo Sports Media Relations Athletics-Recreation Center 1009 Union Street Valparaiso IN 46383

Exhibition Game #1 Saturday, Oct. 26, 2013 Valparaiso 69, Hillsdale 60

Hillsdale 60													
		Total	3-Ptr			ounds							
## Player		FG-FGA	FG-FGA	FT-FTA	Off I	Def To	t PF	TP	Α	TO	Blk	StI	Min
24 Kyle Cooper	f	8-19	3-7	3-4	5	8 1	3 3	22	0	2	1	2	27
40 Tim Dezelski	f	5-20	2-7	4-5	2	7 !	9 4	16	3	0	0	1	30
04 Derek Schell	q	1-2	0-0	0-0	2	0 :	2 3	2	2	1	0	0	15
12 Anthony Manno	9	1-6	0-5	0-0	0	3 :	3 2	2	5	1	0	0	33
32 Brandon Pritzl	9	1-8	0-3	1-2	1	3 .	4 2	3	2	3	0	- 1	31
10 Tony Nelson	,	1-6	1-2	0-0	2	0	2 2	3	0	0	0	1	14
15 Rhett Smith		2-2	0-0	0-0	0		1 1	4	ō	1	1	1	5
21 Lucas Grose		0-0	0-0	0-0	1		1 2	0	1	0	0	0	7
23 Stedman Lowry		0-0	0-0	0-0	0	0 1	0 0	0	0	0	0	ō	1
25 Michael Furlong		0-0	0-0	0-0	0	0 1	0 0	0	0	0	0	0	1
31 Ian Sheldon		0-0	0-0	0-0	0	0	o o	ō	0	0	0	ō	1
33 Brandon Crane		0-0	0-0	0-0	0	0 1		0	0	0	0	0	1
34 Garrett Jones		2-2	0-0	4-5	0	1 1	1 1	8	0	1	0	0	22
42 Fric Chilcote		0-0	0-0	0-0	0		0 0	0	0	0	0	0	1
45 Nick Archer		0-0	0-0	0-0	0	0		0	0	0	0	0	1
50 Jason Pretzer		0-4	0-1	0-0	1		2 2	0	1	1	0	0	10
Team		0.4	0.1		5		7 ~	-	-			-	10
Totals		21-69	6-25	12-16	19	26 4		60	14	10	2	6	200
FG % 1st Half: 13-33 39.4% 3FG % 1st Half: 3-14 21.4%			-36 22.2 -11 27.3		ne: 2		80.4%						Deadbal
Valparaiso 69		Total	3-Ptr			ounds							
## Player		FG-FGA	FG-FGA	FT-FTA	Off I			TP	Α		Blk	Stl	Min
os CAPOBIANCO, Bobby	f	0-3	0-2	0-0	0		D 2	0	0	2	0	0	8
25 PETERS, Alec	f	5-10	3-4	4-6	1	5 (17	2	0	2	0	24
10 GUEYE, Moussa	c	1-4	0-0	2-4	2		4 2	4	0	2	1	0	18
02 COLEMAN, Jordan	g	2-5	0-2	8-10	1		5 0	12	2	1	1	2	27
04 DORITY, LaVonte	g	5-10	1-4	4-5			3 1	15					
11 YEO, Clay		2-6			0	3 :			1	1	ō	1	29
14 FERNANDEZ, Vashil			0-2	2-2	0	1	1 2	6	3	1	0	2	22
		3-6	0-0	1-2	0	1 2	1 2	6	3	1	0	2	22
15 WILLIAMS, Lexus		3-6 2-6	0-0 1-4	1-2 0-0	0 3 0	1 2 4	1 2 3 4 0	6 7 5	0 2	1 1 2	6	0	22 22 19
15 WILLIAMS, Lexus 22 DAVIDSON, Nick		3-6 2-6 0-0	0-0 1-4 0-0	1-2 0-0 0-0	0 3 0 0	1 2 4 4	1 2 5 3 4 0	6 7 5 0	3 0 2 0	1 1 2 0	0 6 0	0 0	22 22 19 4
15 WILLIAMS, Lexus 22 DAVIDSON, Nick 23 ADEKOYA, Jubril		3-6 2-6 0-0 1-2	0-0 1-4 0-0 0-0	1-2 0-0 0-0 0-0	0 3 0 0	1 2 4 0 8	1 2 5 3 4 0 0 0 8 3	6 7 5 0 2	3 0 2 0	1 1 2 0	0 6 0 0	0 0	22 22 19 4 17
15 WILLIAMS, Lexus 22 DAVIDSON, Nick 23 ADEKOYA, Jubril 32 CHADWICK, David		3-6 2-6 0-0	0-0 1-4 0-0	1-2 0-0 0-0	0 3 0 0 0	1 2 4 0 8 2	1 2 5 3 4 0 0 0 8 3 3 2	6 7 5 0	3 0 2 0	1 1 2 0	0 6 0	0 0	22 22 19 4
15 WILLIAMS, Lexus 22 DAVIDSON, Nick 23 ADEKOYA, Jubril 32 CHADWICK, David Team		3-6 2-6 0-0 1-2 0-0	0-0 1-4 0-0 0-0 0-0	1-2 0-0 0-0 0-0 1-2	0 3 0 0 0 1 2	1 2 4 0 8 2 1	1 2 5 3 4 0 0 0 8 3 3 2	6 7 5 0 2	3 0 2 0 0 2	1 1 2 0 0	0 6 0 0 1	0 0 0	22 22 19 4 17 10
15 WILLIAMS, Lexus 22 DAVIDSON, Nick 23 ADEKOYA, Jubril 32 CHADWICK, David Team Totals FG % 1st Half: 7-24 29.2%	2no	3-6 2-6 0-0 1-2 0-0 21-52	0-0 1-4 0-0 0-0 0-0 5-18	1-2 0-0 0-0 0-0 1-2 22-31 0% Gan	0 3 0 0 0 1 2 10	1 2 4 0 8 2 1 32 4	1 2 5 3 4 0 0 0 8 3 3 2 3 2 19 40.4% 27.8%	6 7 5 0 2	3 0 2 0	1 1 2 0	0 6 0 0	0 0 0	22 22 19 4 17 10
15 WILLIAMS, Lexus 22 DAVIDSON, Nick 22 DAVIDSON, Nick 23 ADEKOYA, Jubril 27 CHADWICK, David Team 70tals 70tals	2nd 2nd y Dar Valpa	3-6 2-6 0-0 1-2 0-0 21-52 d half: 14 d half: 3 d half: 9- w, Mike O raiso-Non	0-0 1-4 0-0 0-0 0-0 5-18 1-28 50.6 1-9 33.3 12 75.6 'Neill e.	1-2 0-0 0-0 0-0 1-2 22-31 0% Gan	0 3 0 0 0 1 2 10	1 2 4 0 8 2 1 32 4 1-52 4	1 2 5 3 4 0 0 0 8 3 2 2 3 2 19 40.4% 27.8% 71.0%	6 7 5 0 2 1	3 0 2 0 0 0 2	1 1 2 0 0 0	0 6 0 0 1 0 0 11	2 0 0 0 0 0 0 0 R	22 22 19 4 17 10 200 Deadbal
WILLIAMS, Lexus 22 DAVIDSON, Nick 22 DAVIDSON, Nick 23 ADEKOYA, Jubril CHADWICK, David Team Totals 76 % ist Haif: 7-24 29.2% 76 % ist Haif: 13-19 68.4% 76 % ist Haif: 13-19 68.4% 76 % ist Haif: 13-19 68.4% 76 % ist Haif: 13-19 76 % 76 % ist Haif: 13-19 76 %	2no 2no y Da Valpa	3-6 2-6 0-0 1-2 0-0 21-52 I half: 14 I half: 3 I half: 9- w, Mike O raiso-Non	0-0 1-4 0-0 0-0 0-0 5-18 1-28 50.6 1-9 33.3 1-12 75.6 'Neill e.	1-2 0-0 0-0 0-0 1-2 22-31 0% Gan	0 3 0 0 0 1 2 10 ne: 2	1 2 4 0 1 8 2 1 32 4 1-52 4 5-18 2-31	1 2 5 3 4 0 0 0 8 3 2 3 2 19 10.4% 27.8% 71.0%	6 7 5 0 2 1 69	3 0 2 0 0 0 2	1 1 2 0 0 0 0	0 6 0 0 0 1 0 0 11 11	2 0 0 0 0 0 0 0 0 0 0 0 0 0 0 0 0 0 0 0	22 22 19 4 17 10 200 200 Deadbal sebound 4
15 WILLIAMS, Lexus 22 DAVIDSON, Nick 23 ADEKOYA, Jubril 24 CHADWICK, David Team Totals FG % 1st Half: 7-24 29.2% 376 % 1st Half: 2-9 22.2% FT % 1st Half: 13-19 68.4% Officials: William Jacobson, Bobl Technical fouls: Hillidale-None. Witendance: 2342 krhibition Game Score by periods	2nd 2nd y Dar Valpa 1st 34	3-6 2-6 0-0 1-2 0-0 21-52 I half: 14 I half: 3 I half: 9- w, Mike O raiso-Non	0-0 1-4 0-0 0-0 0-0 0-0 5-18 1-28 50.0 1-9 33.3 1-12 75.0 ('Neill e.	1-2 0-0 0-0 0-0 1-2 22-31 0% Gan	0 3 0 0 0 1 2 10 ne: 2	1 2 4 6 6 6 6 6 6 6 6 6 6 6 6 6 6 6 6 6 6	1 2 5 3 4 0 0 0 8 3 3 2 19 40.4% 27.8% 71.0%	69 00 07 1 69	3 0 2 0 0 0 2 12	1 1 2 0 0 0 0	0 6 0 0 0 1 1 0 0 1 1 1 1 1 1 1 1 1 1 1	2 0 0 0 0 0 0 0 0 0 0 0 0 0 R	22 22 19 4 17 10 200 200 200 4
WILLIAMS, Lexus 22 DAVIDSON, Nick 22 DAVIDSON, Nick 23 ADEKOYA, Jubril CHADWICK, David Team Totals 76 % ist Haif: 7-24 29.2% 76 % ist Haif: 13-19 68.4% 76 % ist Haif: 13-19 68.4% 76 % ist Haif: 13-19 68.4% 76 % ist Haif: 13-19 76 % 76 % ist Haif: 13-19 76 %	2no 2no y Da Valpa	3-6 2-6 0-0 1-2 0-0 21-52 d half: 14 d half: 3 d half: 9- w, Mike O raiso-Non	0-0 1-4 0-0 0-0 0-0 5-18 1-28 50.6 1-9 33.3 1-12 75.6 'Neill e.	1-2 0-0 0-0 0-0 1-2 22-31 0% Gan	0 3 0 0 0 1 2 10 ne: 2	1 2 4 0 1 8 2 1 32 4 1-52 4 5-18 2-31	1 2 5 3 4 0 0 0 8 3 2 3 2 19 10.4% 27.8% 71.0%	6 7 5 0 2 1 69	3 0 2 0 0 0 2 12	1 1 2 0 0 0 0	0 6 0 0 0 1 1 0 0 1 1 1 1 1 1 1 1 1 1 1	2 0 0 0 0 0 0 0 0 0 0 0 0 0 0 0 0 0 0 0	22 22 19 4 17 10 200 200 Deadbal sebound 4

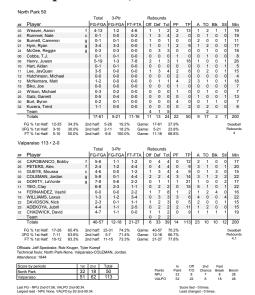
Exhibition Game #2 Saturday, Nov. 2, 2013 Valparaiso 90, Robert Morris 82

##	Player		Total	3-Ptr			ooun								
			EC-ECA	EG-EGA	FT-FTA	Off	Dof	Tot	PF	TP	١.	TO	Blk	CH	Mir
	Bell, Cortney	f	5-10	0-0	2-2	1	4	5	5	12	0	1	2	0	2
24	McKinney, Kashaune	f	13-21	7-14	5-5	1	2	3	2	38		3	0	2	3
32	Montgomery, Sean	f	4-18	2-9	1-2	2	3	5	4	11	1	1	2	1	3
	Travis, Greg	q	3-7	1-4	1-2	1	1	2	1	8	9	0	0	1	3
10	Nash, Demarko	a	1-6	0-0	5-6	1	0	1	3	7	4	2	0	2	3
04	Hester, Jordan	9	0-3	0-0	0-0	2	2	4	1	0	2	1	0	1	1
44	Williams, Maurice		3-11	0-3	0-0	4	6	10	2	6	0	0	0	1	2
	Team		J 11	0.5		3	5	8	-	Ŭ	Ŭ			Ť	-
	Totals		29-76	10-30	14-17	15	23	38	18	82	16	8	4	8	20
3FG FT	i % 1st Half: 13-41 31.7% i % 1st Half: 4-13 30.8% i % 1st Half: 3-4 75.0% Iparaiso 90	2nd	i half: 16 i half: 6 i half: 11	-17 35.3	3% Gan	ne: 2 ne: 1 ne: 1	0-30	33							ebor 2,
	• • • • • • • • • • • • • • • • • • • •		Total	3-Ptr		Rel	noun	ds							
	Player		FG-FGA	FG-FGA	FT-FTA	Off	Def	Tot	PF	TP	A	TΩ	Blk	SH	М
05	CAPOBIANCO, Bobby	f	1-3	0-0	1-2	0	1	1	1	3	1	1	0	1	1
25	PETERS, Alec	f	3-5	1-3	0-3	0	4	4	1	7	0	1	2	1	2
10	GUEYE, Moussa	c	5-7	0-0	2-2	5	1	6	1	12	1	4	2	0	1
02	COLEMAN, Jordan	q	3-7	2-4	2-2	1	10	11	2	10	4	3	0	0	2
04	DORITY, LaVonte	a	6-13	4-7	2-4	1	2	3	0	18	4	0	0	0	2
11	YEO, Clav	_	7-10	2-4	0-0	0	1	1	2	16	2	0	0	0	2
14	FERNANDEZ, Vashil		2-5	0-0	0-2	2	5	7	2	4	1	2	3	1	1
15	WILLIAMS, Lexus		6-7	2-2	0-0	0	3	3	3	14	2	2	0	0	1
22	DAVIDSON, Nick		0-0	0-0	0-0	0	0	0	0	0	1	0	0	0	
23	ADEKOYA, Jubril		0-4	0-2	1-2	0	2	2	1	1	2	0	0	0	1
32	CHADWICK, David		2-5	1-1	0-0	2	3	5	0	5	1	0	2	0	1
	Team					2	0	2							
	Totals		35-66	12-23	8-17	13	32	45	13	90	19	13	9	3	20
3FG FT Offic	% 1st Half: 17-34 50.0% % 1st Half: 6-11 54.5% % 1st Half: 1-4 25.0% ials: Mike Brya, Scott West,	2nd 2nd Steve		-12 50.0 -13 53.8	9% Gan	ne: 3 ne: 1 ne: 1	2-23	52	.0% .2% !.1%						ebor 4,
Atte Exhi	nical fouls: Robert Morris-N ndance: 2777 bition game	one. \		-None.					In	0	ff	2nd	F	est	
	ert Morris	33		32			Poin		Paint	T/			e Br		Beni
	paraiso	41	49 9	90			RMU		26 40	1		15		9	40

Game #1 Friday, Nov. 8, 2013 Valparaiso 77, Murray State 74

			Total	3-Ptr			boun								
au B	Player		FG-FGA	FG-FGA	FT-FTA	Off	Def	Tot	PF	TP	Α	TO	Blk	Stl	Mir
02 F		f	2-2	0-0	0-0	1	0	- 1	5	4	0	1	- 1	- 1	12
		f	3-8	0-0	5-6	2	5	7	4	11	2	1	0	3	29
		g	6-24	4-10	5-8	1	4	5	4	21	4	2	2	- 1	36
		g	3-7	1-4	5-7	0	2	2	5	12	3	0	0	- 1	32
		g	1-9	0-4	7-8	2	6	8	3	9	0	1	0	2	37
	FORD, C.J.		0-0	0-0	0-0	0	- 1	- 1	0	0	0	1	0	0	10
	RAMBO, Tyler		4-5	0-0	4-5	2	1	3	1	12	1	2	2	2	23
	GILMORE, Terron		1-2	0-0	0-0	-1	0	1	4	2	0	0	1	0	14
	HENDERSON, Zay		1-2	0-0	1-5	0	0	0	3	3	0	2	0	0	7
	Team					4	3	7		-					
1	Totals		21-59	5-18	27-39	13	22	35	29	74	10	10	6	10	200
F	3 % 1st Half: 3-9 33.3% T % 1st Half: 10-16 62.5% araiso 77		d half: 2 d half: 17	99 22.1 9-23 73.5 3-Ptr		ne:		61	7.8% 9.2%						7,1
au F	Player				FT-FTA			as Tot	PF	TP	Α	то	Blk	Stl	Mir
05 (CAPOBIANCO, Bobby	f	2-4	2-3	3-4	0	4	4	3	9	1	2	0	- 1	16
	PETERS, Alec	f	5-11	0-2	2-3	1	7	8	4	12	1	1	0	1	30
10 (GUEYE, Moussa	С	1-2	0-0	2-2	2	4	6	4	4	0	4	2	0	13
		g	4-7	0-2	8-8	1	7	8	3	16	1	0	- 1	1	31
02 (04 [COLEMAN, Jordan DORITY, LaVonte	g g	3-13	1-4	2-6	1	- 1	2	4	9	- 1	5	0	1	32
02 (04 [COLEMAN, Jordan						1 2	2	4					1	32
02 (04 E 11 Y	COLEMAN, Jordan DORITY, LaVonte YEO, Clay FERNANDEZ, Vashil		3-13 1-5 5-7	1-4 0-1 0-0	2-6 3-4 4-6	1 4	1 2 3	2 3 7	3	9 5 14	1 3 0	5 1	0	1 1 0	32 27 24
02 0 04 E 11 1 14 F 15 V	COLEMAN, Jordan DORITY, LaVonte YEO, Clay FERNANDEZ, Vashil WILLIAMS, Lexus		3-13 1-5 5-7 3-5	1-4 0-1 0-0 0-1	2-6 3-4 4-6 2-3	1 1 4 1	1 2 3 0	2 3 7 1	4 3 3 0	9 5 14 8	1 3 0 1	5 1 1	0 0 0	1 0 1	21 24 2
02 0 04 E 11 Y 14 F 15 V 23 A	COLEMAN, Jordan DORITY, LaVonte YEO, Clay FERNANDEZ, Vashil WILLIAMS, Lexus ADEKOYA, Jubril		3-13 1-5 5-7 3-5 0-1	1-4 0-1 0-0 0-1 0-0	2-6 3-4 4-6 2-3 0-0	1 1 4 1 0	1 2 3 0 0	2 7 1 0	4 3 3 0 0	9 5 14 8 0	1 3 0 1 0	5 1 1 1	0 0 0	1 0 1 0	21
02 (0 04 E 11) 14 E 15 \ 23 A 32 (COLEMAN, Jordan DORITY, LaVonte YEO, Clay FERNANDEZ, Vashil WILLIAMS, Lexus ADEKOYA, Jubril CHADWICK, David		3-13 1-5 5-7 3-5	1-4 0-1 0-0 0-1	2-6 3-4 4-6 2-3	1 1 4 1 0 0	1 2 3 0 0	2 3 7 1 0	4 3 3 0	9 5 14 8	1 3 0 1	5 1 1	0 0 0	1 0 1	32 27 24 21
02 (04 E 11) 14 E 15 \ 23 \ / 32 (0	COLEMAN, Jordan DORITY, LaVonte YEO, Clay FERNANDEZ, Vashil WILLIAMS, Lexus ADEKOYA, Jubril CHADWICK, David Feam		3-13 1-5 5-7 3-5 0-1 0-0	1-4 0-1 0-0 0-1 0-0 0-0	2-6 3-4 4-6 2-3 0-0 0-2	1 1 4 1 0 0 3	1 2 3 0 0 0 2	2 3 7 1 0 0 5	4 3 3 0 0	9 5 14 8 0	1 3 0 1 0	5 1 1 1 1 0	0 0 0 0 0	1 0 1 0 0	32 27 24 21 2
02 (04 E 11) 14 F 15 \ 23 A 32 (COLEMAN, Jordan DORITY, LaVonte YEO, Clay FERNANDEZ, Vashil WILLIAMS, Lexus ADEKOYA, Jubril CHADWICK, David		3-13 1-5 5-7 3-5 0-1	1-4 0-1 0-0 0-1 0-0	2-6 3-4 4-6 2-3 0-0	1 1 4 1 0 0	1 2 3 0 0	2 3 7 1 0	4 3 3 0 0	9 5 14 8 0	1 3 0 1 0	5 1 1 1	0 0 0	1 0 1 0	30 21 24 2:
02 (04 E 11) 14 F 15) 23 / 32 (7) 17 F 16 3 F 16	COLEMAN, Jordan OORITY, LaVonte YEO, Clay FERNANDEZ, Vashii WILLIAMS, Lexus ADEKOYA, Jubril CHADWICK, David Team Totals % 1st Half: 12-27 44.4% % 1st Half: 2-5 40.0%	9 2r 2r	3-13 1-5 5-7 3-5 0-1 0-0 24-55 od half: 12 d half: 12	1-4 0-1 0-0 0-1 0-0 0-0 3-13	2-6 3-4 4-6 2-3 0-0 0-2 26-38 9% Gan 5% Gan	1 1 4 1 0 0 3 14	1 2 3 0 0 0 2 30 24-55 3-13	2 3 7 1 0 0 5 44	4 3 3 0 0 0 0 24 3.6% 3.1%	9 5 14 8 0	1 3 0 1 0	5 1 1 1 1 0	0 0 0 0 0	1 1 0 1 0 0	Deadb
02 (04 E 11) 14 F 15) 23 / 32 (7) 17 F 16 3 F 16	COLEMAN, Jordan DORITY, LaVonte YEO, Clay FERNANDEZ, Vashil WILLIAMS, Lexus ADEKOYA, Jubril CHADWICK, David Feam Totals 3 % 1st Half: 12-27 44.4%	9 2r 2r	3-13 1-5 5-7 3-5 0-1 0-0 24-55	1-4 0-1 0-0 0-1 0-0 0-0 3-13	2-6 3-4 4-6 2-3 0-0 0-2 26-38 9% Gan 5% Gan	1 1 4 1 0 0 3 14	1 2 3 0 0 0 2 30 24-55 3-13	2 3 7 1 0 0 5 44	4 3 3 0 0 0 24	9 5 14 8 0	1 3 0 1 0	5 1 1 1 1 0	0 0 0 0 0	1 1 0 1 0 0	200 Deadb
02 (0 04 [1 11] 14 [6 15] 23 / 32 (1 37 [7] 6 7] Official Techni	COLEMAN, Jordan OORITY, LaVonte YEO, Clay FERNANDEZ, Vashii WILLIAMS, Lexus ADEKOYA, Jubril CHADWICK, David Team Totals % 1st Half: 12-27 44.4% % 1st Half: 2-5 40.0%	g 2r 2r 2r	3-13 1-5 5-7 3-5 0-1 0-0 24-55 ad half: 12 d half: 14 n St. Clair	1-4 0-1 0-0 0-1 0-0 0-0 0-0 3-13 3-28 42.9 8 12.8 1-20 70.0	2-6 3-4 4-6 2-3 0-0 0-2 26-38 9% Gan 5% Gan	1 1 4 1 0 0 3 14	1 2 3 0 0 0 2 30 24-55 3-13	2 3 7 1 0 0 5 44	4 3 3 0 0 0 0 24 3.6% 3.1%	9 5 14 8 0	1 3 0 1 0	5 1 1 1 1 0	0 0 0 0 0	1 1 0 1 0 0	32 27 24 21 2 2 200 Deadb
02 (04 E 11) 14 E 15 \ 15 \ 17 \ 32 (11) 15 \ 17 \ 18 \ 18 \ 18 \ 18 \ 18 \ 18 \ 18	COLEMAN, Jordan DORITY, LaVonte YEO, Clay FERNANDEZ, Vashil WILLIAMS, Lexus DOROVA, Jubril CHADWICK, David fearn TOtalis 3% fist Hait: 25 40,0% 5% fist Hait: 25 60,0% 1% fist Hait: 12-16 68,7% Lical floats Murray State-None, Val	g 2r 2r 2r loh par	3-13 1-5 5-7 3-5 0-1 0-0 24-55 od half: 12 d half: 14 d half: 14 n St. Clair aiso-None	1-4 0-1 0-0 0-1 0-0 0-0 3-13 3-28 42.5 3-20 70.0	2-6 3-4 4-6 2-3 0-0 0-2 26-38 9% Gan 5% Gan	1 1 4 1 0 0 3 14	1 2 3 0 0 0 2 30 24-55 3-13 26-38	2 3 7 1 0 0 5 44 4: 2: 6:	4 3 3 0 0 0 0 24 3.6% 3.1% 8.4%	9 5 14 8 0 0	1 3 0 1 0 1 1	5 1 1 1 1 1 0	0 0 0 0 0 0 0	1 1 0 1 0 0	32 27 24 21 200 Deadb Reboun 6
02 (04 E 11) 14 E 15 \ 15 \ 17 \ 32 (11) 15 \ 17 \ 18 \ 18 \ 18 \ 18 \ 18 \ 18 \ 18	COLEMAN, Jordan DORITY, LaVonte YEO, Ciay FERNANDEZ, Vashil WILLIAMS, Lexus WILLIAMS, Lexus DALEKOYA, Jubril OHADWIGK, David Team Totals 3,5 stathwir. 2,5 40,75 3,5 stathwir. 2,5 40,75 sis. sisher. 2,5 40,75 sis. Jeffey Smith, Tim Fizgerald, J. Experiods 1 by periods 1 yestels 31	2r 2r 2r loh par	3-13 1-5 5-7 3-5 0-1 0-0 24-55 od half: 12 d half: 14 d half: 14 n St. Clair raiso-None	1-4 0-1 0-0 0-1 0-0 0-0 3-13 3-28 42.9 -8 12.8 -20 70.0	2-6 3-4 4-6 2-3 0-0 0-2 26-38 9% Gan 5% Gan	1 1 4 1 0 0 3 14	1 2 3 0 0 0 2 30 24-55 3-13	2 3 7 1 0 0 5 44 4 2 6	4 3 3 0 0 0 0 24 3.6% 3.1% 8.4%	9 5 14 8 0 0	1 3 0 1 0 1 1	5 1 1 1 1 1 0 16	0 0 0 0 0 0 0	1 1 0 1 0 0 6	32 27 24 21 2 2 200 Deadb

Game #2 Sunday, Nov. 10, 2013 Valparaiso 113, North Park 50



Game #3 Wednesday, Nov. 13, 2013 Illinois 64, Valparaiso 52

Valparaiso 52 • 2-1

Last FG - VALPO 2nd-00:11, ILL 2nd-00:49. Largest lead - VALPO None, ILL by 14 2nd-00:37.

		lotai	3-Ptr		Ket	poun	as							
## Player		FG-FGA	FG-FGA	FT-FTA	Off	Def	Tot	PF	TP	Α	TO	Blk	Stl	Min
05 CAPOBIANCO, Bobby	f	2-5	2-2	0-0	2	1	3	4	6	1	5	0	0	22
25 PETERS, Alec	f	3-9	0-1	1-3	1	2	3	3	7	1	0	0	1	30
10 GUEYE, Moussa	С	0-1	0-0	0-0	1	1	2	3	0	0	3	3	2	19
02 COLEMAN, Jordan	g	4-11	2-6	5-9	2	6	8	2	15	2	3	1	0	33
04 DORITY, LaVonte	g	4-12	2-5	2-4	0	2	2	1	12	2	1	0	0	26
11 YEO, Clay		1-4	0-2	1-2	1	3	4	1	3	0	0	0	0	18
14 FERNANDEZ, Vashil		1-2	0-0	0-0	0	5	5	3	2	0	0	1	1	20
15 WILLIAMS, Lexus		1-7	1-2	2-2	1	3	4	3	5	1	0	0	0	26
22 DAVIDSON, Nick		0-0	0-0	0-0	0	0	0	0	0	0	0	0	0	1
23 ADEKOYA, Jubril		1-1	0-0	0-0	0	0	0	0	2	0	0	0	0	1
32 CHADWICK, David		0-0	0-0	0-0	0	0	0	0	0	0	0	0	0	4
Team					1	4	5							
Totals		17-52	7-18	11-20	9	27	36	20	52	7	12	5	4	200
FG % 1st Half: 7-21 33.3% 3FG % 1st Half: 3-7 42.9%		half: 10	-31 32.3 -11 36.4		ne: 1		32 38							Deadball ebounds
FT % 1st Half: 8-13 61.5%			-7 42.9		ne: 1									4,1
Illinois 64 • 3-0														
		Total	3-Ptr			boun								
## Player			FG-FGA						TP				Stl	
33 Ekey, Jon	f	2-7	2-4	0-0	8	7	15	4	6	0	0	1	0	27
2 Egwu, Nnanna	С	4-11	0-0	2-2	0	3	3	5	10	0	0	3	0	24
2 Bertrand, Joseph	g	4-10	2-3	4-6	2	4	6	3	14	1	3	0	0	35
13 Abrams, Tracy	g	4-16	0-4	4-6	0	5	5	0	12	4	3	2	2	33
24 Rice, Rayvonte	g	7-14	1-4	3-3	3	5	8	2	18	3	0	0	0	32
01 Tate, Jaylon		0-3	0-1	0-0	0	1	1	2	0	1	1	0	1	14
10 LaTulip, Mike		0-0	0-0	0-2	0	0	0	0	0	0	0	0	0	2
21 Hill, Malcolm		0-2	0-1	4-4	0	1	1	1	4	0	0	1	0	14
22 Morgan, Maverick		0-0	0-0	0-0	1	1	2	0	0	0	1	1	0	13
25 Nunn, Kendrick		0-1	0-1	0-0	0	1	1	0	0	0	0	0	0	2
31 Colbert, Austin		0-2	0-0	0-0	0	0	0	0	0	0	0	0	0	4
Team					4	3	7							
Totals		21-66	5-18	17-23	18	31	49	17	64	9	8	8	3	200
FG % 1st Half: 10-33 30.3%	2nd	half: 11	-33 33.3	8% Gar	ne: 2	21-66	31	8%						Deadball
3FG % 1st Half: 4-10 40.0%	2nd	half: 1	-8 12.5	5% Gar	ne:	5-18	27	.8%						ebounds
FT % 1st Half: 9-12 75.0%	2nd	half: 8	11 72.7	7% Gar	ne: 1	17-23	73	.9%						5
Officials: Mike Sanzere, Pat Drisci	all B	all Eck												
Omciais: Mike Sanzere, Pat Drisci Fechnical fouls: Valparaiso-TEAM.														
Attendance: 13504														
	_													
Score by periods	lst	2nd Te	otal			Delet	_	In	Of		2nd		st	n

Game #4 Sunday, Nov. 17, 2013 Ohio 76, Valparaiso 72

			Total	3-Ptr			boun	ds							
ŧ	Player		FG-FGA	FG-FGA	FT-FTA	Off	Def	Tot	PF	TP	Α	то	Blk	Stl	Min
5	CAPOBIANCO, Bobby	f	2-6	1-2	0-0	1	3	4	2	5	1	1	0	0	17
5	PETERS, Alec	f	6-14	2-5	2-4	4	9	13	3	16	1	6	0	3	33
)	GUEYE, Moussa	С	2-3	0-0	3-3	3	2	5	4	7	1	2	2	1	22
2	COLEMAN, Jordan	g	1-5	0-3	9-10	1	6	7	4	11	1	3	1	1	34
	DORITY, LaVonte	g	6-13	2-6	6-7	1	1	2	4	20	3	2	0	0	31
	YEO, Clay		3-5	1-2	0-0	-1	1	2	3	7	0	- 1	0	0	23
	FERNANDEZ, Vashil		0-2	0-0	4-4	2	3	5	2	4	0	- 1	0	0	13
5	WILLIAMS, Lexus		0-5	0-3	2-4	0	1	- 1	2	2	-1	2	1	0	21
3	ADEKOYA, Jubril		0-1	0-0	0-0	0	0	0	0	0	0	0	0	0	4
2	CHADWICK, David		0-0	0-0	0-0	0	0	0	0	0	0	0	0	0	2
	Team					3	1	4				_1			
	Totals		20-54	6-21	26-32	16	27	43	24	72	8	19	4	5	200
	io 76 • 1-1		Total	3-Ptr			boun								
	Player		FG-FGA	FG-FGA		Off	Def	Tot		TP	A	то		Sti	
	Player NDOUR, Maurice	f	FG-FGA 9-13	FG-FGA 1-1	4-7	Off 1	Def 5	Tot 6	4	23	1	2	5	4	29
5	Player NDOUR, Maurice SMITH, Jon	f	FG-FGA 9-13 3-5	FG-FGA 1-1 0-0	4-7 1-3	Off 1 4	Def 5 3	Tot 6 7	4	23 7	1 0	2	5 4	4 2	29
5	Player NDOUR, Maurice SMITH, Jon KELLOGG, Nick	f g	9-13 3-5 5-11	FG-FGA 1-1 0-0 4-9	4-7 1-3 2-2	Off 1 4 1	Def 5 3 3	Tot 6 7 4	4 3 3	23 7 16	0 3	0	5 4 0	4 2 0	29 29 27
\$ 1 3	Player NDOUR, Maurice SMITH, Jon KELLOGG, Nick JOHNSON, Ricardo	f g g	9-13 3-5 5-11 2-5	FG-FGA 1-1 0-0 4-9 0-0	4-7 1-3 2-2 7-13	Off 1 4 1 2	5 3 3 4	Tot 6 7 4 6	4 3 3	23 7 16 11	1 0 3 2	2 0 1 2	5 4 0	4 2 0 1	29 29 27 28
# 5 1 5	Player NDOUR, Maurice SMITH, Jon KELLOGG, Nick JOHNSON, Ricardo TAYLOR, Stevie	f g	9-13 3-5 5-11 2-5 2-8	FG-FGA 1-1 0-0 4-9 0-0 0-4	4-7 1-3 2-2 7-13 0-0	Off 1 4 1 2 0	Def 5 3 3 4 1	Tot 6 7 4 6	4 3 3 1 2	23 7 16 11 4	1 0 3 2 4	2 0 1 2 2	5 4 0 1	4 2 0 1 2	29 29 27 28 29
# 5 1 5 2	Player NDOUR, Maurice SMITH, Jon KELLOGG, Nick JOHNSON, Ricardo TAYLOR, Stevie SETTY, Treg	f g g	FG-FGA 9-13 3-5 5-11 2-5 2-8 0-3	FG-FGA 1-1 0-0 4-9 0-0 0-4 0-2	4-7 1-3 2-2 7-13 0-0 0-0	Off 1 4 1 2 0	Def 5 3 3 4 1 0	Tot 6 7 4 6 1	4 3 3 1 2 3	23 7 16 11 4 0	1 0 3 2 4 1	2 0 1 2 2	5 4 0 1 0	4 2 0 1 2	29 29 27 28 29
5 1 5 0 0 0 0 0 0 0 0 0 0 0 0 0 0 0 0 0	Player NDOUR, Maurice SMITH, Jon KELLOGG, Nick JOHNSON, Ricardo TAYLOR, Stevie SETTY, Treg WILLIS, JAVAREZ	f g g	FG-FGA 9-13 3-5 5-11 2-5 2-8 0-3 0-2	FG-FGA 1-1 0-0 4-9 0-0 0-4 0-2 0-2	4-7 1-3 2-2 7-13 0-0 0-0 0-0	Off 1 4 1 2 0 0	Def 5 3 3 4 1 0	Tot 6 7 4 6 1 0	4 3 3 1 2 3 0	23 7 16 11 4 0	1 0 3 2 4 1	2 0 1 2 2 0 1	5 4 0 1 0 0	4 2 0 1 2 0	29 27 28 28 29 11
# 5 1 5 0 2 0	Player NDOUR, Maurice SMITH, Jon KELLOGG, Nick JOHNSON, Ricardo TAYLOR, Stevie SETTY, Treg WILLIS, JAVAREZ HALL, T.J.	f g g	FG-FGA 9-13 3-5 5-11 2-5 2-8 0-3 0-2 3-6	FG-FGA 1-1 0-0 4-9 0-0 0-4 0-2 0-2 1-2	4-7 1-3 2-2 7-13 0-0 0-0 0-0 4-5	Off 1 4 1 2 0 0 0	Def 5 3 4 1 0 1	Tot 6 7 4 6 1 0 1 2	4 3 3 1 2 3 0 4	23 7 16 11 4 0 0	1 0 3 2 4 1 1 0	2 0 1 2 2 0 1 0	5 4 0 1 0 0 0	4 2 0 1 2 0 0 1	29 29 27 28 29 11 11
# 5 1 5 5 5 5 5 5 5 5 5 5 5 5 5 5 5 5 5	Player NDOUR, Maurice SMITH, Jon KELLOGG, Nick JOHNSON, Ricardo TAYLOR, Stevie SETTY, Treg WILLIS, JAVAREZ HALL, T.J. WILKINS, Travis	f g g	FG-FGA 9-13 3-5 5-11 2-5 2-8 0-3 0-2	FG-FGA 1-1 0-0 4-9 0-0 0-4 0-2 0-2	4-7 1-3 2-2 7-13 0-0 0-0 0-0	Off 1 4 1 2 0 0	Def 5 3 3 4 1 0	Tot 6 7 4 6 1 0	4 3 3 1 2 3 0	23 7 16 11 4 0	1 0 3 2 4 1	2 0 1 2 2 0 1	5 4 0 1 0 0	4 2 0 1 2 0	29 29 27 28 29 11 11 19
# 5 1 5 5 5 5 5 5 5 5 5 5 5 5 5 5 5 5 5	Player NDOUR, Maurice SMITH, Jon KELLOGG, Nick JOHNSON, Ricardo TAYLOR, Stevie SETTY, Treg WILLIS, JAVAREZ HALL, T.J.	f g g	FG-FGA 9-13 3-5 5-11 2-5 2-8 0-3 0-2 3-6 0-3	FG-FGA 1-1 0-0 4-9 0-0 0-4 0-2 0-2 1-2 0-2	4-7 1-3 2-2 7-13 0-0 0-0 0-0 4-5 2-2	Off 1 4 1 2 0 0 0 1	Def 5 3 4 1 0 1 1	Tot 6 7 4 6 1 0 1 2	4 3 3 1 2 3 0 4 0	23 7 16 11 4 0 0 11 2	1 0 3 2 4 1 1 0 0	2 0 1 2 2 0 1 0	5 4 0 1 0 0 0 0	4 2 0 1 2 0 0 1 2	Min 29 27 28 29 11 11 19
# 5 1 5 5 5 5 5 5 5 5 5 5 5 5 5 5 5 5 5	Player NDOUR, Maurice SMITH, Jon KELLOGG, Nick JOHNSON, Ricardo TAYLOR, Stevie SETTY, Treg WILLIS, JAVAREZ HALL, T.J. WILKINS, Travis CAMPBELL, Antonio	f g g	FG-FGA 9-13 3-5 5-11 2-5 2-8 0-3 0-2 3-6 0-3	FG-FGA 1-1 0-0 4-9 0-0 0-4 0-2 0-2 1-2 0-2	4-7 1-3 2-2 7-13 0-0 0-0 0-0 4-5 2-2	Off 1 4 1 2 0 0 0 1 0	Def 5 3 4 1 0 1 1 1	Tot 6 7 4 6 1 0 1 2 1	4 3 3 1 2 3 0 4 0 2	23 7 16 11 4 0 0 11 2	1 0 3 2 4 1 1 0 0	2 0 1 2 2 0 1 0	5 4 0 1 0 0 0 0	4 2 0 1 2 0 0 1 2	25 25 25 25 11 11 15
# 55 11 55 00 22 00 33 34 4 33 31 31 31 31 31 31 31 31 31 31 31 31	Player NDOUR, Maurice SMITH, Jon KELLOGG, Nick JOHNSON, Ricardo TAYLOR, Stevie SETTY, Treg WILLIS, JAVAREZ HALL, T.J. WILKINS, Travis CAMPBELL, Antonio Team	f g g g g	FG-FGA 9-13 3-5 5-11 2-5 2-8 0-3 0-2 3-6 0-3 1-1 25-57 d half: 11 d half: 12	FG-FGA 1-1 0-0 4-9 0-0 0-4 0-2 0-2 1-2 0-2 0-0 6-22	4-7 1-3 2-2 7-13 0-0 0-0 0-0 4-5 2-2 0-1 20-33	Off 1 4 1 2 0 0 1 1 0 1 1 1 1 1 1 1 1 1 1 1 1 1	Def 5 3 3 4 1 0 1 1 1 0 3 22 25-57 6-22	Tot 6 7 4 6 6 1 0 1 2 1 1 4 3 3 4 2 2	4 3 3 1 2 3 0 4 0 2	23 7 16 11 4 0 0 11 2	1 0 3 2 4 1 1 0 0	2 0 1 2 2 0 1 0 1	5 4 0 1 0 0 0 0	4 2 0 1 2 0 0 1 2 0	29 25 27 28 29 11 11 15 13 4
fice characteristics	Player NDOUR Maurice SMITH. Jon KELLOGG, Nok JOHNSON, Ricardo TAYLOR, Stevie SETTY, Treg WILLIS, JAVAREZ HALL T.J. WILKINS, Travis CAMPBELL Antonio Team Totalis FG % 1share. 14-31 45.2% FG % 1share. 14-31 724Wilkins. FG % 1share. 14-31 724Wilkins. FG % 1share. 14-325Wilkins. FG % 1	f g g g g	FG-FGA 9-13 3-5 5-11 2-5 2-8 0-3 0-2 3-6 0-3 1-1 25-57 dd half: 12 dd half: 12 dd half: 12	FG-FGA 1-1 0-0 4-9 0-0 0-4 0-2 0-2 1-2 0-2 1-2 0-0 6-22 1-26 2-8 2-8 2-8 2-8 2-8 2-8 2-8 2-8 3-4	4-7 1-3 2-2 7-13 0-0 0-0 0-0 4-5 2-2 0-1 20-33	Off 1 4 1 2 0 0 1 1 0 1 1 1 1 1 1 1 1 1 1 1 1 1	Def 5 3 3 4 1 0 1 1 1 0 3 22 25-57 6-22	Tot 6 7 4 6 6 1 0 1 2 1 1 4 3 3 4 2 2	4 3 3 1 2 3 0 4 0 2 2 22 3.9% 7.3% 0.6%	23 7 16 11 4 0 0 11 2 2	1 0 3 2 4 1 1 0 0 0	2 0 1 2 2 0 1 0 1 0	5 4 0 1 0 0 0 0 0 0 0	4 2 0 1 2 0 0 1 2 0	29 29 27 28 29 11 11 19 13 4 200 Deadbi
fice of the co	Player NDOUR Maurice SMITH, Jon KELLOGG, Nok JOHNSON, Ricario TAYLOR, Slevies SETTY, Tray VILLUS, JAVAREZ WILLUS, JAVAREZ WILLUS, JAVAREZ WILLUS, JAVAREZ Total To	f g g g g	FG-FGA 9-13 3-5 5-11 2-5 2-8 0-3 0-2 3-6 0-3 1-1 25-57 d half: 11 d half: 2 d half: 12 D D D D D D D D D D D D D D D D D D D	FG-FGA 1-1 0-0 4-9 0-0 0-4 0-2 0-2 1-2 0-0 6-22 1-26 42:	4-7 1-3 2-2 7-13 0-0 0-0 0-0 4-5 2-2 0-1 20-33	Off 1 4 1 2 0 0 1 1 0 1 1 1 1 1 1 1 1 1 1 1 1 1	Def 5 3 3 4 1 0 1 1 1 0 3 22 25-57 6-22	Tot 6 7 4 6 1 0 1 2 1 1 4 33 4 2 6	4 3 3 1 2 3 0 4 0 2 2 22 3.9% 7.3%	23 7 16 11 4 0 0 11 2	1 0 3 2 4 1 1 0 0 0	2 0 1 2 2 0 1 0 1	5 4 0 1 0 0 0 0 0 0	4 2 0 1 2 0 0 1 2 0	29 29 27 28 29 11 11 19 13 4 200 Deadbi



Contact: AARON LEAVITT Aaron.Leavitt@valpo.edu

Office: 219.464.6953 Cell: 219.476.6680 www.valpoathletics.com

Valpo Sports Media Relations Athletics-Recreation Center 1009 Union Street Valparaiso IN 46383

Game #5 Wednesday, Nov. 20, 2013 Evansville 100, Valpo 92

Official Basketball Box Score - Game Totals -- Fin al Statistics Valparaiso vs Evansville 11/20/13 8:05 p.m. at Ford Center, Evansville, Ind.

Valparaiso 92 • 2-3

1	W	Player		FG-FGA	FG-FGA	FT-FTA	Off	Def	Tot	PF	TP	Α	TO	Blk	Stl	Min
	05	CAPOBIANCO, Bobby	f	4-4	1-1	0-0	0	1	1	2	9	1	1	1	0	17
	25	PETERS, Alec	f	10-15	7-11	3-3	0	3	3	4	30	1	0	0	1	30
	10	GUEYE, Moussa	С	2-4	0-0	2-2	2	2	4	5	6	0	2	4	0	21
	02	COLEMAN, Jordan	g	5-10	2-5	0-2	1	2	3	5	12	1	2	- 1	0	30
	D4	DORITY, LaVonte	g	6-10	1-4	4-4	0	3	3	3	17	3	3	0	1	25
	11	YEO, Clay		2-5	1-3	1-2	0	0	0	1	6	1	2	0	0	20
	14	FERNANDEZ, Vashil		0-0	0-0	0-0	0	1	1	2	0	0	3	1	0	14
	15	WILLIAMS, Lexus		4-7	0-1	0-0	0	2	2	2	8	4	2	0	1	29
	23	ADEKOYA, Jubril		2-2	0-0	0-2	1	2	3	4	4	6	0	0	1	14
		Team					4	0	4							
		Totals		35-57	12-25	10-15	8	16	24	28	92	17	15	7	4	200

Total 3-Ptr

FG % 1st Half: 12-21 57.1% 2nd half: 23-36 63.9% Game: 35-57 61.4% 3FG % 1st Half: 3-9 33.3% 2nd half: 9-16 56.3% Game: 12-25 48.0% FT % 1st Half: 3-6 50.0% 2nd half: 7-9 77.8% Game: 10-15 66.7%

22	Player		FG-FGA	FG-FGA	FT-FTA	Off	Def	Tot	PF	TP	Α	TO	Blk	Stl	Min
12	Wing, Adam	f	6-7	0-0	6-6	0	0	0	2	18	5	2	0	0	36
55	Mockevicius, Egidiju	С	1-4	0-0	0-0	0	0	0	3	2	0	0	- 1	1	16
04	Gibson, Duane	g	4-6	0-0	4-8	0	6	6	2	12	10	4	- 1	2	35
31	Balentine, D.J.	g	8-14	6-8	10-10	1	3	4	3	32	3	2	0	0	38
50	Simmons, Blake	g	4-5	3-4	4-6	0	1	1	3	15	1	0	2	0	28
00	Sawvell, Ryan		7-10	0-0	0-0	4	2	6	0	14	1	0	0	1	16
03	Brown, Jaylon		1-3	0-0	0-0	0	2	2	1	2	4	0	0	2	20
10	Moore, Jaylon		2-5	0-0	1-4	1	- 1	2	0	5	0	0	0	0	11
	Team					2	2	4				- 1			
	Totals		33-54	9-12	25-34	8	17	25	14	100	24	9	4	6	200
3	FG % 1st Half: 5-7	1.4% 2r	nd half: 4	-22 54. -5 80. -25 68.	0% Gar	me:	33-54 9-12 25-34	7	1.1% 5.0% 3.5%						Deadball Rebounds 6

Officials: Hal Lusk, Terry Davis, Randy Heimerman Technical fouls: Valparaiso-None, Evansville-None,

Score by periods	1st	2nd	Total
Valparaiso	30	62	92
Evansville	55	45	100

Points	In Paint	Off T/O	2nd Chance	Fast Break	Bench
VALPO	42	19	11	8	18
UE	36	25	9	6	21

Game #8 Friday, Nov. 29, 2013 **Mercer 117, Valpo 108 (3ot)**

Official Basketball Box Score - Game Totals -- Fin al Statistics

Total 3-Ptr

Mercer vs Valparaiso 11/29/13 7:05 p.m. at Valparaiso, Ind. (ARC)

Mercer 117 • 5-3

##	⊭ Player		FG-FGA	FG-FGA	FT-FTA	Off	Def	Tot	PF	TP	A	TO	Blk	Stl	Min
08	THOMAS, Bud	f	9-14	5-8	0-1	1	1	2	4	23	4	0	1	3	43
20	GOLLON, Jakob	f	11-17	3-4	12-13	1	6	7	4	37	7	4	0	1	51
52	COURSEY, Daniel	f	6-11	0-0	1-1	2	2	4	5	13	0	- 1	- 1	0	34
15	WHITE, Anthony Jr.	g	0-4	0-0	8-10	2	4	6	3	8	1	- 1	0	1	21
21	HALL, Langston	g	2-16	2-9	2-2	- 1	4	5	1	8	9	2	0	2	54
01	 LEONARD, Phillip 		1-2	0-0	2-2	0	- 1	- 1	1	4	1	- 1	0	0	10
03	3 CANEVARI, Kevin		0-0	0-0	0-0	0	1	- 1	0	0	1	- 1	0	0	3
10	NWAMU, Ike		3-6	0-0	8-10	2	- 1	3	5	14	5	- 1	2	2	29
14	HALLICE, TJ		0-0	0-0	0-0	0	0	0	1	0	0	0	0	0	5
2	MOTEN, Darious		1-2	0-0	0-0	0	0	0	0	2	0	0	0	0	4
34	BRYAN, Jibri		0-0	0-0	0-0	0	- 1	- 1	1	0	0	- 1	0	0	4
45	s BROWN, Monty		3-6	0-0	2-2	3	4	7	3	8	0	2	0	0	17
	Team					3	3	6							
	Totals		36-78	10-21	35-41	15	28	43	28	117	28	14	4	9	275
	FG % 1st Half: 9-25 36.0%			i-30 53.		11-2		47.89		Game:			46.2%		Deadba
	3FG % 1st Half: 2-6 33.3%			-10 50.		3-5		60.09		Game:			47.6%		teboun:
	FT % 1st Half: 13-15 86.7%	2r	id half: 8	3-9 88.	9% OT:	14-1	17	82.49	6	Game:	35-	41	85.4%		2

Valparaiso 108 • 4-4

##	Player		FG-FGA	FG-FGA	FT-FTA	Off	Def	Tot	PF	TP	Α	то	Blk	Stl	Min
23	ADEKOYA, Jubril	f	3-6	0-1	0-0	1	2	3	3	6	2	2	0	0	34
25	PETERS, Alec	f	8-17	3-9	3-4	2	7	9	4	22	5	2	0	-1	49
10	GUEYE, Moussa	С	1-3	0-0	4-4	3	3	6	5	6	0	3	0	- 1	20
04	DORITY, LaVonte	g	7-14	3-6	14-15	0	5	5	0	31	6	5	0	-1	52
15	WILLIAMS, Lexus	g	6-11	3-8	0-0	- 1	3	4	2	15	3	- 1	0	2	51
02	COLEMAN, Jordan		0-1	0-0	0-0	0	- 1	- 1	2	0	0	2	0	0	8
05	CAPOBIANCO, Bobby		8-15	0-3	7-8	- 1	9	10	5	23	2	2	0	- 1	38
11	YEO, Clay		1-6	0-2	1-1	2	0	2	3	3	1	2	0	0	13
14	FERNANDEZ, Vashil		1-1	0-0	0-0	0	0	0	5	2	0	- 1	0	0	10
	Team					1	- 1	2							
	Totals		35-74	9-29	29-32	11	31	42	29	108	19	20	0	6	275
	FO N 4-11-16 47 00 FO ON	٥.			. OT.	40.			,	^	25.		47.00	,	

FG % 1st Half: 17-29 58.6% 2nd half: 8-23 34.8% OT: 10-22 45.5% Game: 35-74 47.3% Decadoall FG % 15G %

Score by periods	1st	2nd	OT	OT2	OT3	Total	1	In	Off	2nd	Fast	
Mercer	33	45	13	10	16	117	Points MER	Paint 42	T/O 21	Chance 16	Break 10	Bench 28
Valparaiso	45	33	13	10	7	108	VALPO	50	7	12	2	28

Last FG - MER 0T3-01:00, VALPO 0T3-02:01. Largest lead - MER by 9 0T3-00:16, VALPO by 15 1st-02:55. Score tied - 17 times.

Game #6 **Saturday, Nov. 23, 2013** Valpo 81, James Madison 49

Official Basketball Box Score -- Game Totals -- Fin al Statistics

James Madison vs Valparaiso 11/23/13 2:05 p.m. at Valparaiso, Ind. (ARC)

Player	FG-FGA	FG-FGA	FT-FTA	Off	Def	Tot	PF	TP	Α	TO	Blk	Stl	Min
Vodanovich, Tom 1	0-5	0-4	4-4	0	1	1	2	4	0	4	0	0	30
Bessick, Taylor 1	7-10	0-0	0-0	3	0	3	3	14	0	1	0	2	28
Lukic, Ivan 1	0-1	0-0	2-2	1	0	1	2	2	1	1	0	0	31
Cooke, Charles g	4-11	0-2	6-7	2	2	4	3	14	2	5	0	4	40
Kent, Jackson	3-11	2-8	3-3	0	2	2	1	11	0	3	0	2	34
Satkus, Paulius	0-0	0-0	0-0	0	0	0	0	0	0	1	0	0	3
Pierce, Christian	0-0	0-0	0-0	0	0	0	0	0	0	0	0	0	3
Rivard, Tom	1-2	0-0	0-0	0	- 1	1	1	2	0	0	0	-1	15
Dalembert, Yohanny	1-2	0-0	0-0	0	- 1	1	1	2	1	2	0	- 1	16
Team				1	3	4				1			
Totals	16-42	2-14	15-16	7	10	17	13	49	4	18	0	10	200
	Vodanovich, Tom f Bessick, Taylor f Lukic, Ivan f Cooke, Charles g Kent, Jackson g Satkus, Paulius Pierce, Christian Rivard, Tom Dalembert, Yohanny Team	Vodanovich, Tom f 0.5 Bessick, Taylor f 7-10 Lutic, Ivan f 0-1 Cooke, Charles g 4-11 Kentl, Jackson g 1-1 Salkus, Paulius 0-0 Pierce, Christian 0-0 Rivard, Tom 1-2 Dalembert, Yohanny 1-2 Team 1-2	Vodanovich, Tom f 0.5 0.4 Besslek, Taylor f 7.70 0.0 Lukic, Ivan f 0.1 0.0 Cooke, Charles g 4.11 0.2 Kent, Jackson g 3.11 2.8 Sakius, Paulius 0.0 0.0 0.0 Pierce, Christian 0.0 0.0 0.0 Rivard, Tom 1.2 0.0 0.0 Dalembert, Yohanny 1.2 0.0 0.0 Team 1.2 0.0 0.0	Vodanovich, Tom f 0.5 0.4 4.4 Bessick, Taylor f 7:10 0.0 0.0 0.0 Lukic, Van f 0.1 0.0 2.2 0.0 1.0 0.0 2.2 0.0 1.0 1.0 2.2 Xemanus 0.0 1.0 0.0	Vodanovich, Tom f 0.5 0.4 4.4 0 Besslek, Taylor f 7.10 0.0 0.0 3.1 Jubic, Ivan f 0.1 0.0 2.2 1 Cooke, Charles g 1.11 0.2 6.7 2 1 Kent, Jackson g 3.11 2.8 3.3 0 Satius, Paulius 0.0 0.0 0.0 0.0 0 Pierce, Christian 0.0 0.0 0.0 0 0 Rward, Tom 1.2 0.0 0.0 0 0 Dalembert, Yohanny 1.2 0.0 0.0 0 0 Team 1.2 0.0 0.0 0 0 0	Vodanovich, Tom f 0.5 0.4 4.4 0 3 0 Bessick, Taylor f 7.70 0.0 0.0 3 0 Lukic, Ivan f 0.1 0.0 2.2 1 0.0 Cooke, Charles g 4.11 0.2 6.7 2 2 4 Kent, Jackson g 3.11 2.8 3.3 0 2 5 2 2 Perce, Christian 0.0 0.0 0.0 0.0 0.0 Perce, Christian 0.0	Vodanovich, Tom I 0.5 0.4 4.4 0 1 Bessick, Taylor I 7.10 0.0 0.0 3 0 3 0 3 0 3 0 3 0 3 0 3 0 2 2 1 0 1 0 2 2 1 0 1 2 2 7 2 2 4 Kent, Jackson 9 3 11 2.8 3.3 0 2 2 2 4 Kent, Jackson 9 3 1 2.8 3.3 0 2 2 4 Mental 9 4 1.2 0 <td>Vodanovich, Tom f 0.5 0.4 4.4 0 1 2 Bessick, Taylor f 7-10 0.0 0.0 3.0 3.3 3.3 3.3 3.3 3.0 3.2 1.0 1.0 0.0 0.2 2 1 0.1 2 2 1.0 1.2 2 4.3 3.3 0.2 2 2 4.1 8.3 3.0 0.2 2.2 1 5.0 1.2 8.0 8.0 1.2 2.0 0.0</td> <td>Vodanovich, Tom f 0.5 0.4 4.4 0 1 2 4 Bessick, Taylor f 7.10 0.0 0.0 3 2 2 1 1 2 2 6 7 2 4 3 1 2 2 4 3 1 2 2 4 3 1 2 2 4 3 4 2 1 1 2 8 9 0</td> <td>Vodanovich, Tom f 0.5 0.4 4.4 0 1 2.4 4.0 1 1 2.4 0 1 2.0 3.0 3.3 3.1 4 0 1 2.4 0 1.2 2.4 1 0.0 0.2 2.1 0.0 0.2 2.1 0.1 2.2 1 0.1 2.2 1 0.1 2.2 1 1.1 2.2 2.4 3.1 1.2 2.4 3.1 1.2 2.4 3.1 4.2 2.4 3.1 4.2 2.4 3.1 4.2 2.4 3.1 4.2 2.4 3.1 4.2 2.4 3.1 4.2 2.4 3.1 4.2 2.2 1.1 1.0 3.2 3.3 0.2 2.2 1.1 1.0 3.2 3.3 0.2 2.2 1.1 1.0 3.2 3.2 3.2 3.2 1.2 4.0 3.0 0.0 0.0 0.0 0.0 0.0 0.0<</td> <td>Vodanovich, Tom 1 0.5 0.4 4.4 0 1 1 2 4 0 1 2 4 0 1 2 4 0 1 1 2 4 0 1 1 2 4 0 1 1 2 4 0 1 1 0 1 0 0 0 3 0 3 0 3 0 3 1 2 1 1 2 4 0 1 1 2 4 0 1 1 2 4 0 1 2 0</td> <td>Vodanovich, Tom f 0.5 0.4 4.4 0 1 2 4 0 1 2 4 0 1 2 0 4 0 1 2 0 4 0 1 2 4 0 1 0 1 0 1 0 1 0 1 0 1 0 2 2 1 0 1 0 2 2 1 1 0 2 5 0</td> <td>Vodanovich, Tom f 0.5 0.4 4.4 0 1 2.4 0 4 0 1 2.4 0 4 0 1 2.4 0 4 0 1 2.4 0 4 0 1 2.4 0 4 0 1 2.4 0 4 0 0 0 3 3 3 3 3 3 3 3 3 1 2 1 1 0 0 0 2 1 0 1 2 2 1 0</td>	Vodanovich, Tom f 0.5 0.4 4.4 0 1 2 Bessick, Taylor f 7-10 0.0 0.0 3.0 3.3 3.3 3.3 3.3 3.0 3.2 1.0 1.0 0.0 0.2 2 1 0.1 2 2 1.0 1.2 2 4.3 3.3 0.2 2 2 4.1 8.3 3.0 0.2 2.2 1 5.0 1.2 8.0 8.0 1.2 2.0 0.0	Vodanovich, Tom f 0.5 0.4 4.4 0 1 2 4 Bessick, Taylor f 7.10 0.0 0.0 3 2 2 1 1 2 2 6 7 2 4 3 1 2 2 4 3 1 2 2 4 3 1 2 2 4 3 4 2 1 1 2 8 9 0	Vodanovich, Tom f 0.5 0.4 4.4 0 1 2.4 4.0 1 1 2.4 0 1 2.0 3.0 3.3 3.1 4 0 1 2.4 0 1.2 2.4 1 0.0 0.2 2.1 0.0 0.2 2.1 0.1 2.2 1 0.1 2.2 1 0.1 2.2 1 1.1 2.2 2.4 3.1 1.2 2.4 3.1 1.2 2.4 3.1 4.2 2.4 3.1 4.2 2.4 3.1 4.2 2.4 3.1 4.2 2.4 3.1 4.2 2.4 3.1 4.2 2.4 3.1 4.2 2.2 1.1 1.0 3.2 3.3 0.2 2.2 1.1 1.0 3.2 3.3 0.2 2.2 1.1 1.0 3.2 3.2 3.2 3.2 1.2 4.0 3.0 0.0 0.0 0.0 0.0 0.0 0.0<	Vodanovich, Tom 1 0.5 0.4 4.4 0 1 1 2 4 0 1 2 4 0 1 2 4 0 1 1 2 4 0 1 1 2 4 0 1 1 2 4 0 1 1 0 1 0 0 0 3 0 3 0 3 0 3 1 2 1 1 2 4 0 1 1 2 4 0 1 1 2 4 0 1 2 0	Vodanovich, Tom f 0.5 0.4 4.4 0 1 2 4 0 1 2 4 0 1 2 0 4 0 1 2 0 4 0 1 2 4 0 1 0 1 0 1 0 1 0 1 0 1 0 2 2 1 0 1 0 2 2 1 1 0 2 5 0	Vodanovich, Tom f 0.5 0.4 4.4 0 1 2.4 0 4 0 1 2.4 0 4 0 1 2.4 0 4 0 1 2.4 0 4 0 1 2.4 0 4 0 1 2.4 0 4 0 0 0 3 3 3 3 3 3 3 3 3 1 2 1 1 0 0 0 2 1 0 1 2 2 1 0

FG % 1st Half: 8-24 33.3% 2nd half: 8-18 44.4% 3FG % 1st Half: 1-7 14.3% 2nd half: 1-7 14.3% FT % 1st Half: 5-5 100.0% 2nd half: 10-11 90.9%

Valparaiso 81 • 3-3

au	Player		FG-FGA	FG-FGA	FT-FTA	Off	Def	Tot	PF	TP	Α	TO	Blk	Sti	Min
23	ADEKOYA, Jubril	f	3-6	0-1	2-2	2	2	4	2	8	0	1	0	0	23
25	PETERS, Alec	f	4-10	2-5	5-5	1	- 1	2	1	15	1	0	0	-1	28
10	GUEYE, Moussa	С	2-3	0-0	0-0	4	7	11	3	4	1	3	0	2	26
04	DORITY, LaVonte	g	5-7	2-4	3-4	1	2	3	1	15	5	2	0	3	26
15	WILLIAMS, Lexus	g	5-7	2-3	0-0	1	0	1	1	12	2	4	0	4	27
02	COLEMAN, Jordan		6-7	1-2	3-3	0	3	3	2	16	4	2	0	2	23
06	CAPOBIANCO, Bobby		2-3	1-2	1-2	-1	2	3	4	6	1	1	0	0	13
11	YEO, Clay		1-5	1-3	0-0	0	0	0	3	3	2	2	0	0	14
14	FERNANDEZ, Vashil		1-2	0-0	0-0	1	- 1	2	0	2	0	0	0	0	14
22	DAVIDSON, Nick		0-0	0-0	0-0	0	0	0	0	0	0	0	0	0	6
	Team					-1	2	3							
	Totals		29-50	9-20	14-16	12	20	32	17	81	16	15	0	12	200
3	FG % 1st Half: 13-25 52.0% FG % 1st Half: 4-11 36.4% FT % 1st Half: 5-6 83.3%	2r	nd half: 5	i-25 64.0 i-9 55.6 -10 90.0	5% Gar	ne:	29-50 9-20 14-16	4	8.0% 5.0% 7.5%						Deadball
					0% Gai										

Last FG - JMU 2nd-00:27, VALPO 2nd-1 Largest lead - JMU by 6 1st-12:22, VAL		14 2nd-1	01:38.				2 times. ged - 4 time	15.	
Valparaiso	35	46	81	VALPO	34	25	18	13	2
James Madison	22	27	49	Points JMU	Paint 22	T/O	Chance	Break	Ber
Score by periods	1st	2nd	Total		In	Off	2nd	Fast	

Game #9 **Saturday, Nov. 30, 2013** Valpo 94, Cincinnati Christian 58

Official Basketball Box Score – Game Totals – Fin al Statistics Cincinnati Christian vs Valparaiso 11/30/13 7:05 p.m. at Valparaiso, Ind.

Cincinnati Christian 58

aa	Player		FG-FGA	FG-FGA	FT-FTA	Off	Def	Tot	PF	TP	Α	TO	Blk	Stl	Min
00	MASSE, Will	f	1-7	0-2	0-0	0	- 1	- 1	3	2	0	0	0	0	18
21	McLEISH, Mitch	f	6-17	3-9	1-2	1	4	5	3	16	3	- 1	0	2	38
33	SHELTON, Drew	f	2-5	0-0	0-0	2	0	2	4	4	0	1	0	0	26
30	McCOMMONS, DJ	g	3-7	2-4	0-0	0	0	0	3	8	4	2	0	3	32
32	HILL, Mike	g	6-17	2-7	5-7	3	5	8	2	19	4	3	0	2	35
84	MOTES, Avery		2-4	1-2	0-0	0	2	2	5	5	2	0	0	-1	15
12	SEIBERT, Nick		2-7	0-3	0-0	1	1	2	1	4	0	1	0	0	22
15	STRASSER, Aiden		0-3	0-3	0-0	0	0	0	1	0	0	0	0	0	8
23	WILLIAMS, Robby		0-0	0-0	0-0	0	0	0	2	0	0	0	0	0	6
	Team					2	0	2							
	Totals		22-67	8-30	6-9	9	13	22	24	58	13	8	0	8	200
3	FG % 1st Half: 9-32 28.1% FG % 1st Half: 2-14 14.3%	21	nd half: 6	1-35 37. -16 37.	5% Gar	ne:	22-67 8-30	2	2.8% 6.7%						Deadball Rebounds

			Iotai	. 54 0		110	DOUIT	us							
aa	Player		FG-FGA	FG-FGA	FT-FTA	Off	Def	Tot	PF	TP	Α	то	Blk	Sti	Min
23	ADEKOYA, Jubril	f	2-6	0-1	3-4	1	7	8	1	7	1	1	0	0	21
25	PETERS, Alec	f	5-5	2-2	1-2	0	0	0	2	13	1	2	0	1	16
10	GUEYE, Moussa	С	3-4	0-0	4-4	2	2	4	2	10	0	2	2	0	15
04	DORITY, LaVonte	g	1-5	0-3	0-0	0	4	4	1	2	3	1	0	0	22
15	WILLIAMS, Lexus	g	3-4	0-1	5-5	1	7	8	2	11	4	3	0	3	27
05	CAPOBIANCO, Bobby		3-3	1-1	1-2	0	- 1	- 1	1	8	4	1	0	0	12
11	YEO, Clay		4-5	3-4	0-0	0	2	2	3	11	5	0	- 1	0	30
14	FERNANDEZ, Vashil		3-4	0-0	5-10	3	9	12	1	11	0	3	1	0	24
22	DAVIDSON, Nick		1-3	1-1	4-4	0	2	2	0	7	5	2	0	0	16
32	CHADWICK, David		6-9	1-3	1-2	1	- 1	2	0	14	2	0	0	0	17
	Team					0	3	3							
	Totals		31-48	8-16	24-33	8	38	46	13	94	25	15	4	4	200
	FG % 1st Half: 14-23 60.9% FG % 1st Half: 4-9 44.4% FT % 1st Half: 15-20 75.0%	21	d half: 4	1-25 68.0 1-7 57.1 1-13 69.1	1% Gar	ne:	31-48 8-16 24-33	5	4.6% 0.0% 2.7%						Deadball Rebounds 5

cinnati Christian	23	35	58	Pont	15	Paint 20	19	Chance	Break	В
paraiso	47	47	94	VALE	20	46	16	16	17	
FG - CCU 2nd-03:26, VALPO 2nd-	00:57.					Scon	e tied -	1 time.		

Tuesday, Nov. 26, 2013 Valpo 85, UCF 70 Official Basketball Box Score -- Game Totals -- Final Statistics

Game #7

UCF vs Valparaiso 11/26/13 7:05 p.m. at Valparaiso, Ind. (ARC)

UCF 70 • 3-2

		lotal	3-Ptr		. Re	bour	ıds							
**	Player	FG-FGA	FG-FGA	FT-FTA	Off	Def	Tot	PF	TP	Α	TO	Blk	Stl	Min
01	SPURLOCK, Tristan 1	3-12	2-5	2-2	2	5	7	1	10	2	1	0	2	34
32	WILSON, Kasey 1	6-11	2-3	1-2	5	1	6	5	15	1	2	1	1	27
03	SYKES, Isaiah	3-5	0-0	2-6	1	4	5	5	8	2	2	0	0	23
04	WALKER, Daiquan	1-2	0-0	0-0	0	1	1	0	2	1	3	0	1	11
11	NEWELL, Calvin		2-7	6-8	2	1	3	1	16	2	1	0	0	34
05	McCRORY, Eugene	0-1	0-0	0-0	0	0	0	2	0	0	0	0	0	7
12	WILLIAMS, Matt	2-5	2-5	0-0	0	1	1	3	6	0	1	0	1	17
15	KARELL, Dylan	0-0	0-0	0-0	0	0	0	0	0	0	0	0	0	3
22	GOODWIN, Brandon	1-1	0-0	2-4	2	0	2	0	4	5	1	0	0	20
24	HANEY, Steven	1-2	1-2	0-0	0	1	1	2	3	0	0	0	0	12
52	BLAIR, Staphon	3-5	0-0	0-0	0	0	0	3	6	0	1	1	0	12
	Team				4	2	6							
	Totals	24-59	9-22	13-22	16	16	32	22	70	13	12	2	5	200

FG % 1st Half: 13-30 43.3% 2nd half: 11-29 37.9% Game: 24-59 40.7% 3FG % 1st Half: 5-10 50.0% 2nd half: 4-12 33.3% Game: 9-22 40.9% FT % 1st Half: 2-6 33.3% 2nd half: 11-16 68.8% Game: 13-22 59.1%

Valparaiso 85 • 4-3

			Total	3-Ptr		Rel	ooun	ıds							
22	Player		FG-FGA	FG-FGA	FT-FTA	Off	Def	Tot	PF	TP	Α	TO	Blk	Stl	Min
23	ADEKOYA, Jubril	f	4-6	0-2	0-0	0	3	3	1	8	0	0	0	0	24
25	PETERS, Alec	f	5-9	4-7	2-3	0	3	3	0	16	3	2	0	0	33
10	GUEYE, Moussa	С	3-4	0-0	2-2	2	1	3	5	8	1	1	1	2	16
04	DORITY, LaVonte	g	2-7	1-5	7-7	1	2	3	2	12	3	1	0	0	29
15	WILLIAMS, Lexus	g	3-4	1-2	3-4	0	1	1	5	10	4	1	0	0	27
02	COLEMAN, Jordan		4-10	0-4	7-8	2	1	3	0	15	3	1	0	0	30
05	CAPOBIANCO, Bobby		5-6	0-0	4-5	1	8	9	2	14	2	3	3	3	26
11	YEO, Clay		0-0	0-0	0-0	0	0	0	1	0	0	0	0	0	3
14	FERNANDEZ, Vashil		0-2	0-0	2-4	1	3	4	5	2	1	0	2	0	12
	Team					3	2	5							
	Totals		26-48	6-20	27-33	10	24	34	21	85	17	9	6	5	200

FG % 1st Half: 15-27 55.6% 2nd half: 11-21 52.4% Game: 26-48 54.2% 3FG % 1st Half: 4-13 30.8% 2nd half: 2-7 28.6% Game: 6-20 30.0% FT % 1st Half: 7-11 63.6% 2nd half: 20-22 90.9% Game: 27-33 81.8%

Officials: Tim Gattis, Tyler Kumpf, Michael Grundman Technical fouls: UCF-WILSON, Kasey. Valparaiso-WILLIAMS, Lexus.

Score by periods	1st	2nd	Total
UCF	33	37	70
Valparaiso	41	44	85

Game #10 Wednesday, Dec. 4, 2013 Valpo 69, Ball State 50

Official Basketball Box Score -- Game Totals -- Fin al Statistics Valparaiso vs Ball State 12/4/13 7 p.m. at Muncie, Ind. (Worthen Arena)

##	Player		FG-FGA	FG-FGA	FT-FTA	Off	Def	Tot	PF	TP	Α	то	Blk	Stl	Min
23	ADEKOYA, Jubril	f	5-6	0-1	2-2	1	7	8	0	12	1	2	0	0	24
25	PETERS, Alec	f	2-5	0-1	1-2	2	- 1	3	3	5	4	2	0	1	30
10	GUEYE, Moussa	С	2-4	0-0	0-1	2	- 1	3	5	4	2	0	3	1	17
04	DORITY, LaVonte	g	4-9	3-7	5-6	2	2	4	1	16	1	2	0	0	28
15	WILLIAMS, Lexus	g	4-6	1-2	0-0	0	4	4	3	9	2	3	0	2	25
02	COLEMAN, Jordan		4-11	0-2	1-2	1	6	7	3	9	1	1	- 1	1	27
05	CAPOBIANCO, Bobby		0-3	0-1	0-1	1	2	3	2	0	1	2	- 1	0	19
11	YEO, Clay		4-9	1-2	0-0	2	4	6	0	9	1	1	0	1	18
14	FERNANDEZ, Vashil		1-2	0-0	0-2	1	3	4	4	2	0	3	0	0	10
22	DAVIDSON, Nick		1-1	0-0	1-1	0	0	0	0	3	0	0	0	0	- 1
32	CHADWICK, David		0-0	0-0	0-0	0	0	0	0	0	0	0	0	0	- 1
	Team					1	- 1	2							
Τ	Totals		27-56	5-16	10-17	13	31	44	21	69	13	16	5	6	200
	FG % 1st Half: 14-34 41.2% FG % 1st Half: 2-10 20.0%			I-22 59:			27-56 5-16		8.2% 1.3%						Deadbal
	FT % 1st Half: 1-3 33.3%	21	nd half: 9	-14 64.3	3% Gar	me:	10-17	5	8.8%						1

В	lall State 50 • 2-5														
			Total	3-Ptr		Re	boun	ds							
#	# Player		FG-FGA	FG-FGA	FT-FTA	Off	Def	Tot	PF	TP	Α	TO	Blk	Stl	Min
20	BOND, Chris	f	1-8	0-1	6-10	3	- 1	4	1	8	2	2	1	0	31
34		f	2-4	1-2	0-0	3	3	6	2	5	0	2	0	- 1	21
55		c	2-5	0-0	1-6	1	4	5	4	5	0	- 1	0	0	23
03		g	0-4	0-3	0-0	0	- 1	- 1	1	0	0	0	0	1	14
32	2 BERRY, Jesse	g	4-11	2-6	0-0	0	- 1	- 1	0	10	1	4	0	0	21
0	1 TURNER, Zavier		2-9	0-3	5-5	0	0	0	4	9	4	2	0	2	32
12	2 CALHOUN, Bo		0-4	0-0	0-0	2	3	5	1	0	0	- 1	0	0	6
13	3 ALSTORK, Mark		2-5	1-1	6-8	1	2	3	2	11	0	- 1	0	1	25
14	BROGNA, Chase		0-0	0-0	0-0	0	0	0	0	0	0	0	0	0	- 1
15	5 HOUSE, Franko		0-0	0-0	0-0	0	2	2	3	0	0	- 1	0	0	16
44	4 THOK, Mading		1-2	0-0	0-1	1	5	6	0	2	1	0	1	0	10
	Team					4	0	4							
	Totals		14-52	4-16	18-30	15	22	37	18	50	8	14	2	5	200
	FG % 1st Half: 6-29 3FG % 1st Half: 1-10 FT % 1st Half: 7-11	10.0% 2	nd half: 3	-23 34.3 3-6 50.3 1-19 57.3	0% Ga	me:	14-52 4-16 18-30	2	6.9% 5.0% 0.0%						Deadbal Rebound 4

Officials: Chris Beaver, Kyle Ingram, Jeff Albright Technical fouls: Valparaiso-None. Ball State-None. Attendance: 2953 Valparaiso #10 fouled out at 4:25

Score by periods	1st	2nd	Total
Valparaiso	31	38	69
Ball State	20	30	50

Last FG - VALPO 2nd-00:19, BSU 2nd-03:23. Largest lead - VALPO by 21 2nd-06:12, BSU by 1 1st-05:16.





Contact: AARON LEAVITT Aaron.Leavitt@valpo.edu

Office: 219.464.6953 Cell: 219.476.6680 www.valpoathletics.com

Valpo Sports Media Relations Athletics-Recreation Center 1009 Union Street Valparaiso IN 46383

Game #11 Saturday, Dec. 7, 2013 Saint Louis 67, Valpo 65

Official Basketball Box Score – Game Totals – Fin al Statistics Saint Louis vs Valparaiso 12/07/13 7:05 p.m. at Valparaiso, Ind. (ARC)

Saint	Louis	67	•	8-2
-------	-------	----	---	-----

##	Player		FG-FGA	FG-FGA	FT-FTA	Off	Def	Tot	PF	TP	Α	то	Blk	Sti	Min
21	EVANS, Dwayne	f	6-15	0-0	9-12	3	7	10	4	21	1	1	2	2	37
30	BARNETT, Jake	f	2-5	2-4	0-0	0	3	3	3	6	1	0	0	0	26
51	LOE, Rob	f	2-6	0-1	0-0	1	1	2	4	4	0	0	0	1	20
05	JETT, Jordair	g	5-11	0-2	0-4	1	3	4	3	10	9	-1	2	2	38
11	MCCALL JR, Mike	g	3-8	1-2	0-0	- 1	2	3	2	7	3	1	0	1	27
01	GLAZE, Grandy		5-8	0-0	4-6	2	3	5	0	14	1	1	- 1	1	19
02	MCBROOM, Austin		1-3	1-3	0-0	0	0	0	2	3	0	0	0	1	15
15	LANCONA, Tanner		0-0	0-0	0-0	0	0	0	0	0	0	0	0	0	4
32	CRAWFORD, Mike		0-0	0-0	0-0	0	0	0	0	0	0	0	0	0	1
35	AGBEKO, Reggie		0-1	0-0	0-0	1	0	1	0	0	0	0	0	0	1
54	MANNING, John		0-2	0-0	2-2	0	0	0	2	2	0	2	2	0	12
	Team					1	2	3							
	Totals		24-59	4-12	15-24	10	21	31	20	67	15	6	7	8	200
	Totala		24-00	4-12	13-24	10	21	01	20	01	13	0	- 1	۰	200

Valnaraiso 65 • 6-5

	Player	FG-FGA	FG-FGA	FT-FTA	Off	Def	Tot	PF	TP	Α	то	Blk	Sti	Min
2	3 ADEKOYA, Jubril f	2-5	0-1	3-5	1	2	3	1	7	0	0	0	0	14
2	5 PETERS, Alec f	2-7	2-6	2-2	0	6	6	3	8	2	4	- 1	0	35
10	GUEYE, Moussa c	3-6	0-0	0-1	6	7	13	4	6	2	1	4	0	26
0	DORITY, LaVonte g	9-18	1-2	2-2	2	2	4	2	21	1	4	0	2	32
15	WILLIAMS, Lexus g	0-4	0-2	1-2	0	5	5	0	- 1	2	3	0	1	23
00	COLEMAN, Jordan	1-8	0-1	6-8	3	0	3	2	8	2	-1	0	0	30
0	S CAPOBIANCO, Bobby	5-7	1-2	3-5	4	4	8	5	14	0	3	2	1	27
1	1 YEO, Clay	0-0	0-0	0-0	0	0	0	0	0	0	0	0	0	3
14	FERNANDEZ, Vashil	0-3	0-0	0-0	- 1	4	5	2	0	0	1	- 1	0	10
	Team				3	3	6							
	Totals	22-58	4-14	17-25	20	33	53	19	65	9	17	8	4	200
	3FG % 1st Half: 2-7 28.6% 2r	id half: 2	-32 40.6 -7 28.6 -10 70.6	5% Gar	me:	22-58 4-14 17-25	2	7.9% 8.6% 8.0%						Deadball Rebounds 3

Score by periods	1st	2nd	Total
Saint Louis	39	28	67
Valparaiso	30	35	65

Last FG - SLU 2nd-00:00, VALPO 2nd-00:05.

Points SLU VALPO	In Paint 34 34	Off T/O 15 8	2nd Chance 9 20	Fast Break 7 4	Bench 19 22
	Sco	re tied -	1 time.		

Game #14 Sunday, Dec. 22, 2013 UCF 90, Valpo 62

Official Basketball Box Score -- Game Totals -- Final Statistics Valparaiso vs UCF 12/22/13 2:30 p.m. at Orlando, Fla. (CFE Arena)

Valparaiso 62 • 8-6

			Total	3-Ptr			ooun	ds .							
**	Player		FG-FGA	FG-FGA	FT-FTA	Off	Def	Tot	PF	TP	Α	TO	Blk	Stl	Min
23	ADEKOYA, Jubril	f	4-5	1-1	2-2	0	3	3	4	11	0	0	0	0	18
25	PETERS, Alec	f	1-8	1-5	0-0	1	4	5	3	3	0	6	0	0	22
10	GUEYE, Moussa	c	0-0	0-0	0-0	0	0	0	3	0	0	2	1	0	18
00	CARTER, Keith	g	2-9	1-5	1-2	0	3	3	3	6	4	1	0	1	28
04	DORITY, LaVonte	q	5-9	2-5	2-2	0	2	2	1	14	2	3	0	1	24
02	COLEMAN, Jordan		3-7	1-2	2-2	2	0	2	2	9	1	1	1	0	21
05	CAPOBIANCO, Bobby		2-5	1-4	2-2	0	5	5	2	7	1	2	0	0	24
11	YEO, Clay		0-2	0-2	0-0	0	1	1	2	0	1	2	0	0	11
15	WILLIAMS, Lexus		0-1	0-1	1-2	0	1	1	1	1	1	0	0	0	16
21	FERNANDEZ, Vashil		1-1	0-0	3-5	1	0	1	3	5	0	0	0	0	12
22	DAVIDSON, Nick		1-2	1-2	0-0	0	0	0	0	3	0	0	0	0	3
32	CHADWICK, David		1-2	1-1	0-0	1	0	1	0	3	0	0	0	0	3
	Team					1	4	5							
	Totals		20-51	9-28	13-17	6	23	29	24	62	10	17	2	2	200
3FG	6 % 1st Half: 1-10 10.0%	2nc		-31 51.6 -18 44.4 -2 100	% Gan	ne: 2 ne: ! ne: 1	9-28	32	.2% .1% .5%						Deadba eboun: 3,1

		Total	3-Ptr		Re	bour	ıds							
22	Player	FG-FGA	FG-FGA	FT-FTA	Off	Def	Tot	PF	TP	A	TO	Blk	Stl	Min
01	SPURLOCK, Tristan	7-8	4-5	4-4	0	2	2	0	22	2	0	0	4	29
15	KARELL, Dylan	0-1	0-0	0-0	0	0	0	2	0	0	0	0	0	8
32	WILSON, Kasey	3-9	2-3	2-2	1	3	4	0	10	0	1	0	0	28
03	SYKES, Isaiah	4-9	0-1	2-6	3	4	7	4	10	2	1	0	1	21
11	NEWELL, Calvin	3-9	1-3	0-0	0	2	2	2	7	4	1	0	4	24
04	WALKER, Daiquan	1-5	0-2	1-2	0	1	1	0	3	2	1	1	0	17
05	McCRORY, Eugene	4-5	0-0	3-4	1	0	1	1	11	1	0	1	0	16
12	WILLIAMS, Matt	3-4	2-3	0-0	1	4	5	2	8	2	1	0	2	15
21	LANG, Isaac	0-0	0-0	0-0	0	0	0	0	0	0	0	0	0	3
22	GOODWIN, Brandon	4-6	1-1	3-5	1	6	7	0	12	3	0	0	0	20
24	HANEY, Steven	1-2	1-1	0-0	0	0	0	0	3	0	0	0	0	7
52	BLAIR, Staphon	1-2	0-0	2-2	1	2	3	3	4	0	3	1	1	12
	Team				1	1	2							
	Totals	31-60	11-19	17-25	9	25	34	14	90	16	8	3	12	200
3FG	% 1st Half: 8-12 66.7% 2r	d half:	7-31 54.8 3-7 42.9 3-16 62.5	9% Gar		31-60 11-19 17-25	57	.7% 1.9%						Deadbal lebound 4,1

: Duke Edsall, Kevin Mathis, Bill Jacobson al fouls: Valparaiso-None, UCF-WILSON, Kasev

dance: 4345 on Hewitt UCF Holiday Classic

Score by periods	1st	2nd	Total
Valparaiso	20	42	62
UCF	43	47	90

Score tied - 1 time. Lead changed - 5 times

Game #12 Saturday, Dec. 14, 2013 Valpo 80, Loyola Marymount 73

Official Basketball Box Score – Game Totals – Fin al Statistics Loyola Marymount vs Valparaiso 12/14/13 1:05 p.m. at Valparaiso, Ind. (ARC)

Loyola	Marymount	73	•	6
--------	-----------	----	---	---

aa	Player		FG-FGA	FG-FGA	FT-FTA	Off	Def	Tot	PF	TP	Α	TO	Blk	Sti	Min
02	BLACKWELL, CJ	f	2-4	0-1	0-0	2	0	2	0	4	0	0	1	0	24
10	DICKINSON, Ben	f	3-4	0-0	1-1	- 1	1	2	4	7	0	1	0	- 1	13
32	LEVIN, Gabe	f	4-12	0-0	3-4	2	2	4	4	11	2	5	2	-1	32
01	PAYNE, Evan	g	2-8	0-2	8-11	3	1	4	4	12	1	3	1	0	23
03	IRELAND, Anthony	g	6-18	1-6	5-6	2	2	4	2	18	8	2	0	2	38
11	STOVER, Nick		1-1	0-0	0-0	-1	3	4	4	2	1	0	0	1	13
15	OSBORNE, Alex		3-6	0-0	2-6	2	4	6	3	8	0	1	0	0	18
23	FLINT, Chase		1-2	1-1	0-0	- 1	3	4	2	3	2	0	1	0	21
42	MORNAR, Marin		4-4	0-0	0-0	1	- 1	2	3	8	0	1	1	0	18
	Team					4	2	6							
	Totals		26-59	2-10	19-28	19	19	38	26	73	14	13	6	5	200
3	FG % 1st Half: 14-31 45.2% FG % 1st Half: 1-4 25.0% FT % 1st Half: 10-12 83.3%	2	nd half: 1	1-28 42. 1-6 16. -16 56.	7% Gar	me:	26-59 2-10 19-28	2	4.1% 0.0% 7.9%						Deadball Sebounds 4

Valparaiso 80 • 7-5

			Total	3-Ptr			boun	ds .							
aa	Player		FG-FGA	FG-FGA	FT-FTA	Off	Def	Tot	PF	TP	Α	TO	Blk	Stl	Min
25	PETERS, Alec	f	9-16	4-7	8-9	2	6	8	2	30	2	3	0	-1	36
10	GUEYE, Moussa	С	2-4	0-0	2-2	6	2	8	4	6	0	2	2	0	16
02	COLEMAN, Jordan	g	3-9	0-2	6-7	3	- 1	4	3	12	2	1	0	- 1	28
04	DORITY, LaVonte	g	2-12	1-5	5-5	0	2	2	0	10	3	2	1	0	34
11	YEO, Clay	g	0-1	0-0	2-2	0	0	0	2	2	3	1	0	- 1	12
06	CAPOBIANCO, Bobby		2-6	1-2	2-4	4	- 1	5	5	7	1	2	0	-1	20
14	FERNANDEZ, Vashil		2-2	0-0	0-0	1	2	3	2	4	0	1	1	- 1	20
15	WILLIAMS, Lexus		0-3	0-1	2-2	1	- 1	2	1	2	1	1	1	0	13
22	DAVIDSON, Nick		0-1	0-0	0-0	0	0	0	0	0	0	0	0	0	2
23	ADEKOYA, Jubril		1-1	0-0	5-10	0	0	0	1	7	1	0	0	2	17
32	CHADWICK, David		0-0	0-0	0-0	0	0	0	0	0	0	0	0	0	2
	Team					3	4	7							
	Totals		21-55	6-17	32-41	20	19	39	20	80	13	13	5	7	200
3	FG % 1st Half: 8-32 25.0% FG % 1st Half: 2-9 22.2% FT % 1st Half: 11-13 84.6%	21	nd half: 4	I-23 56. I-8 50. I-28 75.	0% Ga	me:	21-55 6-17 32-41	3	8.2% 5.3% 8.0%						Deadball Rebounds 4

Score by periods	1st	2nd	Total
Loyola Marymount	39	34	73
Valparaiso	29	51	80

Last FG - LMU 2nd-00:01, VALPO 2nd-03:54.

Points LMU VALPO	In Paint 42 26	Off T/O 20 11	2nd Chance 18 19	Fast Break 10 2	Bench 21 20
	Sco	re tied -	4 times.		

Game #15 Sunday, Dec. 29, 2013 ETSU 73, Valpo 62

Official Basketball Box Score -- Game Totals -- Final Statistics Valparaiso vs ETSU 12/29/13 4:00pm at MSHA Athletic Center (Johnson City, TN)

Valparaiso 62 • 8-7

			Total	3-Ptr		Rel	oun	ids							
0.0	Player		FG-FGA	FG-FGA	FT-FTA	Off	Def	Tot	PF	TP	Α	TO	Blk	Stl	Min
23	ADEKOYA, Jubril	f	2-3	0-0	0-0	1	5	6	1	4	0	3	0	0	18
25	PETERS, Alec	f	3-10	1-5	6-8	2	7	9	2	13	2	5	0	2	31
10	GUEYE, Moussa	С	0-0	0-0	0-0	2	0	2	2	0	0	3	1	0	6
00	CARTER, Keith	g	2-3	1-1	0-0	0	2	2	4	5	0	3	0	0	14
04	DORITY, LaVonte	g	5-12	1-6	3-3	0	3	3	3	14	2	2	0	0	38
02	COLEMAN, Jordan		1-3	0-2	3-5	1	2	3	2	5	0	2	1	2	15
05	CAPOBIANCO, Bobby		1-2	0-0	0-0	0	0	0	2	2	0	2	1	0	13
14	FERNANDEZ, Vashil		5-9	0-0	0-0	8	6	14	2	10	0	0	3	0	31
15	WILLIAMS, Lexus		3-11	1-5	0-0	0	2	2	4	7	5	2	0	0	26
32	CHADWICK, David		1-3	0-0	0-0	1	2	3	1	2	1	0	0	1	8
_	Team					1	0	1				2			
	Totals		23-56	4-19	12-16	16	29	45	23	62	10	24	6	5	200
3FC	6 % 1st Half: 8-25 32.0% 6 % 1st Half: 1-8 12.5%	2nd	half: 15 half: 3-	11 27.3	1% Gan		4-19	21	.1%						Deadball ebounds
F	「% 1st Half: 4-6 66.7%	2nd	half: 8-	10 80.0	1% Gan	ne: 1	2-16	75	.0%						1

ETSU 73 • 7-6

			lotai	3-Ptr		. Kei	oour	IOS .							
0.0	Player		FG-FGA	FG-FGA	FT-FTA	Off	Def	Tot	PF	TP	Α	TO	Blk	Stl	Min
13	MERRIWEATHER, A.J.	f	3-8	0-1	3-4	2	1	3	1	9	0	3	0	5	31
20	HARRIS, Hunter	f	1-2	0-0	0-0	1	7	8	2	2	1	0	5	2	30
35	GADSDEN-GILLIARD, K	f	5-12	3-4	0-0	0	3	3	5	13	2	2	1	2	30
01	McCLAIN, Petey	g	1-1	0-0	2-5	1	4	5	3	4	5	1	0	1	18
04	REMBERT, Rashawn	g	3-8	3-7	7-8	1	0	1	2	16	1	1	0	0	37
05	RILEY, Jalen		5-15	2-4	7-8	0	0	0	3	19	1	2	0	4	21
15	WILSON, Lester		4-10	2-5	0-0	1	1	2	0	10	0	0	0	0	19
34	PODERIS, Lukas		0-1	0-0	0-0	0	3	3	3	0	1	0	1	0	14
	Team					2	1	3							
	Totals		22-57	10-21	19-25	8	20	28	19	73	11	9	7	14	200
3FC	6 % 1st Half: 6-12 50.0%	2nd		1-29 34.5 1-9 44.4 -11 63.6	1% Gan	ne: I	10-21	47	.6%						Deadball ebounds 4

Officials: Pat Adams, Alfred Smith, Brian Shay Technical fouls: Valparaiso-None. ETSU-None. Attendance: 2462

Score by periods	1st	2nd	Total
Valparaiso	21	41	62
ETSU	42	31	73

Game #13 Saturday, Dec. 21, 2013 Valpo 89, Southeastern 46

Official Basketball Box Score -- Game Totals -- Final Statistics Southeastern vs Valparaiso 12/21/13 6:30 p.m. at Orlando, Fla. (CFE Arena)

Southeastern 46

## Player																
21 Moore, Brandon			Tot	al	3-Ptr		Rel	ooun	ds							
22 Mitchell, Timothy C 5-13 0-0 5-7 3 4 7 2 15 0 1 3 0 28	**	Player	FG-F	GA	FG-FGA	FT-FTA	Off	Def	Tot	PF	TP	Α	TO	Blk	StI	Min
03 Thomas, Dana 9 2-6 0-1 1-4 2 4 6 2 5 3 2 1 1 25 12 Willcox, Deshawn 9 0-4 0-2 0-0 0 1 1 0 0 2 0 1 23 Hodges, Jake 9 2-7 1-2 0-0 0 1 1 0 5 0 1 0 2 2 1 30 Honson, Dewyne 1-7 0-0 0-3 0 0 1 2 2 0 0 2 2 1 50 Talley, Jordan 0-4 0-2 4-6 0 1 2 4 1 0 0 2 2 1 50 Royal, Amir 3-4 0-0 1-3 0 2 2 0 0 0 0 1 50 Konlectray, Caleb 1-2 1-2 0-0 0 1 1 3 0 0 0 1 4 50 Editectray, Caleb 1-2 1-2 0-0 0 1 1 1 3 0 0 0 1 4 Totals 16-60 3-15 11-23 13 22 35 0 46 5 5 6 200 F6 % 114 Haif : 7-33 21.2% 2nd haif : 9-27 33.3% Game: 16-60 26.7% Destination 20 20 20 20 20 20 20 Destination 20 20 20 20 20 20 20 2	21	Moore, Brandon 1	2-1	.3	1-6	0-0	3	6	9	1	5	0	3	0	1	28
12 Wilcox, Deshawn 0 -4 0 -2 0 -0 0 1 1 1 0 0 2 0 1 2 2 3 3 1 4 6 6 6 6 6 6 6 6 6	32	Mitchell, Timothy	5-1	.3	0-0	5-7	3	4	7	2	15	0	1	3	0	28
12 Wilcox, Deshawn g 0-4 0-2 0-0 0 1 1 1 0 0 2 0 1 2 2 3 3 1 6 6 6 7 7 7 7 7 7 7	03	Thomas, Dana	2-	6	0-1	1-4	2	4	6	2	5	3	2	1	1	26
at. Johnson, Dwayne 1-7 0-0 0-3 0 0 1 2 0 0 1 2 0 0 1 2 0 0 1 0 0 1 2 0 0 0 1 2 0 0 0 1 1 2 0 0 1 0 0 0 0 0 0 0 0 0 0 0 0 0 0 0 0 0 0 <td>12</td> <td></td> <td></td> <td>4</td> <td>0-2</td> <td>0-0</td> <td>0</td> <td>1</td> <td>1</td> <td>1</td> <td></td> <td>0</td> <td>2</td> <td>0</td> <td></td> <td>21</td>	12			4	0-2	0-0	0	1	1	1		0	2	0		21
os Tallev, Jordan 0-4 0-2 4-6 0 1 2 4 1 0 0 0 1 1 2 0 0 0 1 2 0 0 0 0 0 0 0 0 0	33	Hodges, Jake	2-	7	1-2	0-0	0	1	1	0	5	0	1	0	2	21
10 Royal, Amir 3-4 0-0 1-3 0 2 0 7 0 4 1 1 15	01	Johnson, Dwayne	1-	7	0-0	0-3	0	0	0	1	2	0	2	0	0	16
20 Konlicezny, Caleb 1-2 1-2 0-0 0 1 1 3 0 0 0 0 14 8 Little, Joe 0-0 0-0 0-0 0 1 1 5 0 0 1 0 0 0 1 0 1 0 0 0 0 1 0 1 0 0 0 0 1 0 0 0 0 1 0 0 0 0 1 0 0 0 0 1 0 0 0 0 0 0 0 0 1 0 <td>05</td> <td>Talley, Jordan</td> <td>0</td> <td>4</td> <td>0-2</td> <td></td> <td>0</td> <td>1</td> <td>1</td> <td>2</td> <td></td> <td>1</td> <td>0</td> <td>0</td> <td>0</td> <td></td>	05	Talley, Jordan	0	4	0-2		0	1	1	2		1	0	0	0	
34 Little, Joe 0-0 0-0 0-0 0-0 1 1 2 0 0 1 0 1 0 0 9 Team Totals 16-60 3-15 11-23 13 22 35 10 46 5 15 6 6 200 F6 % 1st Half: 7-33 21.2% 2nd half: 9-27 33.3% Game: 16-60 26.7% Behalfs (% 1st Half: 2-8 25.0% 2nd half: 17 14.3% Game: 3-15 20.0% Behalfs (% 1st Half: 2-8 25.0% 2nd half: 17 14.3% Game: 3-15 20.0% Behalfs (% 1st Half: 2-8 25.0% 2nd half: 17 14.3% Game: 3-15 20.0% Behalfs (% 1st Half: 2-8 25.0% 2nd half: 17 14.3% Game: 3-15 20.0% Behalfs (% 1st Half: 2-8 25.0% 2nd half: 17 14.3% Game: 3-15 20.0% Behalfs (% 1st Half: 2-8 25.0% 2nd half: 17 14.3% Game: 3-15 20.0% Behalfs (% 1st Half: 2-8 25.0% 2nd half: 17 14.3% Game: 3-15 20.0% Behalfs (% 1st Half: 2-8 25.0% 2nd half: 17 14.3% Game: 3-15 20.0% Behalfs (% 1st Half: 2-8 25.0% 2nd half: 17 14.3% Game: 3-15 20.0% Behalfs (% 1st Half: 2-8 25.0% 2nd half: 17 14.3% Game: 3-15 20.0% Behalfs (% 1st Half: 2-8 25.0% 2nd half: 17 14.3% Game: 3-15 20.0% Behalfs (% 1st Half: 2-8 25.0% 2nd half: 17 14.3% Game: 3-15 20.0% Behalfs (% 1st Half: 2-8 25.0% 2nd half: 17 14.3% Game: 3-15 20.0% Behalfs (% 1st Half: 2-8 25.0% 2nd half: 17 14.3% Game: 3-15 20.0% Behalfs (% 1st Half: 2-8 25.0% 2nd half: 17 14.3% Game: 3-15 20.0% Behalfs (% 1st Half: 2-8 25.0% 2nd half: 17 14.3% Game: 3-15 20.0% Behalfs (% 1st Half: 2-8 25.0% 2nd half: 18 14.3% Game: 3-15 20.0% Behalfs (% 1st Half: 2-8 25.0% 2nd half: 18 14.3% Game: 3-15 20.0% Behalfs (% 1st Half: 2-8 25.0% Campillation (% 1st Ha	10	Royal, Amir	3	4	0-0	1-3	0	2	2	0	7	0	4	1	1	16
Team Totals 16-60 3-15 11-23 13 22 35 10 46 5 15 6 6 200 Totals 16-60 3-15 11-23 13 22 35 10 46 5 15 6 6 200 Totals 17-33 21.2% 20 half: 9-27 33.3% Game: 16-60 26.7% Deadlas 17-34 14-34 Game: 3-15 20.0% Rebount	20	Konieczny, Caleb	1-	2	1-2	0-0	0	1	1	1	3	0	0	0	0	14
Totals 16-60 3-15 11-23 13 22 35 10 46 5 15 6 6 200 F6 % Ist Half! 7-33 21.2% 2nd half! 9-27 33.3% Game: 16-60 26.7% 26.7% 14.3% Game: 3-15 20.0% 26.7	34	Little, Joe	0-	0	0-0	0-0	1	1	2	0	0	1	0	1	0	9
FG % 1st Half: 7-33 21.2% 2nd half: 9-27 33.3% Game: 16-60 26.7% Deadbe 37G % 1st Half: 2-8 25.0% 2nd half: 1-7 14.3% Game: 3-15 20.0% Reboum		Team						1	5							
3FG % 1st Half: 2-8 25.0% 2nd half: 1-7 14.3% Game: 3-15 20.0% Reboun		Totals	16-	60	3-15	11-23	13	22	35	10	46	5	15	6	6	200
	3FG	% 1st Half: 2-8 25.0% 2r	d half:	1	-7 14.3	% Gan	ne:	3-15	20	.0%						eboun

Valparaiso 89 • 8-5

			Total	3-Ptr		Re	boun	ıds							
**	Player		FG-FGA	FG-FGA	FT-FTA	Off	Def	Tot	PF	TP	A	TO	Blk	StI	Min
23	ADEKOYA, Jubril	f	3-4	0-1	0-0	0	2	2	3	6	2	2	0	0	21
25	PETERS, Alec	f	6-9	4-5	0-0	1	3	4	1	16	2	0	0	2	16
10	GUEYE, Moussa	С	1-1	0-0	2-2	0	4	4	3	4	1	3	3	2	13
00	CARTER, Keith	q	3-5	2-3	0-0	0	3	3	1	8	5	3	0	2	18
04	DORITY, LaVonte	q	7-9	4-5	0-0	1	1	2	1	18	3	2	0	0	17
02	COLEMAN, Jordan		1-7	0-1	3-4	1	1	2	1	5	2	1	1	0	18
05	CAPOBIANCO, Bobby		2-5	2-2	0-0	0	5	5	1	6	3	1	0	1	17
11	YEO, Clay		2-5	1-2	2-2	0	2	2	1	7	2	1	0	2	18
14	FERNANDEZ, Vashil		3-4	0-0	1-2	2	5	7	4	7	0	0	3	0	22
15	WILLIAMS, Lexus		2-4	1-2	0-0	0	1	1	4	5	1	2	0	1	15
22	DAVIDSON, Nick		0-2	0-1	0-0	0	2	2	1	0	2	1	0	2	12
32	CHADWICK, David		3-5	1-2	0-0	1	4	5	0	7	0	0	1	0	13
	Team					1	4	5							
	Totals		33-60	15-24	8-10	7	37	44	21	89	23	16	8	12	200
3FC	5 % 1st Half: 18-27 66.7% 5 % 1st Half: 10-13 76.9% F % 1st Half: 2-2 100.0	2nd	half: 5	-33 45.5 -11 45.5 -8 75.0	% Gan	ne:	33-60 15-24 8-10	62	.0%						Deadba Sebound 0

Officials: Steve Pyatt, Kevin Mathis, Bill Jacobson Technical fouls: Southeastern-None. Valparaiso-None. Attendance: 364 Jackson Hewitt UCF Holiday Classic Exhibition for Southeastern

 Score by periods
 1st
 2nd
 Total

 Southeastern
 20
 26
 46

 Valparaiso
 48
 41
 89
 Last FG - SEU 2nd-00:24, VALPO 2nd-01:24. Largest lead - SEU None, VALPO by 45 2nd-05:02.

Game #16 Thursday, Jan. 2, 2014 **Valpo 87, UIC 72**

cial Basketball Box Score -- Game Totals -- Fin al Statistics

UIC vs Valparaiso 01/02/14 7:05 p.m. at Valparaiso, Ind. (ARC)

UIC 72 • 5-10 (0-1)

			Total	3-Ptr		Re	boun	ds							
##	Player		FG-FGA	FG-FGA	FT-FTA	Off	Def	Tot	PF	TP	Α	TO	Blk	Sti	Min
11	BIRT, Pat	f	1-4	0-0	2-2	0	0	0	1	4	2	1	0	1	20
13	HUMES, Hayden	f	5-9	2-5	0-0	0	2	2	4	12	1	3	0	0	31
15	HARKS, Jordan	f	4-6	0-0	1-4	2	6	8	4	9	2	1	0	- 1	21
10	BROWN, Marc	g	7-13	0-1	5-5	3	3	6	1	19	3	3	0	0	35
45	BARLOW, Kelsey	g	5-14	2-7	1-5	0	3	3	3	13	4	2	0	3	34
02	SNIDER, Gabe		2-3	2-2	0-0	0	- 1	- 1	4	6	1	0	0	- 1	17
23	PARKER, Jay		0-0	0-0	0-0	0	- 1	- 1	2	0	2	1	0	0	6
33	FELLS, Ahman		1-2	0-0	1-2	3	0	3	0	3	0	0	0	0	8
34	McGUIRE, Markese		0-0	0-0	0-0	0	0	0	1	0	0	0	0	0	9
40	WIEGAND, Jake		3-4	0-0	0-1	0	2	2	3	6	0	0	0	- 1	16
44	SIMONTON, Will		0-0	0-0	0-0	0	- 1	- 1	3	0	0	0	0	0	3
	Team					1	2	3							
	Totals		28-55	6-15	10-19	9	21	30	26	72	15	11	0	7	200
	FG % 1st Half: 15-29 51.7%	2r	nd half: 13	1-26 50.1	0% Gar	me:	28-55	5	0.9%						Deadball
	3FG % 1st Half: 5-8 62.5%			-7 14.3			6-15		0.0%					F	Rebounds
	FT % 1st Half: 5-7 71.4%	2r	nd half: 5	12 41.	7% Gar	me:	10-19	5	2.6%						3

Valparaiso 87 • 9-7 (1-0)

su	Player		FG-FGA	FG-FGA	FT-FTA	Off	Def	Tot	PF	TP	Α	то	Blk	Sti	Min
02	COLEMAN, Jordan	f	4-7	1-2	4-4	2	4	6	2	13	3	0	1	0	26
25	PETERS, Alec	f	3-6	2-5	1-2	0	4	4	0	9	0	3	0	1	29
14	FERNANDEZ, Vashil	С	2-3	0-0	0-7	1	2	3	2	4	0	0	2	1	16
04	DORITY, LaVonte	g	3-10	2-4	6-7	0	3	3	2	14	6	2	0	0	36
15	WILLIAMS, Lexus	g	4-7	2-3	1-2	0	- 1	- 1	3	11	3	0	0	1	22
00	CARTER, Keith		7-8	2-3	3-7	1	- 1	2	2	19	0	0	0	2	24
05	CAPOBIANCO, Bobby		1-2	0-0	5-6	1	4	5	2	7	0	1	- 1	0	17
10	GUEYE, Moussa		1-1	0-0	0-0	1	2	3	1	2	0	3	0	0	7
22	DAVIDSON, Nick		0-0	0-0	0-0	0	0	0	0	0	0	0	0	0	1
23	ADEKOYA, Jubril		2-3	1-1	3-6	1	3	4	4	8	2	2	1	1	22
	Team					1	0	- 1							
	Totals		27-47	10-18	23-41	8	24	32	18	87	14	11	5	6	200
3	FG % 1st Half: 12-25 48.0% FG % 1st Half: 4-10 40.0% FT % 1st Half: 4-9 44.4%	21	d half: 6	i-22 68. i-8 75. i-32 59.	0% Gar	ne:	27-47 10-18 23-41	5	7.4% 5.6% 6.1%						Deadball tebounds 9

Score by periods	1st	2nd	Total
UIC	40	32	72
Valparaiso	32	55	87

Last FG - UIC 2nd-00:20, VALPO 2nd-01:35. Largest lead - UIC by 8 1st-00:04, VALPO by 17 2nd-00:43.

2013-14 Valparaiso Men's Basketball Valparaiso Combined Team Statistics (as of Jan 03, 2014) All games

RECORD:	OVERALL	HOME	AWAY	NEUTRAL
ALL GAMES	9-7	7-2	1-5	1-0
CONFERENCE	1-0	1-0	0-0	0-0
NON-CONFERENCE	8-7	6-2	1-5	1-0

					Total		3-Poir	nt	F-Thro	W		Rebou	ınds									
##	Player	gp-gs	min	avg	fg-fga	fg%	3fg-fga	3fg%	ft-fta	ft%	off	def	tot	avg	pf	dq	а	to	blk	stl	pts	avg
04	DORITY, LaVonte	16-16	469	29.3	76-168	.452	31-77	.403	63-74	.851	9	36	45	2.8	27	0	45	37	1	11	246	15.4
25	PETERS, Alec	16-16	468	29.3	74-155	.477	35-78	.449	41-54	.759	17	67	84	5.3	35	0	29	37	1	17	224	14.0
02	COLEMAN, Jordan	15-7	376	25.1	46-111	.414	7-35	.200	61-76	.803	22	42	64	4.3	36	1	26	21	11	10	160	10.7
00	CARTER, Keith	4-3	84	21.0	14-25	.560	6-12	.500	4-9	.444	1	9	10	2.5	10	0	9	7	0	5	38	9.5
05	CAPOBIANCO, Bobby	16-5	315	19.7	46-82	.561	14-26	.538	29-41	.707	16	54	70	4.4	42	3	21	30	9	8	135	8.4
15	WILLIAMS, Lexus	16-7	391	24.4	39-89	.438	13-39	.333	22-30	.733	6	35	41	2.6	36	1	39	25	2	20	113	7.1
23	ADEKOYA, Jubril	16-9	272	17.0	38-60	.633	3-11	.273	22-38	.579	9	40	49	3.1	27	0	16	16	1	4	101	6.3
11	YEO, Clay	14-1	232	16.6	25-60	.417	10-26	.385	11-14	.786	7	17	24	1.7	23	0	24	14	1	6	71	5.1
10	GUEYE, Moussa	16-15	270	16.9	27-46	.587	0-0	.000	22-25	.880	37	41	78	4.9	57	4	8	35	31	11	76	4.8
14	FERNANDEZ, Vashil	16-1	268	16.8	25-44	.568	0-0	.000	21-42	.500	27	54	81	5.1	41	2	2	16	19	3	71	4.4
32	CHADWICK, David	10-0	73	7.3	15-26	.577	4-7	.571	1-4	.250	5	8	13	1.3	1	0	5	1	2	2	35	3.5
22	DAVIDSON, Nick	9-0	57	6.3	5-12	.417	2-5	.400	6-6	1.000	1	6	7	8.0	1	0	9	3	0	3	18	2.0
	Team										27	33	60					3				
	Total	16	3275		430-878	.490	125-316	.396	303-413	.734	184	442	626	39.1	336	11	233	245	78	100	1288	80.5
	Opponents	16	3275		376-945	.398	99-286	.346	278-407	.683	191	322	513	32.1	324	-	206	181	67	127	1129	70.6

TEAM STATISTICS	VALPO	OPP
SCORING	1288	1129
Points per game	80.5	70.6
Scoring margin	+9.9	-
FIELD GOALS-ATT	430-878	376-945
Field goal pct	.490	.398
3 POINT FG-ATT	125-316	99-286
3-point FG pct	.396	.346
3-pt FG made per game	7.8	6.2
FREE THROWS-ATT	303-413	278-407
Free throw pct	.734	.683
F-Throws made per game	18.9	17.4
REBOUNDS	626	513
Rebounds per game	39.1	32.1
Rebounding margin	+7.1	-
ASSISTS	233	206
Assists per game	14.6	12.9
TURNOVERS	245	181
Turnovers per game	15.3	11.3
Turnover margin	-4.0	-
Assist/turnover ratio	1.0	1.1
STEALS	100	127
Steals per game	6.3	7.9
BLOCKS	78	67
Blocks per game	4.9	4.2
ATTENDANCE	24381	33790
Home games-Avg/Game	9-2709	6-5571
Neutral site-Avg/Game	-	1-364

Score by Periods	1st	2nd	OT	OT2	OT3	Totals
Valparaiso	551	707	13	10	7	1288
Opponents	545	545	13	10	16	1129

Date	Opponent		Score	Att.
11/08/13	MURRAY STATE	W	77-74	4277
11/10/13	NORTH PARK	W	113-50	1844
11/13/13	at Illinois	L	52-64	13504
11/17/13	at Ohio	L	72-76	6144
11/20/13	at Evansville	L	92-100	4018
11/23/13	JAMES MADISON	W	81-49	2453
11/26/13	UCF	W	85-70	2381
11/29/13	MERCER	Lo3	108-117	2574
11/30/13	CINCINNATI CHRISTIAN	W	94-58	1965
12/4/13	at Ball State	W	69-50	2953
12/07/13	SAINT LOUIS	L	65-67	3564
12/14/13	LOYOLA MARYMOUNT	W	80-73	2548
12/21/13	vs Southeastern	W	89-46	364
12/22/13	at UCF	L	62-90	4345
12/29/13	at ETSU	L	62-73	2462
* 01/02/14	UIC	W	87-72	2775

^{* -} Conference game

2013-14 Valparaiso Men's Basketball Valparaiso Team Game-by-Game (as of Jan 03, 2014) All games

TEAM STATISTICS

				Total		3-Point	ers	Free thre	ows		Rebou	nds								
Opponent	Date	Score		fg-fga	pct	3fg-fga	pct	ft-fta	pct	off	def	tot	avg	pf	а	t/o	blk	stl	pts	avg
MURRAY STATE	11/08/13	77-74	W	24-55	.436	3-13	.231	26-38	.684	14	30	44	44.0	24	9	16	3	6	77	77.0
NORTH PARK	11/10/13	113-50	W	40-57	.702	12-18	.667	21-27	.778	6	33	39	41.5	14	23	10	10	12	113	95.0
at Illinois	11/13/13	52-64	L	17-52	.327	7-18	.389	11-20	.550	9	27	36	39.7	20	7	12	5	4	52	80.7
at Ohio	11/17/13	72-76	L	20-54	.370	6-21	.286	26-32	.813	16	27	43	40.5	24	8	19	4	5	72	78.5
at Evansville	11/20/13	92-100	L	35-57	.614	12-25	.480	10-15	.667	8	16	24	37.2	28	17	15	7	4	92	81.2
JAMES MADISON	11/23/13	81-49	W	29-50	.580	9-20	.450	14-16	.875	12	20	32	36.3	17	16	15	0	12	81	81.2
UCF	11/26/13	85-70	W	26-48	.542	6-20	.300	27-33	.818	10	24	34	36.0	21	17	9	6	5	85	81.7
MERCER	11/29/13	108-117	Lot	35-74	.473	9-29	.310	29-32	.906	11	31	42	36.8	29	19	20	0	6	108	85.0
CINCINNATI CHRISTIAN	11/30/13	94-58	W	31-48	.646	8-16	.500	24-33	.727	8	38	46	37.8	13	25	15	4	4	94	86.0
at Ball State	12/4/13	69-50	W	27-56	.482	5-16	.313	10-17	.588	13	31	44	38.4	21	13	16	5	6	69	84.3
SAINT LOUIS	12/07/13	65-67	L	22-58	.379	4-14	.286	17-25	.680	20	33	53	39.7	19	9	17	8	4	65	82.5
LOYOLA MARYMOUNT	12/14/13	80-73	W	21-55	.382	6-17	.353	32-41	.780	20	19	39	39.7	20	13	13	5	7	80	82.3
vs Southeastern	12/21/13	89-46	W	33-60	.550	15-24	.625	8-10	.800	7	37	44	40.0	21	23	16	8	12	89	82.8
at UCF	12/22/13	62-90	L	20-51	.392	9-28	.321	13-17	.765	6	23	29	39.2	24	10	17	2	2	62	81.4
at ETSU	12/29/13	62-73	L	23-56	.411	4-19	.211	12-16	.750	16	29	45	39.6	23	10	24	6	5	62	80.1
UIC	01/02/14	87-72	W	27-47	.574	10-18	.556	23-41	.561	8	24	32	39.1	18	14	11	5	6	87	80.5
Valparaiso		1288		430-878	.490	125-316	.396	303-413	.734	184	442	626	39.1	336	233	245	78	100	1288	80.5
Opponents		1129		376-945	.398	99-286	.346	278-407	.683	191	322	513	32.1	324	206	181	67	127	1129	70.6

Games played: 16 Points/game: 80.5 FG Pct: 49.0 3FG Pct: 39.6 FT Pct: 73.4 Rebounds/game: 39.1 Assists/game: 14.6 Turnovers/game: 15.3 Assist/turnover ratio: 1.0 Steals/game: 6.3 Blocks/game: 4.9

2013-14 Valparaiso Men's Basketball Valparaiso Points-Rebounds-Assists (as of Jan 03, 2014) All games

				00	02	04	05	10	11	14
Opponent	Date	Score		CARTER,KEI	COLEMAN,JO	DORITY,LAV	CAPOBIANCO	GUEYE,MOUS	YEO,CLAY	FERNANDEZ,
MURRAY STATE	11/08/13	77-74	W	DNP	16-8-1	9-2-1	9-4-1	4-6-0	5-3-3	14-7-0
NORTH PARK	11/10/13	113-50	W	DNP	14-4-3	21-1-1	12-4-2	9-4-0	15-2-5	2-8-1
at Illinois	11/13/13	52-64	L	DNP	15-8-2	12-2-2	6-3-1	0-2-0	3-4-0	2-5-0
at Ohio	11/17/13	72-76	L	DNP	11-7-1	20-2-3	5-4-1	7-5-1	7-2-0	4-5-0
at Evansville	11/20/13	92-100	L	DNP	12-3-1	17-3-3	9-1-1	6-4-0	6-0-1	0-1-0
JAMES MADISON	11/23/13	81-49	W	DNP	16-3-4	15-3-5	6-3-1	4-11-1	3-0-2	2-2-0
UCF	11/26/13	85-70	W	DNP	15-3-3	12-3-3	14-9-2	8-3-1	0-0-0	2-4-1
MERCER	11/29/13	108-117	L	DNP	0-1-0	31-5-6	23-10-2	6-6-0	3-2-1	2-0-0
CINCINNATI CHRISTIAN	11/30/13	94-58	W	DNP	DNP	2-4-3	8-1-4	10-4-0	11-2-5	11-12-0
at Ball State	12/4/13	69-50	W	DNP	9-7-1	16-4-1	0-3-1	4-3-2	9-6-1	2-4-0
SAINT LOUIS	12/07/13	65-67	L	DNP	8-3-2	21-4-1	14-8-0	6-13-2	0-0-0	0-5-0
LOYOLA MARYMOUNT	12/14/13	80-73	W	DNP	12-4-2	10-2-3	7-5-1	6-8-0	2-0-3	4-3-0
vs Southeastern	12/21/13	89-46	W	8-3-5	5-2-2	18-2-3	6-5-3	4-4-1	7-2-2	7-7-0
at UCF	12/22/13	62-90	L	6-3-4	9-2-1	14-2-2	7-5-1	0-0-0	0-1-1	5-1-0
at ETSU	12/29/13	62-73	L	5-2-0	5-3-0	14-3-2	2-0-0	0-2-0	DNP	10-14-0
UIC	01/02/14	87-72	W	19-2-0	13-6-3	14-3-6	7-5-0	2-3-0	DNP	4-3-0

				15	22	23	25	32
Opponent	Date	Score		WILLIAMS,L	DAVIDSON,N	ADEKOYA,JU	PETERS,ALE	CHADWICK,D
MURRAY STATE	11/08/13	77-74	W	8-1-1	DNP	0-0-0	12-8-1	0-0-1
NORTH PARK	11/10/13	113-50	W	6-3-4	5-3-2	11-2-1	9-4-3	9-2-1
at Illinois	11/13/13	52-64	L	5-4-1	0-0-0	2-0-0	7-3-1	0-0-0
at Ohio	11/17/13	72-76	L	2-1-1	DNP	0-0-0	16-13-1	0-0-0
at Evansville	11/20/13	92-100	L	8-2-4	DNP	4-3-6	30-3-1	DNP
JAMES MADISON	11/23/13	81-49	W	12-1-2	0-0-0	8-4-0	15-2-1	DNP
UCF	11/26/13	85-70	W	10-1-4	DNP	8-3-0	16-3-3	DNP
MERCER	11/29/13	108-117	L	15-4-3	DNP	6-3-2	22-9-5	DNP
CINCINNATI CHRISTIAN	11/30/13	94-58	W	11-8-4	7-2-5	7-8-1	13-0-1	14-2-2
at Ball State	12/4/13	69-50	W	9-4-2	3-0-0	12-8-1	5-3-4	0-0-0
SAINT LOUIS	12/07/13	65-67	L	1-5-2	DNP	7-3-0	8-6-2	DNP
LOYOLA MARYMOUNT	12/14/13	80-73	W	2-2-1	0-0-0	7-0-1	30-8-2	0-0-0
vs Southeastern	12/21/13	89-46	W	5-1-1	0-2-2	6-2-2	16-4-2	7-5-0
at UCF	12/22/13	62-90	L	1-1-1	3-0-0	11-3-0	3-5-0	3-1-0
at ETSU	12/29/13	62-73	L	7-2-5	DNP	4-6-0	13-9-2	2-3-1
UIC	01/02/14	87-72	W	11-1-3	0-0-0	8-4-2	9-4-0	DNP

2013-14 Valparaiso Men's Basketball Valparaiso Game-by-Game Highs (as of Jan 03, 2014) All games

Opponent	Date	Score	Points	Rebounds	Assists	Steals	Blocked shots
MURRAY STATE	11/08/13	77-74	16-COLEMAN, Jordan	8-PETERS, Alec COLEMAN, Jordan	3-YEO, Clay	1-PETERS, Alec CAPOBIANCO, Bob DORITY, LaVonte YEO, Clay WILLIAMS, Lexus COLEMAN, Jordan	2-GUEYE, Moussa
NORTH PARK	11/10/13	113-50	21-DORITY, LaVonte	8-FERNANDEZ, Vas	5-YEO, Clay	4-WILLIAMS, Lexus	4-FERNANDEZ, Vas
at Illinois	11/13/13	52-64	15-COLEMAN, Jordan	8-COLEMAN, Jordan	2-DORITY, LaVonte COLEMAN, Jordan	2-GUEYE, Moussa	3-GUEYE, Moussa
at Ohio	11/17/13	72-76	20-DORITY, LaVonte	13-PETERS, Alec	3-DORITY, LaVonte	3-PETERS, Alec	2-GUEYE, Moussa
at Evansville	11/20/13	92-100	30-PETERS, Alec	4-GUEYE, Moussa	6-ADEKOYA, Jubril	1-DORITY, LaVonte ADEKOYA, Jubril PETERS, Alec WILLIAMS, Lexus	4-GUEYE, Moussa
JAMES MADISON	11/23/13	81-49	16-COLEMAN, Jordan	11-GUEYE, Moussa	5-DORITY, LaVonte	4-WILLIAMS, Lexus	None
UCF	11/26/13	85-70	16-PETERS, Alec	9-CAPOBIANCO, Bo	4-WILLIAMS, Lexus	3-CAPOBIANCO, Bo	3-CAPOBIANCO, Bo
MERCER	11/29/13	108-117	31-DORITY, LaVonte	10-CAPOBIANCO, Bo	6-DORITY, LaVonte	2-WILLIAMS, Lexus	None
CINCINNATI CHRISTIAN	11/30/13	94-58	14-CHADWICK, David	12-FERNANDEZ, Vas	5-DAVIDSON, Nick YEO, Clay	3-WILLIAMS, Lexus	2-GUEYE, Moussa
at Ball State	12/4/13	69-50	16-DORITY, LaVonte	8-ADEKOYA, Jubril	4-PETERS, Alec	2-WILLIAMS, Lexus	3-GUEYE, Moussa
SAINT LOUIS	12/07/13	65-67	21-DORITY, LaVonte	13-GUEYE, Moussa	2-WILLIAMS, Lexus PETERS, Alec GUEYE, Moussa COLEMAN, Jordan	2-DORITY, LaVonte	4-GUEYE, Moussa
LOYOLA MARYMOUNT	12/14/13	80-73	30-PETERS, Alec	8-PETERS, Alec GUEYE, Moussa	3-DORITY, LaVonte YEO, Clay	2-ADEKOYA, Jubril	2-GUEYE, Moussa
vs Southeastern	12/21/13	89-46	18-DORITY, LaVonte	7-FERNANDEZ, Vas	5-CARTER, Keith	2-YEO, Clay DAVIDSON, Nick PETERS, Alec GUEYE, Moussa CARTER, Keith	3-GUEYE, Moussa FERNANDEZ, Vashi
at UCF	12/22/13	62-90	14-DORITY, LaVonte	5-PETERS, Alec CAPOBIANCO, Bob	4-CARTER, Keith	1-DORITY, LaVonte CARTER, Keith	1-COLEMAN, Jordan GUEYE, Moussa
at ETSU	12/29/13	62-73	14-DORITY, LaVonte		5-WILLIAMS, Lexus	2-PETERS, Alec COLEMAN, Jordan	3-FERNANDEZ, Vas
UIC	01/02/14	87-72	19-CARTER, Keith	6-COLEMAN, Jordan	6-DORITY, LaVonte	2-CARTER, Keith	2-FERNANDEZ, Vas

Individual Career History

							ADEKOYA	, Jubi	ʻil											
			Total	-	3-Point		F-Throw	s		Rebo	unds								Scori	ng
Season	gp-gs	min/avg	fg-fga	pct	fg-fga	pct	ft-fta	pct	off	def	tot	avg	pf	fo	ast	to	blk	stl	pts	avg
2013-14	16-9	272/17.0	38-60	.633	3-11	.273	22-38	.579	9	40	49	3.1	27	0	16	16	1	4	101	6.3
TOTAL	16-9	272/17.0	38-60	.633	3-11	.273	22-38	.579	9	40	49	3.1	27	0	16	16	1	4	101	6.3

						CAPOBIANCO, Bobby														
		1	Total		3-Point F-Throws				Rebo	ounds								Scori	ng	
Season	gp-gs	min/avg	fg-fga	pct	fg-fga	pct	ft-fta	pct	off	def	tot	avg	pf	fo	ast	to	blk	stl	pts	avg
2009-10*	31-5	370/11.9	27-68	.397	5-16	.313	11-24	.458	41	40	81	2.6	70	2	11	20	10	12	70	2.3
2010-11*	26-0	165/6.3	9-19	.474	0-3	.000	8-16	.500	14	17	31	1.2	44	0	6	9	3	3	26	1.0
2012-13	30-1	487/16.2	70-127	.551	6-17	.353	32-51	.627	49	85	134	4.5	66	2	20	31	12	14	178	5.9
2013-14	16-5	315/19.7	46-82	.561	14-26	.538	29-41	.707	16	54	70	4.4	42	3	21	30	9	8	135	8.4
TOTAL	46-6	802/17.4	116-209	.555	20-43	.465	61-92	.663	65	139	204	4.4	108	5	41	61	21	22	313	6.8
All*	103-11	1337/13.0	152-296	.514	25-62	.403	80-132	.606	120	196	316	3.1	222	7	58	90	34	37	409	4.0

^{*} Statistics from prior team/school

							CARTER													
			Total		3-Poin	t	F-Throw	s		Rebo	unds	- 1							Scori	ng
Season	gp-gs	min/avg	fg-fga	pct	fg-fga	pct	ft-fta	pct	off	def	tot	avg	pf	fo	ast	to	blk	stl	pts	avg
2012-13*	3-0	39/13.0	3-4	.750	2-2	1.000	1-3	.333	0	3	3	1.0	3	0	3	1	0	1	9	3.0
2013-14	4-3	84/21.0	14-25	.560	6-12	.500	4-9	.444	1	9	10	2.5	10	0	9	7	0	5	38	9.5
TOTAL	4-3	84/21.0	14-25	.560	6-12	.500	4-9	.444	1	9	10	2.5	10	0	9	7	0	5	38	9.5
All*	7-3	123/17.6	17-29	.586	8-14	.571	5-12	.417	1	12	13	1.9	13	0	12	8	0	6	47	6.7

^{*} Statistics from prior team/school

						CHADWICK, David														
		- 1	Total		3-Point		F-Throv	vs		Rebo	unds								Scori	ng
Season	gp-gs	min/avg	fg-fga	pct	fg-fga	pct	ft-fta	pct	off	def	tot	avg	pf	fo	ast	to	blk	stl	pts	avg
2010-11*	22-0	138/6.3	16-27	.593	1-8	.125	2-4	.500	6	15	21	1.0	11	0	4	4	3	1	35	1.6
2011-12*	30-0	209/7.0	19-42	.452	3-10	.300	4-4	1.000	5	22	27	0.9	18	0	3	11	7	6	45	1.5
2013-14	10-0	73/7.3	15-26	.577	4-7	.571	1-4	.250	5	8	13	1.3	1	0	5	1	2	2	35	3.5
TOTAL	10-0	73/7.3	15-26	.577	4-7	.571	1-4	.250	5	8	13	1.3	1	0	5	1	2	2	35	3.5
All*	62-0	420/6.8	50-95	.526	8-25	.320	7-12	.583	16	45	61	1.0	30	0	12	16	12	9	115	1.9

^{*} Statistics from prior team/school

						COLEMAN, Jordan														
			Total		3-Point	3-Point F-Throws				Rebo	unds								Scori	ing
Season	gp-gs	min/avg	fg-fga	pct	fg-fga	pct	ft-fta	pct	off	def	tot	avg	pf	fo	ast	to	blk	stl	pts	avg
2010-11*	2-0	8/4.0	0-1	.000	0-0	.000	0-0	.000	0	3	3	1.5	0	0	1	0	1	0	0	0.0
2012-13	29-0	432/14.9	46-109	.422	11-37	.297	25-43	.581	25	48	73	2.5	45	1	11	25	9	18	128	4.4
2013-14	15-7	376/25.1	46-111	.414	7-35	.200	61-76	.803	22	42	64	4.3	36	1	26	21	11	10	160	10.7
TOTAL	44-7	808/18.4	92-220	.418	18-72	.250	86-119	.723	47	90	137	3.1	81	2	37	46	20	28	288	6.5
All*	46-7	816/17.7	92-221	.416	18-72	.250	86-119	.723	47	93	140	3.0	81	2	38	46	21	28	288	6.3

^{*} Statistics from prior team/school

						DAVIDSON, Nick														
			Total		3-Point	3-Point F-Throws				Rebo	unds								Scori	ng
Season	gp-gs	min/avg	fg-fga	pct	fg-fga	pct	ft-fta	pct	off	def	tot	avg	pf	fo	ast	to	blk	stl	pts	avg
2013-14	9-0	57/6.3	5-12	.417	2-5	.400	6-6	1.000	1	6	7	0.8	1	0	9	3	0	3	18	2.0
TOTAL	9-0	57/6.3	5-12	.417	2-5	.400	6-6	1.000	1	6	7	0.8	1	0	9	3	0	3	18	2.0

Individual Career History

						DORITY, Lavonte														
		1	Total		3-Point	3-Point F-Throws fg-fga pct ff-fta pct off				Rebo	unds								Scori	ng
Season	gp-gs	min/avg	fg-fga	pct	fg-fga	pct	ft-fta	pct	off	def	tot	avg	pf	fo	ast	to	blk	stl	pts	avg
2010-11*	26-0	149/5.7	6-19	.316	2-7	.286	4-4	1.000	2	6	8	0.3	14	0	11	14	0	2	18	0.7
2011-12*	9-7	136/15.1	8-25	.320	5-11	.455	6-6	1.000	4	6	10	1.1	10	0	16	7	0	2	27	3.0
2012-13	25-4	533/21.3	65-175	.371	23-74	.311	62-75	.827	9	21	30	1.2	45	0	47	52	2	18	215	8.6
2013-14	16-16	469/29.3	76-168	.452	31-77	.403	63-74	.851	9	36	45	2.8	27	0	45	37	1	11	246	15.4
TOTAL	41-20	1002/24.4	141-343	.411	54-151	.358	125-149	.839	18	57	75	1.8	72	0	92	89	3	29	461	11.2
All*	76-27	1287/16.9	155-387	.401	61-169	.361	135-159	.849	24	69	93	1.2	96	0	119	110	3	33	506	6.7

^{*} Statistics from prior team/school

					FERNANDEZ, Vashil															
			Total		3-Point		F-Throw	s		Rebo	unds	- 1							Scori	ng
Season	gp-gs	min/avg	fg-fga	pct	fg-fga	pct	ft-fta	pct	off	def	tot	avg	pf	fo	ast	to	blk	stl	pts	avg
2012-13	27-0	197/7.3	13-22	.591	0-0	.000	4-14	.286	10	28	38	1.4	29	0	4	18	14	2	30	1.1
2013-14	16-1	268/16.8	25-44	.568	0-0	.000	21-42	.500	27	54	81	5.1	41	2	2	16	19	3	71	4.4
TOTAL	43-1	465/10.8	38-66	.576	0-0	.000	25-56	.446	37	82	119	2.8	70	2	6	34	33	5	101	2.3
						GUEYE, Moussa														
		1	Total	1	3-Point	3-Point F-Throws			Reho	unde	1						- 1	Scori	na	

			Total		3-Point		F-Throw	ıs		Rebo	ounds								Scori	ng
Season	gp-gs	min/avg	fg-fga	pct	fg-fga	pct	ft-fta	pct	off	def	tot	avg	pf	fo	ast	to	blk	stl	pts	avg
2011-12*	12-3	96/8.0	5-13	.385	0-0	.000	8-12	.667	9	13	22	1.8	22	0	2	17	11	0	18	1.5
2012-13*	36-27	556/15.4	19-51	.373	0-0	.000	11-26	.423	48	93	141	3.9	98	3	3	44	52	9	49	1.4
2013-14	16-15	270/16.9	27-46	.587	0-0	.000	22-25	.880	37	41	78	4.9	57	4	8	35	31	11	76	4.8
TOTAL	16-15	270/16.9	27-46	.587	0-0	.000	22-25	.880	37	41	78	4.9	57	4	8	35	31	11	76	4.8
All*	64-45	922/14.4	51-110	.464	0-0	.000	41-63	.651	94	147	241	3.8	177	7	13	96	94	20	143	2.2

^{*} Statistics from prior team/school

					PETERS, Alec															
			Total		3-Point		F-Throw	s		Rebo	unds							- 1	Scor	ing
Season	gp-gs	min/avg	fg-fga	pct	fg-fga	pct	ft-fta	pct	off	def	tot	avg	pf	fo	ast	to	blk	stl	pts	avg
2013-14	16-16	468/29.3	74-155	.477	35-78	.449	41-54	.759	17	67	84	5.3	35	0	29	37	1	17	224	14.0
TOTAL	16-16	468/29.3	74-155	.477	35-78	.449	41-54	.759	17	67	84	5.3	35	0	29	37	1	17	224	14.0
•				•		•		•												
						V	VILLIAMS	, Lexu	S											

			Total		3-Point	:	F-Throw	s	Rebounds		- 1							Scori	ng	
Season	gp-gs	min/avg	fg-fga	pct	fg-fga	pct	ft-fta	pct	off	def	tot	avg	pf	fo	ast	to	blk	stl	pts	avg
2013-14	16-7	391/24.4	39-89	.438	13-39	.333	22-30	.733	6	35	41	2.6	36	1	39	25	2	20	113	7.1
TOTAL	16-7	391/24.4	39-89	.438	13-39	.333	22-30	.733	6	35	41	2.6	36	1	39	25	2	20	113	7.1

						YEO, Clay														
			Total		3-Point	1	F-Throw	s		Rebo	unds	1							Scori	ng
Season	gp-gs	min/avg	fg-fga	pct	fg-fga	pct	ft-fta	pct	off	def	tot	avg	pf	fo	ast	to	blk	stl	pts	avg
2013-14	14-1	232/16.6	25-60	.417	10-26	.385	11-14	.786	7	17	24	1.7	23	0	24	14	1	6	71	5.1
TOTAL	14-1	232/16.6	25-60	.417	10-26	.385	11-14	.786	7	17	24	1.7	23	0	24	14	1	6	71	5.1